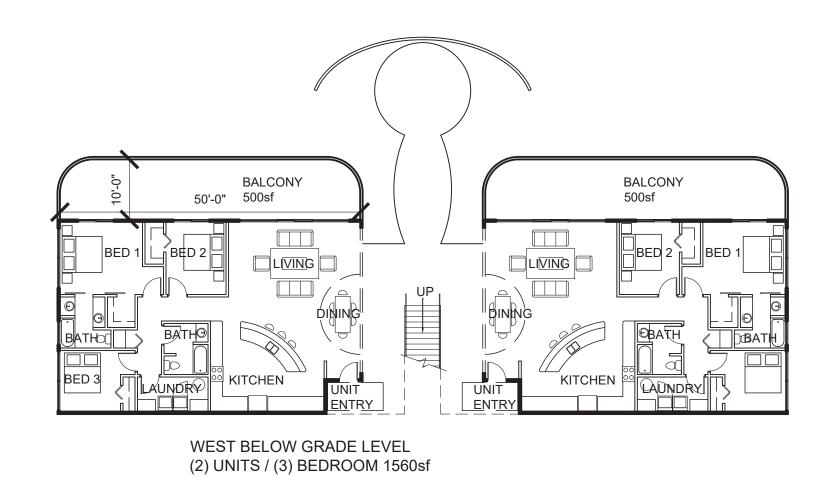


TYPICAL EAST AND WEST UPPER FLOOR PLANS

scale: 1/16" = 1'-0"

TYPICAL EAST AND WEST GRADE FLOOR PLANS

scale: 1/16" = 1'-0"



TYPICAL WEST BELOW GRADE FLOOR PLANS

scale: 1/16" = 1'-0"

UNITS

BELOW GRADE

(6) 3-BEDROOM

AT GRADE

(8) 2-BEDROOM

UPPER LEVEL

(8) 3-BEDROOM

(8) 2-BEDROOM

TOTALS

(14) 3-BEDROOM

(16) 2-BEDROOM

(30) **UNITS**

UNITED REALTY MTA LLC PO BOX 5177 MESA, AZ 85211

OWNER: THOMAS ADHOOT DEREK OLSON

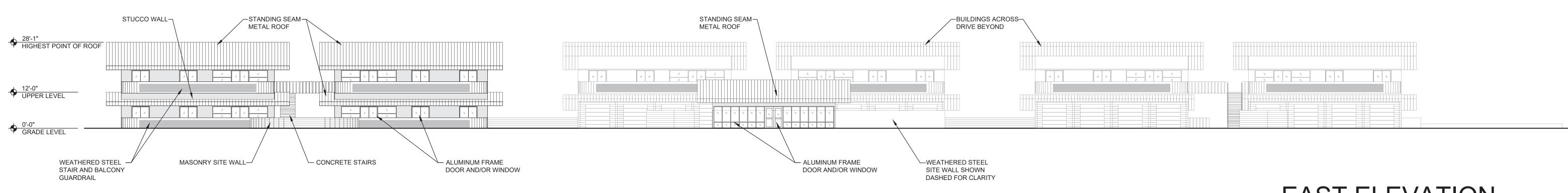
ARCHITECT: VICTORIA SNIVELY 602-370-5183

ana

MOTRUCTION

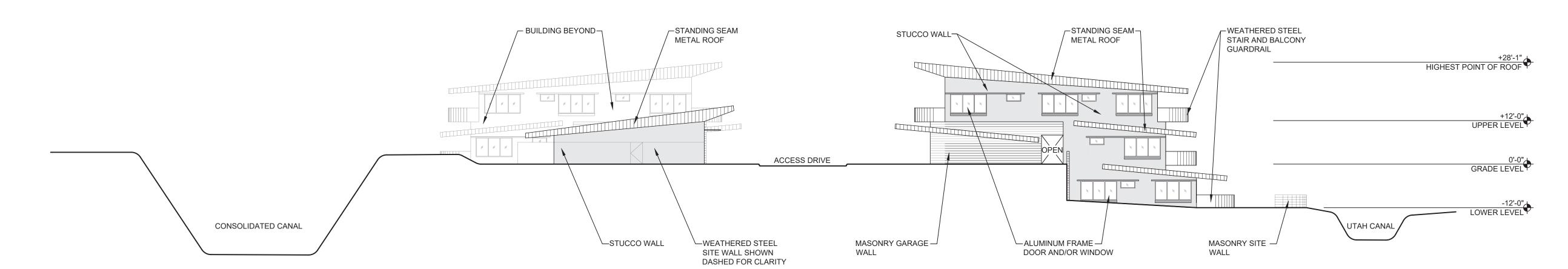
2/9/2020 **A2.0**

FLOOR PLANS



EAST ELEVATION

scale: 1/16" = 1'-0"

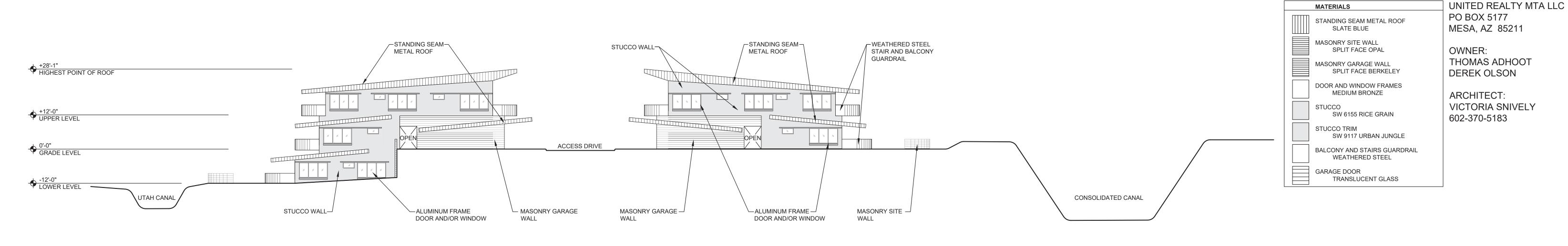


NORTH ELEVATION

scale: 1/16" = 1'-0"

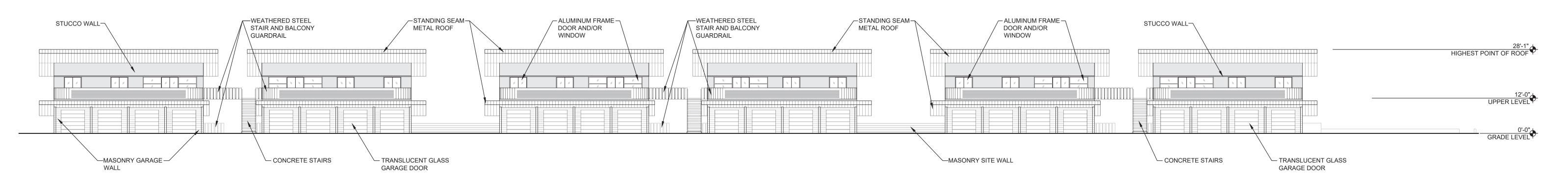
Westmount Estates
1920 South Consolidated Canal Mess
East McKellips Road and North Staple

2/9/2021 **A3.0**ELEVATIONS



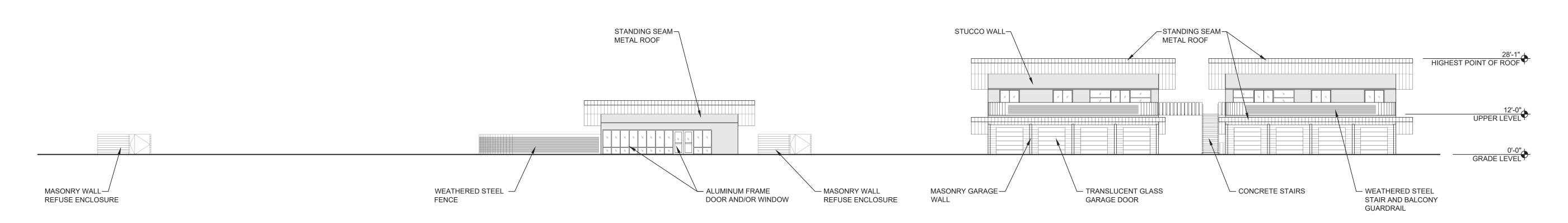
SOUTH ELEVATION

scale: 1/16" = 1'-0"

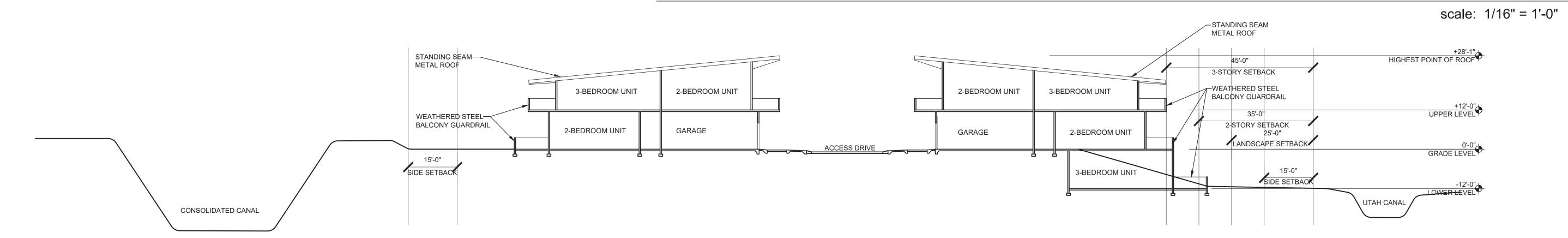


DRIVE WEST ELEVATION

scale: 1/16" = 1'-0"



DRIVE EAST ELEVATION

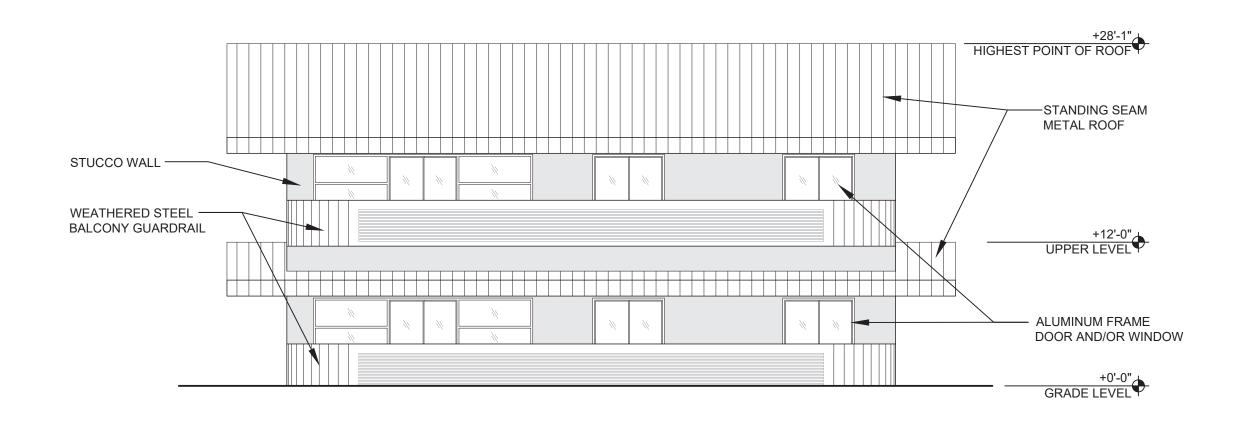


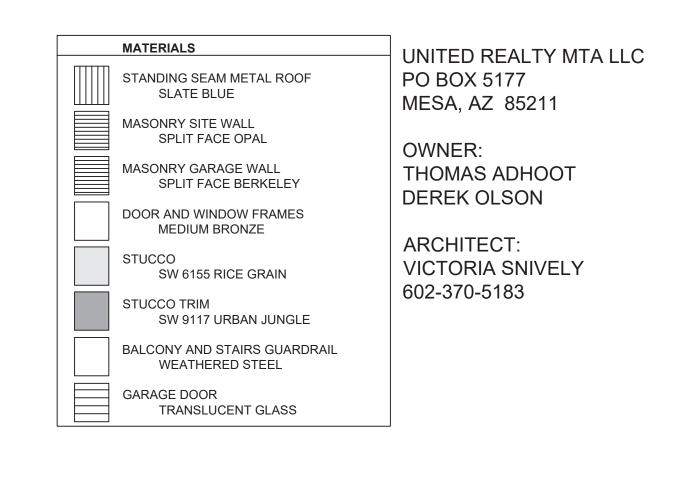
SITE SECTION DIAGRAM

scale: 1/16" = 1'-0"

NOT FOR TION CONSTRUCTION

2/9/2021 **A3.1**





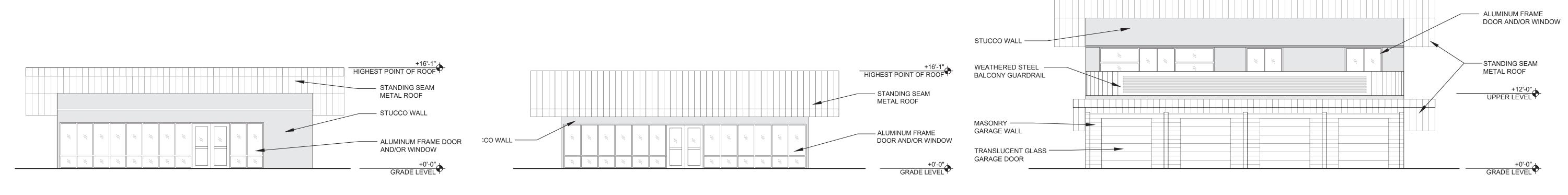
+28'-1"
HIGHEST POINT OF ROOF

TYP TWO LEVEL REAR BLDG ELEV

scale: 1/8" = 1'-0"



scale: 1/8" = 1'-0"



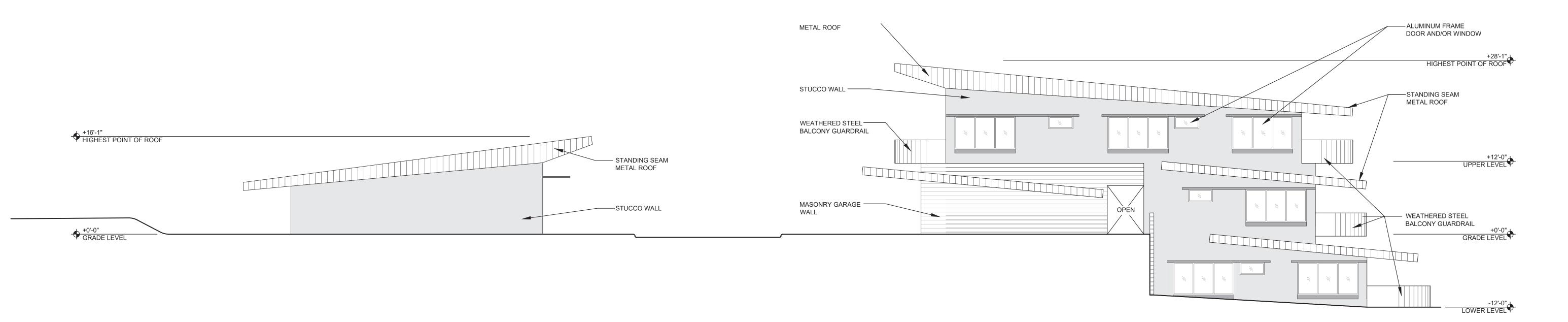
COMMON BLDG REAR ELEV

scale: 1/8" = 1'-0"

COMMON BLDG FRONT ELEV

TYP GARAGE BLDG ELEV

scale: 1/8" = 1'-0"



TYP SIDE BLDG ELEV

scale: 1/8" = 1'-0"

scale: 1/8" = 1'-0"

Westmount Estates
1920 South Consolidated Canal Mesa, A
East McKellips Road and North Stapley E

11/3/2020 **Δ 3**

STUCCO 108sf

GLAZING 293sf

STUCCO 407sf

STUCCO 407sf

STUCCO 251sf

GLAZING 238sf

ELEV MATERIAL CALCS

scale: 1/16" = 1'-0"

TWO PRIMARY EXTERIOR MATERIALS STUCCO 69% AND GLAZING 31%

taple O

UNITED REALTY MTA LLC

PO BOX 5177

OWNER:

MESA, AZ 85211

THOMAS ADHOOT

VICTORIA SNIVELY

DEREK OLSON

ARCHITECT:

602-370-5183

MATERIALS

STANDING SEAM METAL ROOF

SLATE BLUE

2/9/2021



WEST ELEVATION

scale: 1/16" = 1'-0"

EAST ELEVATION

scale: 1/16" = 1'-0"



NORTH ELEVATION

scale: 1/16" = 1'-0"

Stapley anal North and McKellips



SOUTH ELEVATION

scale: 1/16" = 1'-0"



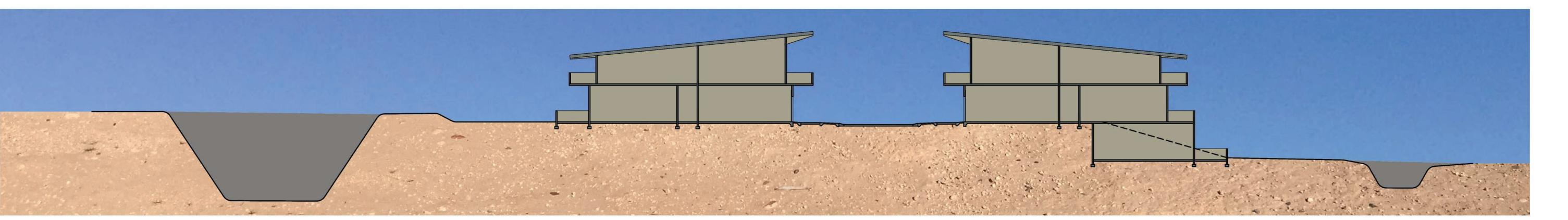
DRIVE WEST ELEVATION

scale: 1/16" = 1'-0"



DRIVE EAST ELEVATION

scale: 1/16" = 1'-0"



SITE SECTION DIAGRAM

scale: 1/16" = 1'-0"





scale: 1/8" = 1'-0"



COMMON BLDG REAR ELEV

COMMON BLDG FRONT ELEV

scale: 1/8" = 1'-0"



TYP GARAGE BLDG ELEV

scale: 1/8" = 1'-0"

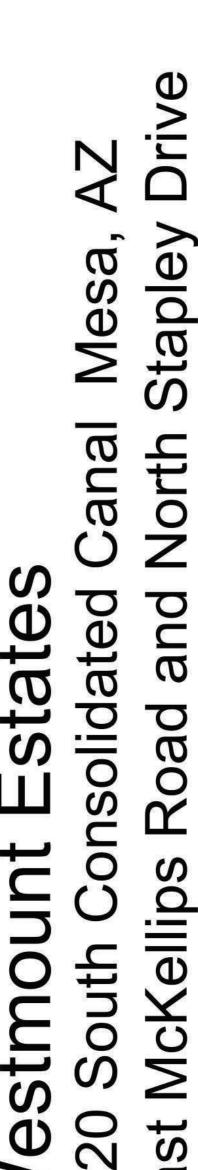
scale: 1/8" = 1'-0"

scale: 1/8" = 1'-0"

TYP SIDE BLDG ELEV

ELEVATIONS scale: 1/8" = 1'-0"

Stapley Canal



A4.3

ELEVATIONS

OWNER: THOMAS ADHOOT **DEREK OLSON**


PO BOX 5177 MESA, AZ 85211

UNITED REALTY MTA LLC

ARCHITECT: VICTORIA SNIVELY 602-370-5183






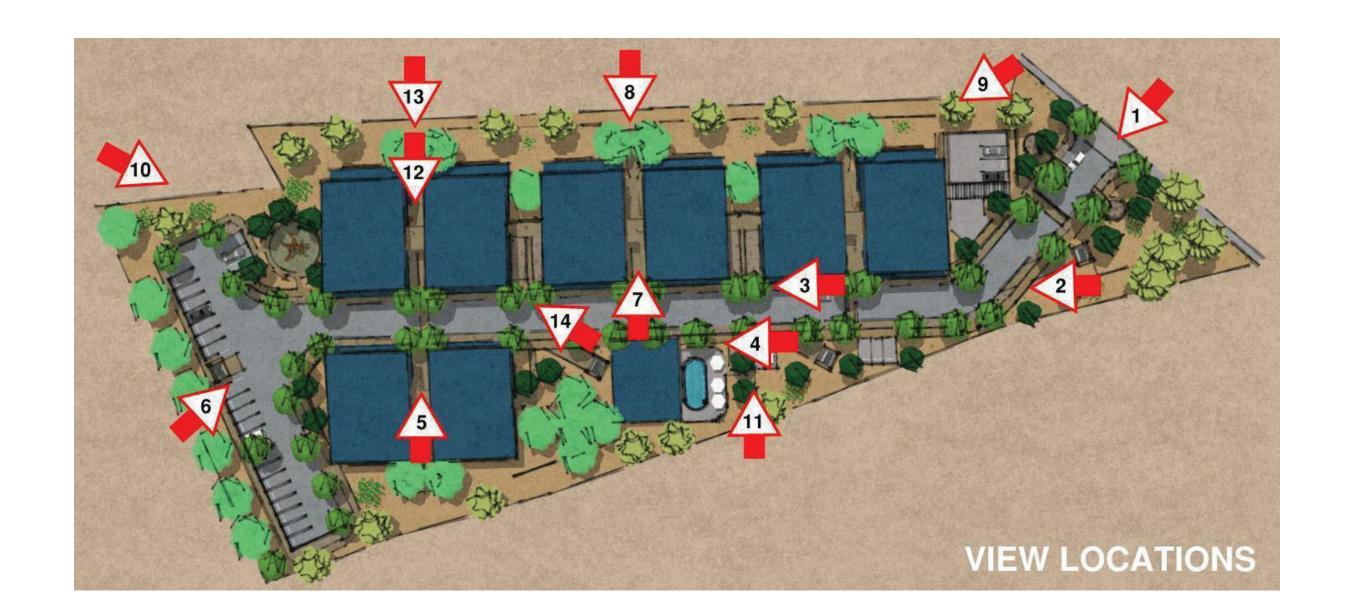


TYP STAIR SIDE BLDG ELEV

scale: 1/8" = 1'-0"



VIEW 3 WALKWAY



LOCATIONS OF VIEWS



VIEW 4 WALKWAY



VIEW 1 ENTRY



VIEW 5 STAIR BETWEEN BUILDINGS



VIEW 2 SIDE THREE STORY BUILDING WEST

UNITED REALTY MTA LLC PO BOX 5177 MESA, AZ 85211

OWNER: THOMAS ADHOOT DEREK OLSON

ARCHITECT: VICTORIA SNIVELY 602-370-5183

1/19/2021

A5.0

MODEL RENDERINGS



VIEW 9 NORTHWEST



VIEW 10 SOUTH ABOVE



VIEW 11 POOL PARKING



VIEW 6 SOUTH PARKING



VIEW 7 CROSSWALK



VIEW 8 UTAH CANAL

UNITED REALTY MTA LLC PO BOX 5177 MESA, AZ 85211

OWNER: THOMAS ADHOOT DEREK OLSON

ARCHITECT: VICTORIA SNIVELY 602-370-5183

Stapley

1/19/2021

MODEL RENDERINGS



NEIGHBORHOOD VIEW WEST OF PROPERTY TO EAST



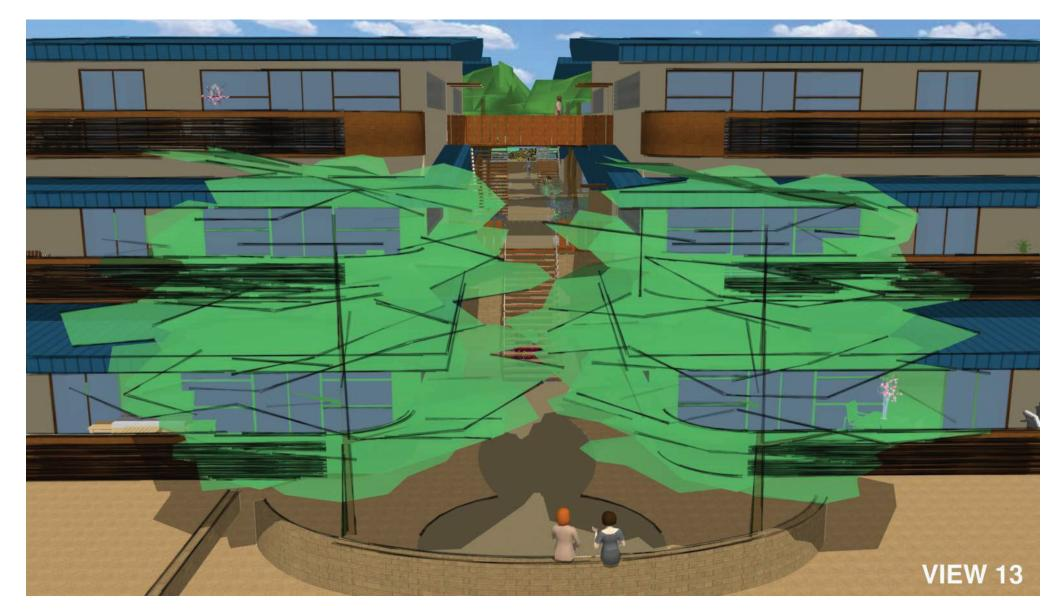
NEIGHBORHOOD VIEW EAST OF PROPERTY TO WEST



NEIGHBORHOOD VIEW NORTH OF PROPERTY TO SOUTH



VIEW 12 UPPER LEVEL STAIR



VIEW 13 WEST ELEVATION



VIEW 14 ABOVE

UNITED REALTY MTA LLC PO BOX 5177 MESA, AZ 85211

OWNER: THOMAS ADHOOT DEREK OLSON

ARCHITECT: VICTORIA SNIVELY 602-370-5183

1/19/2021 **A5.2**

MODEL RENDERINGS



WESTMOUNT ESTATES MATERIAL BOARD