RESOLUTION NO.

A RESOLUTION OF THE CITY COUNCIL OF THE CITY OF MESA, MARICOPA COUNTY, ARIZONA, CANVASSING, DECLARING, AND ADOPTING THE RESULTS OF THE SPECIAL BOND ELECTION CONSOLIDATED WITH THE STATEWIDE GENERAL ELECTION HELD NOVEMBER 3, 2020

WHEREAS, on the 3rd day of November 2020, the special bond election of the qualified electors of the City of Mesa, Arizona (the "City"), consolidated with the statewide General Election and conducted by the Maricopa County Elections Department, was held for the purposes set forth in Mesa City Council Resolution Numbers 11515 (General Election) and 11526 (Street and Highway Bond); and

WHEREAS, the election returns were presented to and canvassed by the City Council of the City on this 19th day of November 2020, and the Maricopa County Final Official [Election] Results of the General Election are attached hereto and incorporated herein;

WHEREAS, the reports of the election boards as canvassed show there were 234,175 ballots cast;

WHEREAS, the number of votes cast for the general obligation bond question that appeared on the ballot are as follows:

QUESTION 1 – STREET AND HIGHWAY BONDS

BOND APPROVAL, YES144,671BOND APPROVAL, NO65,905

WHEREAS, at the General Election, Question 1 – Street and Highway Bonds is declared to be approved by the voters; and

NOW THEREFORE BE IT RESOLVED BY THE CITY COUNCIL OF THE CITY OF MESA, MARICOPA COUNTY, ARIZONA, AS FOLLOWS:

<u>Section 1</u>. That QUESTION 1 is declared to be approved by the voters.

Section 2. That the indebtedness approved in Question 1 is ordered.

PASSED AND ADOPTED by the City Council of the City of Mesa, Maricopa County, Arizona, this 19th day of November 2020.

APPROVED:

JOHN GILES, MAYOR

ATTEST:

DEE ANN MICKELSEN, CITY CLERK

APPROVED AS TO FORM:

JAMES N. SMITH, CITY ATTORNEY

<u>EXHIBIT A</u>

(SEE ATTACHED)

EXHIBIT A

FINAL OFFICIAL RESULTS General Election Maricopa County November 3, 2020

Elector Group	Counting Group	Ballots	Voters	Registered Voters	Turnout
Total	EARLY VOTE	214,205	214,205		72.73%
	ELECTION DAY	19,423	19,423		6.60%
	PROVISIONAL	547	547		0.19%
	Total	234,175	234,175	294,509	79.51%

Registered Voters: 234,175 of 294,509 (79.51%) Ballots Cast: 234,175

Mesa-QUESTION 1 (Vote for 1)

		Total	
Times Cast	234,175 / 294,509	79.51%	
Undervotes		23,566	
Overvotes		33	
Candidate	Party	Total	
BOND APPROVAL, YES	NON	144,671	61.78%
BOND APPROVAL, NO	NON	65,905	28.14%
Total Votes		210,576	
		Total	

FINAL OFFICIAL RESULTS General Election Maricopa County November 3, 2020

Precinct	Registered Voters	Cards Cast	Voters Cast	% Turnout
County				
Election Wide				
0022 APACHE				
EARLY VOTE	0	0	0	N/A
ELECTION DAY	0	1	1	N/A
PROVISIONAL	0	0	0	N/A
Total	0	1	1	N/A
0024 APACHE WELLS				
EARLY VOTE	5,185	4,155	4,155	80.14%
ELECTION DAY	5,185	304	304	5.86%
PROVISIONAL	5,185	7	7	0.14%
Total	5,185	4,466	4,466	86.13%
0026 ARBOLEDA				
EARLY VOTE	4,187	3,290	3,290	78.58%
ELECTION DAY	4,187	254	254	6.07%
PROVISIONAL	4,187	12	12	0.29%
Total	4,187	3,556	3,556	84.93%
0035 AUGUSTA RANCH				
EARLY VOTE	3,908	2,889	2,889	73.93%
ELECTION DAY	3,908	257	257	6.58%
PROVISIONAL	3,908	6	6	0.15%
Total	3,908	3,152	3,152	80.66%
0038 AZTEC SPRINGS				
EARLY VOTE	4,689	3,387	3,387	72.23%
ELECTION DAY	4,689	257	257	5.48%
PROVISIONAL	4,689	25	25	0.53%
Total	4,689	3,669	3,669	78.25%

Precinct	Registered Voters	Cards Cast	Voters Cast	% Turnout
0053 BLOOM				
EARLY VOTE	1,262	925	925	73.30%
ELECTION DAY	1,262	96	96	7.61%
PROVISIONAL	1,262	2	2	0.16%
Total	1,262	1,023	1,023	81.06%
0063 BUCKLEY				
EARLY VOTE	3,034	1,880	1,880	61.96%
ELECTION DAY	3,034	192	192	6.33%
PROVISIONAL	3,034	6	6	0.20%
Total	3,034	2,078	2,078	68.49%
0074 CALYPSO				
EARLY VOTE	3,052	2,406	2,406	78.83%
ELECTION DAY	3,052	126	126	4.13%
PROVISIONAL	3,052	6	6	0.20%
Total	3,052	2,538	2,538	83.16%
0080 CANDLELIGHT				
EARLY VOTE	4,935	3,884	3,884	78.70%
ELECTION DAY	4,935	283	283	5.73%
PROVISIONAL	4,935	6	6	0.12%
Total	4,935	4,173	4,173	84.56%
0083 CANYON RIM				
EARLY VOTE	3,963	2,918	2,918	73.63%
ELECTION DAY	3,963	265	265	6.69%
PROVISIONAL	3,963	6	6	0.15%
Total	3,963	3,189	3,189	80.47%
0091 CARRIAGE LANE				
EARLY VOTE	3,356	2,508	2,508	74.73%
ELECTION DAY	3,356	230	230	6.85%
PROVISIONAL	3,356	1	1	0.03%
Total	3,356	2,739	2,739	81.62%
0098 CENTENNIAL				
EARLY VOTE	2,240	1,423	1,423	63.53%
ELECTION DAY	2,240	176	176	7.86%
PROVISIONAL	2,240	3	3	0.13%
Total	2,240	1,602	1,602	71.52%

Precinct	Registered Voters	Cards Cast	Voters Cast	% Turnout
0111 CITRUS GARDENS				
EARLY VOTE	3,932	2,752	2,752	69.99%
ELECTION DAY	3,932	234	234	5.95%
PROVISIONAL	3,932	15	15	0.38%
Total	3,932	3,001	3,001	76.32%
0112 CITRUS GROVES				
EARLY VOTE	4,782	3,614	3,614	75.58%
ELECTION DAY	4,782	239	239	5.00%
PROVISIONAL	4,782	14	14	0.29%
Total	4,782	3,867	3,867	80.87%
0118 CLOVER				
EARLY VOTE	1,470	858	858	58.37%
ELECTION DAY	1,470	107	107	7.28%
PROVISIONAL	1,470	4	4	0.27%
Total	1,470	969	969	65.92%
0147 COVINA				
EARLY VOTE	3,339	2,509	2,509	75.14%
ELECTION DAY	3,339	232	232	6.95%
PROVISIONAL	3,339	1	1	0.03%
Total	3,339	2,742	2,742	82.12%
0154 CRISMON				
EARLY VOTE	5,025	3,871	3,871	77.03%
ELECTION DAY	5,025	356	356	7.08%
PROVISIONAL	5,025	4	4	0.08%
Total	5,025	4,231	4,231	84.20%
0155 CROCUS				
EARLY VOTE	1,933	1,521	1,521	78.69%
ELECTION DAY	1,933	132	132	6.83%
PROVISIONAL	1,933	1	1	0.05%
Total	1,933	1,654	1,654	85.57%
0163 DALLAS				
EARLY VOTE	252	182	182	72.22%
ELECTION DAY	252	13	13	5.16%
PROVISIONAL	252	0	0	0.00%
Total	252	195	195	77.38%

Precinct	Registered Voters	Cards Cast	Voters Cast	% Turnout
0178 DESERT HAVEN				
EARLY VOTE	5,813	4,682	4,682	80.54%
ELECTION DAY	5,813	348	348	5.99%
PROVISIONAL	5,813	9	9	0.15%
Total	5,813	5,039	5,039	86.69%
0194 DOBSON RANCH				
EARLY VOTE	5,218	4,111	4,111	78.78%
ELECTION DAY	5,218	316	316	6.06%
PROVISIONAL	5,218	6	6	0.11%
Total	5,218	4,433	4,433	84.96%
0203 DUKE				
EARLY VOTE	3,045	2,172	2,172	71.33%
ELECTION DAY	3,045	165	165	5.42%
PROVISIONAL	3,045	8	8	0.26%
Total	3,045	2,345	2,345	77.01%
0210 EASTMARK				
EARLY VOTE	2,650	2,247	2,247	84.79%
ELECTION DAY	2,650	158	158	5.96%
PROVISIONAL	2,650	5	5	0.19%
Total	2,650	2,410	2,410	90.94%
0211 EASTRIDGE				
EARLY VOTE	3,403	2,441	2,441	71.73%
ELECTION DAY	3,403	271	271	7.96%
PROVISIONAL	3,403	6	6	0.18%
Total	3,403	2,718	2,718	79.87%
0217 ELLSWORTH PARK				
EARLY VOTE	2,549	1,464	1,464	57.43%
ELECTION DAY	2,549	166	166	6.51%
PROVISIONAL	2,549	4	4	0.16%
Total	2,549	1,634	1,634	64.10%
0222 ENID PARK				
EARLY VOTE	3,734	2,918	2,918	78.15%
ELECTION DAY	3,734	186	186	4.98%
PROVISIONAL	3,734	6	6	0.16%
Total	3,734	3,110	3,110	83.29%

Precinct	Registered Voters	Cards Cast	Voters Cast	% Turnout
0223 ENTZ				
EARLY VOTE	3,317	2,644	2,644	79.71%
ELECTION DAY	3,317	215	215	6.48%
PROVISIONAL	3,317	2	2	0.06%
Total	3,317	2,861	2,861	86.25%
0226 ESCONDIDO				
EARLY VOTE	5,030	3,537	3,537	70.32%
ELECTION DAY	5,030	368	368	7.32%
PROVISIONAL	5,030	17	17	0.34%
Total	5,030	3,922	3,922	77.97%
0227 ESQUIRE				
EARLY VOTE	5,027	3,034	3,034	60.35%
ELECTION DAY	5,027	433	433	8.61%
PROVISIONAL	5,027	18	18	0.36%
Total	5,027	3,485	3,485	69.33%
0231 FAIRWAY				
EARLY VOTE	2,734	1,882	1,882	68.84%
ELECTION DAY	2,734	211	211	7.72%
PROVISIONAL	2,734	6	6	0.22%
Total	2,734	2,099	2,099	76.77%
0232 FALCON HILL				
EARLY VOTE	6,191	4,786	4,786	77.31%
ELECTION DAY	6,191	378	378	6.11%
PROVISIONAL	6,191	8	8	0.13%
Total	6,191	5,172	5,172	83.54%
0233 FENIMORE				
EARLY VOTE	4,327	3,367	3,367	77.81%
ELECTION DAY	4,327	345	345	7.97%
PROVISIONAL	4,327	4	4	0.09%
Total	4,327	3,716	3,716	85.88%
0243 FREMONT				
EARLY VOTE	2,808	2,189	2,189	77.96%
ELECTION DAY	2,808	151	151	5.38%
PROVISIONAL	2,808	8	8	0.28%
Total	2,808	2,348	2,348	83.62%

Precinct	Registered Voters	Cards Cast	Voters Cast	% Turnout
0252 GENE AUTRY				
EARLY VOTE	3,083	2,432	2,432	78.88%
ELECTION DAY	3,083	200	200	6.49%
PROVISIONAL	3,083	9	9	0.29%
Total	3,083	2,641	2,641	85.66%
0262 GLENVIEW				
EARLY VOTE	3,843	3,049	3,049	79.34%
ELECTION DAY	3,843	200	200	5.20%
PROVISIONAL	3,843	3	3	0.08%
Total	3,843	3,252	3,252	84.62%
0265 GOLDEN HILLS				
EARLY VOTE	5,420	3,602	3,602	66.46%
ELECTION DAY	5,420	333	333	6.14%
PROVISIONAL	5,420	18	18	0.33%
Total	5,420	3,953	3,953	72.93%
0275 GREENFIELD PARK				
EARLY VOTE	6,022	4,483	4,483	74.44%
ELECTION DAY	6,022	402	402	6.68%
PROVISIONAL	6,022	7	7	0.12%
Total	6,022	4,892	4,892	81.24%
0279 GROVES				
EARLY VOTE	4,890	3,863	3,863	79.00%
ELECTION DAY	4,890	288	288	5.89%
PROVISIONAL	4,890	3	3	0.06%
Total	4,890	4,154	4,154	84.95%
0281 GUERRERO				
EARLY VOTE	3,866	2,123	2,123	54.91%
ELECTION DAY	3,866	268	268	6.93%
PROVISIONAL	3,866	10	10	0.26%
Total	3,866	2,401	2,401	62.11%
0287 HARMONY PARK				
EARLY VOTE	4,916	3,481	3,481	70.81%
ELECTION DAY	4,916	378	378	7.69%
PROVISIONAL	4,916	1	1	0.02%
Total	4,916	3,860	3,860	78.52%

Precinct	Registered Voters	Cards Cast	Voters Cast	% Turnout
0289 HARRIS				
EARLY VOTE	1,264	819	819	64.79%
ELECTION DAY	1,264	144	144	11.39%
PROVISIONAL	1,264	4	4	0.32%
Total	1,264	967	967	76.50%
0294 HAWES				
EARLY VOTE	133	92	92	69.17%
ELECTION DAY	133	9	9	6.77%
PROVISIONAL	133	1	1	0.75%
Total	133	102	102	76.69%
0296 HERITAGE				
EARLY VOTE	4,189	2,476	2,476	59.11%
ELECTION DAY	4,189	366	366	8.74%
PROVISIONAL	4,189	5	5	0.12%
Total	4,189	2,847	2,847	67.96%
0298 HERMOSA VISTA				
EARLY VOTE	3,627	3,079	3,079	84.89%
ELECTION DAY	3,627	159	159	4.38%
PROVISIONAL	3,627	0	0	0.00%
Total	3,627	3,238	3,238	89.27%
0307 HOHOKAM PARK				
EARLY VOTE	3,250	2,170	2,170	66.77%
ELECTION DAY	3,250	257	257	7.91%
PROVISIONAL	3,250	6	6	0.18%
Total	3,250	2,433	2,433	74.86%
0324 INDIAN SPRINGS				
EARLY VOTE	5,457	3,113	3,113	57.05%
ELECTION DAY	5,457	447	447	8.19%
PROVISIONAL	5,457	10	10	0.18%
Total	5,457	3,570	3,570	65.42%
0346 KLEINMAN				
EARLY VOTE	5,911	3,238	3,238	54.78%
ELECTION DAY	5,911	511	511	8.64%
PROVISIONAL	5,911	21	21	0.36%
Total	5,911	3,770	3,770	63.78%

Precinct	Registered Voters	Cards Cast	Voters Cast	% Turnout
0359 LAS SENDAS				
EARLY VOTE	5,382	4,506	4,506	83.72%
ELECTION DAY	5,382	240	240	4.46%
PROVISIONAL	5,382	6	6	0.11%
Total	5,382	4,752	4,752	88.29%
0365 LEHI				
EARLY VOTE	2,689	1,778	1,778	66.12%
ELECTION DAY	2,689	225	225	8.37%
PROVISIONAL	2,689	2	2	0.07%
Total	2,689	2,005	2,005	74.56%
0372 LOBO				
EARLY VOTE	3,448	2,672	2,672	77.49%
ELECTION DAY	3,448	233	233	6.76%
PROVISIONAL	3,448	5	5	0.15%
Total	3,448	2,910	2,910	84.40%
0379 LONGBOW				
EARLY VOTE	2,808	2,290	2,290	81.55%
ELECTION DAY	2,808	177	177	6.30%
PROVISIONAL	2,808	8	8	0.28%
Total	2,808	2,475	2,475	88.14%
0381 LONGMORE				
EARLY VOTE	1,806	1,110	1,110	61.46%
ELECTION DAY	1,806	159	159	8.80%
PROVISIONAL	1,806	6	6	0.33%
Total	1,806	1,275	1,275	70.60%
0383 LOS ALAMOS				
EARLY VOTE	3,311	2,449	2,449	73.97%
ELECTION DAY	3,311	213	213	6.43%
PROVISIONAL	3,311	5	5	0.15%
Total	3,311	2,667	2,667	80.55%
0409 MCAFEE PLACE				
EARLY VOTE	1,485	897	897	60.40%
ELECTION DAY	1,485	95	95	6.40%
PROVISIONAL	1,485	3	3	0.20%
Total	1,485	995	995	67.00%

Precinct	Registered Voters	Cards Cast	Voters Cast	% Turnout
0417 MESA GRAND				
EARLY VOTE	1,521	1,089	1,089	71.60%
ELECTION DAY	1,521	105	105	6.90%
PROVISIONAL	1,521	1	1	0.07%
Total	1,521	1,195	1,195	78.57%
0418 MESA LINDA				
EARLY VOTE	3,053	1,791	1,791	58.66%
ELECTION DAY	3,053	225	225	7.37%
PROVISIONAL	3,053	8	8	0.26%
Total	3,053	2,024	2,024	66.30%
0419 MESA VISTA				
EARLY VOTE	3,691	2,771	2,771	75.07%
ELECTION DAY	3,691	253	253	6.85%
PROVISIONAL	3,691	7	7	0.19%
Total	3,691	3,031	3,031	82.12%
0450 OAK PARK				
EARLY VOTE	1,418	732	732	51.62%
ELECTION DAY	1,418	137	137	9.66%
PROVISIONAL	1,418	7	7	0.49%
Total	1,418	876	876	61.78%
0455 OASIS				
EARLY VOTE	5,952	4,846	4,846	81.42%
ELECTION DAY	5,952	263	263	4.42%
PROVISIONAL	5,952	7	7	0.12%
Total	5,952	5,116	5,116	85.95%
0457 OLD WEST				
EARLY VOTE	3,813	2,495	2,495	65.43%
ELECTION DAY	3,813	287	287	7.53%
PROVISIONAL	3,813	6	6	0.16%
Total	3,813	2,788	2,788	73.12%
0467 OVAL				
EARLY VOTE	4,070	3,685	3,685	90.54%
ELECTION DAY	4,070	179	179	4.40%
PROVISIONAL	4,070	3	3	0.07%
Total	4,070	3,867	3,867	95.01%

Precinct	Registered Voters	Cards Cast	Voters Cast	% Turnout
0468 PAINTED MOUNTAIN				
EARLY VOTE	2,703	2,098	2,098	77.62%
ELECTION DAY	2,703	194	194	7.18%
PROVISIONAL	2,703	7	7	0.26%
Total	2,703	2,299	2,299	85.05%
0471 PALM GARDENS				
EARLY VOTE	531	281	281	52.92%
ELECTION DAY	531	44	44	8.29%
PROVISIONAL	531	2	2	0.38%
Total	531	327	327	61.58%
0488 PARKWOOD				
EARLY VOTE	4,716	3,748	3,748	79.47%
ELECTION DAY	4,716	292	292	6.19%
PROVISIONAL	4,716	9	9	0.19%
Total	4,716	4,049	4,049	85.86%
0496 PENNY LANE				
EARLY VOTE	1,479	845	845	57.13%
ELECTION DAY	1,479	124	124	8.38%
PROVISIONAL	1,479	4	4	0.27%
Total	1,479	973	973	65.79%
0503 PILGRIM				
EARLY VOTE	6,248	4,309	4,309	68.97%
ELECTION DAY	6,248	390	390	6.24%
PROVISIONAL	6,248	13	13	0.21%
Total	6,248	4,712	4,712	75.42%
0516 PORTER				
EARLY VOTE	3,085	2,050	2,050	66.45%
ELECTION DAY	3,085	201	201	6.52%
PROVISIONAL	3,085	4	4	0.13%
Total	3,085	2,255	2,255	73.10%
0517 PORTOBELLO				
EARLY VOTE	5,375	3,923	3,923	72.99%
ELECTION DAY	5,375	311	311	5.79%
PROVISIONAL	5,375	8	8	0.15%
Total	5,375	4,242	4,242	78.92%

Precinct	Registered Voters	Cards Cast	Voters Cast	% Turnout
0529 RED MOUNTAIN				
EARLY VOTE	4,013	3,215	3,215	80.11%
ELECTION DAY	4,013	244	244	6.08%
PROVISIONAL	4,013	5	5	0.12%
Total	4,013	3,464	3,464	86.32%
0532 REED PARK				
EARLY VOTE	1,792	1,054	1,054	58.82%
ELECTION DAY	1,792	169	169	9.43%
PROVISIONAL	1,792	3	3	0.17%
Total	1,792	1,226	1,226	68.42%
0543 RIVERVIEW				
EARLY VOTE	3,859	2,642	2,642	68.46%
ELECTION DAY	3,859	296	296	7.67%
PROVISIONAL	3,859	9	9	0.23%
Total	3,859	2,947	2,947	76.37%
0566 SAN MICHELLE				
EARLY VOTE	5,851	4,320	4,320	73.83%
ELECTION DAY	5,851	397	397	6.79%
PROVISIONAL	5,851	11	11	0.19%
Total	5,851	4,728	4,728	80.81%
0568 SAN MONTEGO				
EARLY VOTE	340	240	240	70.59%
ELECTION DAY	340	18	18	5.29%
PROVISIONAL	340	1	1	0.29%
Total	340	259	259	76.18%
0634 STRADA				
EARLY VOTE	95	67	67	70.53%
ELECTION DAY	95	1	1	1.05%
PROVISIONAL	95	1	1	1.05%
Total	95	69	69	72.63%
0642 SUN TRAILS				
EARLY VOTE	5,298	3,717	3,717	70.16%
ELECTION DAY	5,298	393	393	7.42%
PROVISIONAL	5,298	10	10	0.19%
Total	5,298	4,120	4,120	77.77%

Precinct	Registered Voters	Cards Cast	Voters Cast	% Turnout
0650 SUNLAND VILLAGE				
EARLY VOTE	6,263	4,949	4,949	79.02%
ELECTION DAY	6,263	306	306	4.89%
PROVISIONAL	6,263	12	12	0.19%
Total	6,263	5,267	5,267	84.10%
0668 TIERRA ESTE				
EARLY VOTE	2,351	1,762	1,762	74.95%
ELECTION DAY	2,351	134	134	5.70%
PROVISIONAL	2,351	3	3	0.13%
Total	2,351	1,899	1,899	80.77%
0672 TONTO				
EARLY VOTE	4,737	3,589	3,589	75.77%
ELECTION DAY	4,737	361	361	7.62%
PROVISIONAL	4,737	12	12	0.25%
Total	4,737	3,962	3,962	83.64%
0688 VALENCIA GROVES				
EARLY VOTE	3,485	2,525	2,525	72.45%
ELECTION DAY	3,485	272	272	7.80%
PROVISIONAL	3,485	5	5	0.14%
Total	3,485	2,802	2,802	80.40%
0708 WATER WORKS				
EARLY VOTE	3,637	2,709	2,709	74.48%
ELECTION DAY	3,637	271	271	7.45%
PROVISIONAL	3,637	2	2	0.05%
Total	3,637	2,982	2,982	81.99%
0721 WESTWOOD				
EARLY VOTE	3,193	2,074	2,074	64.95%
ELECTION DAY	3,193	203	203	6.36%
PROVISIONAL	3,193	6	6	0.19%
Total	3,193	2,283	2,283	71.50%
0729 WIER				
EARLY VOTE	1,462	1,143	1,143	78.18%
ELECTION DAY	1,462	53	53	3.63%
PROVISIONAL	1,462	6	6	0.41%
Total	1,462	1,202	1,202	82.22%

- · · ·

Precinct	Registered Voters	Cards Cast	Voters Cast	% Turnout
0735 WILLIAMS FIELD				
EARLY VOTE	3,149	2,415	2,415	76.69%
ELECTION DAY	3,149	237	237	7.53%
PROVISIONAL	3,149	9	9	0.29%
Total	3,149	2,661	2,661	84.50%
0743 WOODGLEN				
EARLY VOTE	4,139	2,953	2,953	71.35%
ELECTION DAY	4,139	294	294	7.10%
PROVISIONAL	4,139	7	7	0.17%
Total	4,139	3,254	3,254	78.62%
Election Wide - Total	294,509	234,175	234,175	79.51%
County - Total	294,509	234,175	234,175	79.51%
EARLY VOTE	294,509	214,205	214,205	72.73%
ELECTION DAY	294,509	19,423	19,423	6.60%
PROVISIONAL	294,509	547	547	0.19%

Mesa-QUESTION 1 (Vote for 1)

Precinct	Times Cast	Registered Voters	Undervotes	Overvotes
County				
Election Wide				
0022 APACHE				
EARLY VOTE	0	0	0	0
ELECTION DAY	1	0	0	0
PROVISIONAL	0	0	0	0
Total	1	0	0	0
0024 APACHE WELLS				
EARLY VOTE	4,155	5,185	397	2
ELECTION DAY	304	5,185	56	0
PROVISIONAL	7	5,185	2	0
Total	4,466	5,185	455	2
0026 ARBOLEDA				
EARLY VOTE	3,290	4,187	247	1
ELECTION DAY	254	4,187	34	0
PROVISIONAL	12	4,187	1	0
Total	3,556	4,187	282	1
0035 AUGUSTA RANCH				
EARLY VOTE	2,889	3,908	312	0
ELECTION DAY	257	3,908	45	0
PROVISIONAL	6	3,908	2	0
Total	3,152	3,908	359	0
0038 AZTEC SPRINGS				
EARLY VOTE	3,387	4,689	345	0
ELECTION DAY	257	4,689	44	0
PROVISIONAL	25	4,689	9	0
Total	3,669	4,689	398	0

Precinct	BOND APPROVAL, YES		BOND APPROVAL, NO	(NON)	Total Votes
County					
Election Wide					
0022 APACHE					
EARLY VOTE	0		0		0
ELECTION DAY	0	0.00%	1	100.00%	1
PROVISIONAL	0		0		0
Total	0	0.00%	1	100.00%	1
0024 APACHE WELLS					
EARLY VOTE	2,607	62.74%	1,149	27.65%	3,756
ELECTION DAY	160	52.63%	88	28.95%	248
PROVISIONAL	3	42.86%	2	28.57%	5
Total	2,770	62.02%	1,239	27.74%	4,009
0026 ARBOLEDA					
EARLY VOTE	1,870	56.84%	1,172	35.62%	3,042
ELECTION DAY	119	46.85%	101	39.76%	220
PROVISIONAL	9	75.00%	2	16.67%	11
Total	1,998	56.19%	1,275	35.85%	3,273
0035 AUGUSTA RANCH					
EARLY VOTE	1,882	65.14%	695	24.06%	2,577
ELECTION DAY	126	49.03%	86	33.46%	212
PROVISIONAL	2	33.33%	2	33.33%	4
Total	2,010	63.77%	783	24.84%	2,793
0038 AZTEC SPRINGS					
EARLY VOTE	2,148	63.42%	894	26.40%	3,042
ELECTION DAY	121	47.08%	92	35.80%	213
PROVISIONAL	12	48.00%	4	16.00%	16
Total	2,281	62.17%	990	26.98%	3,271

Precinct	Times Cast	Registered Voters	Undervotes	Overvotes
0053 BLOOM				
EARLY VOTE	925	1,262	108	0
ELECTION DAY	96	1,262	12	0
PROVISIONAL	2	1,262	0	0
Total	1,023	1,262	120	0
0063 BUCKLEY				
EARLY VOTE	1,880	3,034	217	0
ELECTION DAY	192	3,034	31	1
PROVISIONAL	6	3,034	1	0
Total	2,078	3,034	249	1
0074 CALYPSO				
EARLY VOTE	2,406	3,052	247	0
ELECTION DAY	126	3,052	14	0
PROVISIONAL	6	3,052	1	0
Total	2,538	3,052	262	0
0080 CANDLELIGHT				
EARLY VOTE	3,884	4,935	319	0
ELECTION DAY	283	4,935	39	0
PROVISIONAL	6	4,935	0	0
Total	4,173	4,935	358	0
0083 CANYON RIM				
EARLY VOTE	2,918	3,963	305	0
ELECTION DAY	265	3,963	49	0
PROVISIONAL	6	3,963	0	0
Total	3,189	3,963	354	0
0091 CARRIAGE LANE				
EARLY VOTE	2,508	3,356	267	0
ELECTION DAY	230	3,356	33	0
PROVISIONAL	1	3,356	1	0
Total	2,739	3,356	301	0

Precinct	BOND APPROVAL, YES	(NON)	BOND APPROVAL, NO	(NON)	Total Votes
0053 BLOOM					
EARLY VOTE	546	59.03%	271	29.30%	817
ELECTION DAY	60	62.50%	24	25.00%	84
PROVISIONAL	1	50.00%	1	50.00%	2
Total	607	59.34%	296	28.93%	903
0063 BUCKLEY					
EARLY VOTE	1,216	64.68%	447	23.78%	1,663
ELECTION DAY	111	57.81%	49	25.52%	160
PROVISIONAL	3	50.00%	2	33.33%	5
Total	1,330	64.00%	498	23.97%	1,828
0074 CALYPSO					
EARLY VOTE	1,483	61.64%	676	28.10%	2,159
ELECTION DAY	62	49.21%	50	39.68%	112
PROVISIONAL	3	50.00%	2	33.33%	5
Total	1,548	60.99%	728	28.68%	2,276
0080 CANDLELIGHT					
EARLY VOTE	2,228	57.36%	1,337	34.42%	3,565
ELECTION DAY	115	40.64%	129	45.58%	244
PROVISIONAL	4	66.67%	2	33.33%	6
Total	2,347	56.24%	1,468	35.18%	3,815
0083 CANYON RIM					
EARLY VOTE	1,805	61.86%	808	27.69%	2,613
ELECTION DAY	142	53.58%	74	27.92%	216
PROVISIONAL	6	100.00%	0	0.00%	6
Total	1,953	61.24%	882	27.66%	2,835
0091 CARRIAGE LANE					
EARLY VOTE	1,606	64.04%	635	25.32%	2,241
ELECTION DAY	127	55.22%	70	30.43%	197
PROVISIONAL	0	0.00%	0	0.00%	0
Total	1,733	63.27%	705	25.74%	2,438

	Times Cast	Registered Voters	Undervotes	Overvotes
Precinct	Tim	Reg	Und	Ove
0098 CENTENNIAL				
EARLY VOTE	1,423	2,240	158	0
ELECTION DAY	176	2,240	23	1
PROVISIONAL	3	2,240	0	0
Total	1,602	2,240	181	1
0111 CITRUS GARDENS				
EARLY VOTE	2,752	3,932	269	0
ELECTION DAY	234	3,932	31	0
PROVISIONAL	15	3,932	3	0
Total	3,001	3,932	303	0
0112 CITRUS GROVES				
EARLY VOTE	3,614	4,782	338	0
ELECTION DAY	239	4,782	31	0
PROVISIONAL	14	4,782	2	0
Total	3,867	4,782	371	0
0118 CLOVER				
EARLY VOTE	858	1,470	88	1
ELECTION DAY	107	1,470	20	0
PROVISIONAL	4	1,470	1	0
Total	969	1,470	109	1
0147 COVINA				
EARLY VOTE	2,509	3,339	224	1
ELECTION DAY	232	3,339	32	0
PROVISIONAL	1	3,339	0	0
Total	2,742	3,339	256	1
0154 CRISMON				
EARLY VOTE	3,871	5,025	374	0
ELECTION DAY	356	5,025	57	0
PROVISIONAL	4	5,025	0	0
Total	4,231	5,025	431	0

Precinct	BOND APPROVAL, YES (NON)		BOND APPROVAL, NO (NON)		Total Votes
0098 CENTENNIAL					
EARLY VOTE	877	61.63%	388	27.27%	1,265
ELECTION DAY	95	53.98%	57	32.39%	152
PROVISIONAL	2	66.67%	1	33.33%	3
Total	974	60.80%	446	27.84%	1,420
0111 CITRUS GARDENS					
EARLY VOTE	1,806	65.63%	677	24.60%	2,483
ELECTION DAY	130	55.56%	73	31.20%	203
PROVISIONAL	7	46.67%	5	33.33%	12
Total	1,943	64.75%	755	25.16%	2,698
0112 CITRUS GROVES					
EARLY VOTE	2,301	63.67%	975	26.98%	3,276
ELECTION DAY	122	51.05%	86	35.98%	208
PROVISIONAL	7	50.00%	5	35.71%	12
Total	2,430	62.84%	1,066	27.57%	3,496
0118 CLOVER					
EARLY VOTE	533	62.12%	236	27.51%	769
ELECTION DAY	55	51.40%	32	29.91%	87
PROVISIONAL	2	50.00%	1	25.00%	3
Total	590	60.89%	269	27.76%	859
0147 COVINA					
EARLY VOTE	1,411	56.24%	873	34.79%	2,284
ELECTION DAY	105	45.26%	95	40.95%	200
PROVISIONAL	1	100.00%	0	0.00%	1
Total	1,517	55.32%	968	35.30%	2,485
0154 CRISMON					
EARLY VOTE	2,485	64.20%	1,012	26.14%	3,497
ELECTION DAY	206	57.87%	93	26.12%	299
PROVISIONAL	3	75.00%	1	25.00%	4
Total	2,694	63.67%	1,106	26.14%	3,800

Precinct	Times Cast	Registered Voters	Undervotes	Overvotes
0155 CROCUS				
EARLY VOTE	1,521	1,933	136	0
ELECTION DAY	132	1,933	13	0
PROVISIONAL	1	1,933	0	0
Total	1,654	1,933	149	0
0163 DALLAS				
EARLY VOTE	182	252	22	0
ELECTION DAY	13	252	6	0
PROVISIONAL	0	252	0	0
Total	195	252	28	0
0178 DESERT HAVEN				
EARLY VOTE	4,682	5,813	430	0
ELECTION DAY	348	5,813	62	0
PROVISIONAL	9	5,813	1	0
Total	5,039	5,813	493	0
0194 DOBSON RANCH				
EARLY VOTE	4,111	5,218	355	0
ELECTION DAY	316	5,218	62	0
PROVISIONAL	6	5,218	1	0
Total	4,433	5,218	418	0
0203 DUKE				
EARLY VOTE	2,172	3,045	258	0
ELECTION DAY	165	3,045	28	0
PROVISIONAL	8	3,045	1	0
Total	2,345	3,045	287	0
0210 EASTMARK				
EARLY VOTE	2,247	2,650	222	1
ELECTION DAY	158	2,650	22	0
PROVISIONAL	5	2,650	1	0
Total	2,410	2,650	245	1

Precinct	BOND APPROVAL, YES	(NON)	BOND APPROVAL, NO	(NON)	Total Votes
0155 CROCUS					
EARLY VOTE	943	62.00%	442	29.06%	1,385
ELECTION DAY	69	52.27%	50	37.88%	119
PROVISIONAL	1	100.00%	0	0.00%	1
Total	1,013	61.25%	492	29.75%	1,505
0163 DALLAS					
EARLY VOTE	107	58.79%	53	29.12%	160
ELECTION DAY	3	23.08%	4	30.77%	7
PROVISIONAL	0		0		0
Total	110	56.41%	57	29.23%	167
0178 DESERT HAVEN					
EARLY VOTE	2,968	63.39%	1,284	27.42%	4,252
ELECTION DAY	180	51.72%	106	30.46%	286
PROVISIONAL	5	55.56%	3	33.33%	8
Total	3,153	62.57%	1,393	27.64%	4,546
0194 DOBSON RANCH					
EARLY VOTE	2,859	69.55%	897	21.82%	3,756
ELECTION DAY	167	52.85%	87	27.53%	254
PROVISIONAL	4	66.67%	1	16.67%	5
Total	3,030	68.35%	985	22.22%	4,015
0203 DUKE					
EARLY VOTE	1,469	67.63%	445	20.49%	1,914
ELECTION DAY	95	57.58%	42	25.45%	137
PROVISIONAL	4	50.00%	3	37.50%	7
Total	1,568	66.87%	490	20.90%	2,058
0210 EASTMARK					
EARLY VOTE	1,481	65.91%	543	24.17%	2,024
ELECTION DAY	82	51.90%	54	34.18%	136
PROVISIONAL	2	40.00%	2	40.00%	4
Total	1,565	64.94%	599	24.85%	2,164

Precinct	Times Cast	Registered Voters	Undervotes	Overvotes
0211 EASTRIDGE				
EARLY VOTE	2,441	3,403	228	1
ELECTION DAY	271	3,403	43	0
PROVISIONAL	6	3,403	1	0
Total	2,718	3,403	272	1
0217 ELLSWORTH PARK				
EARLY VOTE	1,464	2,549	142	1
ELECTION DAY	166	2,549	21	0
PROVISIONAL	4	2,549	1	0
Total	1,634	2,549	164	1
0222 ENID PARK				
EARLY VOTE	2,918	3,734	308	0
ELECTION DAY	186	3,734	25	0
PROVISIONAL	6	3,734	2	0
Total	3,110	3,734	335	0
0223 ENTZ				
EARLY VOTE	2,644	3,317	260	0
ELECTION DAY	215	3,317	36	0
PROVISIONAL	2	3,317	0	0
Total	2,861	3,317	296	0
0226 ESCONDIDO				
EARLY VOTE	3,537	5,030	371	0
ELECTION DAY	368	5,030	75	1
PROVISIONAL	17	5,030	5	0
Total	3,922	5,030	451	1
0227 ESQUIRE				
EARLY VOTE	3,034	5,027	304	0
ELECTION DAY	433	5,027	60	0
PROVISIONAL	18	5,027	6	0
Total	3,485	5,027	370	0

					11/1//2020 10.
Precinct	BOND APPROVAL, YES (NON)		BOND APPROVAL, NO (NON)		Total Votes
0211 EASTRIDGE					
EARLY VOTE	1,561	63.95%	651	26.67%	2,212
ELECTION DAY	146	53.87%	82	30.26%	228
PROVISIONAL	3	50.00%	2	33.33%	5
Total	1,710	62.91%	735	27.04%	2,445
0217 ELLSWORTH PARK					
EARLY VOTE	860	58.74%	461	31.49%	1,321
ELECTION DAY	98	59.04%	47	28.31%	145
PROVISIONAL	1	25.00%	2	50.00%	3
Total	959	58.69%	510	31.21%	1,469
0222 ENID PARK					
EARLY VOTE	1,714	58.74%	896	30.71%	2,610
ELECTION DAY	86	46.24%	75	40.32%	161
PROVISIONAL	3	50.00%	1	16.67%	4
Total	1,803	57.97%	972	31.25%	2,775
0223 ENTZ					
EARLY VOTE	1,496	56.58%	888	33.59%	2,384
ELECTION DAY	97	45.12%	82	38.14%	179
PROVISIONAL	0	0.00%	2	100.00%	2
Total	1,593	55.68%	972	33.97%	2,565
0226 ESCONDIDO					
EARLY VOTE	2,293	64.83%	873	24.68%	3,166
ELECTION DAY	193	52.45%	99	26.90%	292
PROVISIONAL	7	41.18%	5	29.41%	12
Total	2,493	63.56%	977	24.91%	3,470
0227 ESQUIRE					
EARLY VOTE	2,044	67.37%	686	22.61%	2,730
ELECTION DAY	283	65.36%	90	20.79%	373
PROVISIONAL	8	44.44%	4	22.22%	12
Total	2,335	67.00%	780	22.38%	3,115

Precinct	Times Cast	Registered Voters	Undervotes	Overvotes
0231 FAIRWAY				
EARLY VOTE	1,882	2,734	207	0
ELECTION DAY	211	2,734	31	0
PROVISIONAL	6	2,734	2	0
Total	2,099	2,734	240	0
0232 FALCON HILL				
EARLY VOTE	4,786	6,191	469	1
ELECTION DAY	378	6,191	55	0
PROVISIONAL	8	6,191	1	0
Total	5,172	6,191	525	1
0233 FENIMORE				
EARLY VOTE	3,367	4,327	313	1
ELECTION DAY	345	4,327	61	0
PROVISIONAL	4	4,327	1	0
Total	3,716	4,327	375	1
0243 FREMONT				
EARLY VOTE	2,189	2,808	205	0
ELECTION DAY	151	2,808	21	0
PROVISIONAL	8	2,808	0	0
Total	2,348	2,808	226	0
0252 GENE AUTRY				
EARLY VOTE	2,432	3,083	217	0
ELECTION DAY	200	3,083	29	0
PROVISIONAL	9	3,083	4	0
Total	2,641	3,083	250	0
0262 GLENVIEW				
EARLY VOTE	3,049	3,843	282	1
ELECTION DAY	200	3,843	23	0
PROVISIONAL	3	3,843	1	0
Total	3,252	3,843	306	1

Precinct	BOND APPROVAL, YES (NON)		BOND APPROVAL, NO	Total Votes	
0231 FAIRWAY					
EARLY VOTE	1,213	64.45%	462	24.55%	1,675
ELECTION DAY	111	52.61%	69	32.70%	180
PROVISIONAL	3	50.00%	1	16.67%	4
Total	1,327	63.22%	532	25.35%	1,859
0232 FALCON HILL					
EARLY VOTE	2,834	59.21%	1,482	30.97%	4,316
ELECTION DAY	176	46.56%	147	38.89%	323
PROVISIONAL	4	50.00%	3	37.50%	7
Total	3,014	58.28%	1,632	31.55%	4,646
0233 FENIMORE					
EARLY VOTE	1,977	58.72%	1,076	31.96%	3,053
ELECTION DAY	154	44.64%	130	37.68%	284
PROVISIONAL	3	75.00%	0	0.00%	3
Total	2,134	57.43%	1,206	32.45%	3,340
0243 FREMONT					
EARLY VOTE	1,263	57.70%	721	32.94%	1,984
ELECTION DAY	69	45.70%	61	40.40%	130
PROVISIONAL	4	50.00%	4	50.00%	8
Total	1,336	56.90%	786	33.48%	2,122
0252 GENE AUTRY					
EARLY VOTE	1,414	58.14%	801	32.94%	2,215
ELECTION DAY	86	43.00%	85	42.50%	171
PROVISIONAL	2	22.22%	3	33.33%	5
Total	1,502	56.87%	889	33.66%	2,391
0262 GLENVIEW					
EARLY VOTE	1,789	58.67%	977	32.04%	2,766
ELECTION DAY	98	49.00%	79	39.50%	177
PROVISIONAL	1	33.33%	1	33.33%	2
Total	1,888	58.06%	1,057	32.50%	2,945

Precinct	Times Cast	Registered Voters	Undervotes	Overvotes
0265 GOLDEN HILLS				
EARLY VOTE	3,602	5,420	408	1
ELECTION DAY	333	5,420	56	0
PROVISIONAL	18	5,420	3	0
Total	3,953	5,420	467	1
0275 GREENFIELD PARK				
EARLY VOTE	4,483	6,022	405	0
ELECTION DAY	402	6,022	73	0
PROVISIONAL	7	6,022	3	0
Total	4,892	6,022	481	0
0279 GROVES				
EARLY VOTE	3,863	4,890	356	2
ELECTION DAY	288	4,890	53	0
PROVISIONAL	3	4,890	0	0
Total	4,154	4,890	409	2
0281 GUERRERO				
EARLY VOTE	2,123	3,866	230	0
ELECTION DAY	268	3,866	49	0
PROVISIONAL	10	3,866	1	0
Total	2,401	3,866	280	0
0287 HARMONY PARK				
EARLY VOTE	3,481	4,916	305	0
ELECTION DAY	378	4,916	48	0
PROVISIONAL	1	4,916	0	0
Total	3,860	4,916	353	0
0289 HARRIS				
EARLY VOTE	819	1,264	76	0
ELECTION DAY	144	1,264	30	0
PROVISIONAL	4	1,264	1	0
Total	967	1,264	107	0

Precinct	BOND APPROVAL, YES	(NON)	BOND APPROVAL, NO	(NON)	Total Votes
0265 GOLDEN HILLS					
EARLY VOTE	2,301	63.88%	892	24.76%	3,193
ELECTION DAY	183	54.95%	94	28.23%	277
PROVISIONAL	9	50.00%	6	33.33%	15
Total	2,493	63.07%	992	25.09%	3,485
0275 GREENFIELD PARK					
EARLY VOTE	2,747	61.28%	1,331	29.69%	4,078
ELECTION DAY	203	50.50%	126	31.34%	329
PROVISIONAL	3	42.86%	1	14.29%	4
Total	2,953	60.36%	1,458	29.80%	4,411
0279 GROVES					
EARLY VOTE	2,387	61.79%	1,118	28.94%	3,505
ELECTION DAY	139	48.26%	96	33.33%	235
PROVISIONAL	2	66.67%	1	33.33%	3
Total	2,528	60.86%	1,215	29.25%	3,743
0281 GUERRERO					
EARLY VOTE	1,374	64.72%	519	24.45%	1,893
ELECTION DAY	151	56.34%	68	25.37%	219
PROVISIONAL	6	60.00%	3	30.00%	9
Total	1,531	63.77%	590	24.57%	2,121
0287 HARMONY PARK					
EARLY VOTE	2,188	62.86%	988	28.38%	3,176
ELECTION DAY	211	55.82%	119	31.48%	330
PROVISIONAL	1	100.00%	0	0.00%	1
Total	2,400	62.18%	1,107	28.68%	3,507
0289 HARRIS					
EARLY VOTE	535	65.32%	208	25.40%	743
ELECTION DAY	84	58.33%	30	20.83%	114
PROVISIONAL	3	75.00%	0	0.00%	3
Total	622	64.32%	238	24.61%	860

Precinct	Times Cast	Registered Voters	Undervotes	Overvotes
0294 HAWES				
EARLY VOTE	92	133	6	0
ELECTION DAY	9	133	1	0
PROVISIONAL	1	133	0	0
Total	102	133	7	0
0296 HERITAGE				
EARLY VOTE	2,476	4,189	269	1
ELECTION DAY	366	4,189	49	1
PROVISIONAL	5	4,189	1	0
Total	2,847	4,189	319	2
0298 HERMOSA VISTA				
EARLY VOTE	3,079	3,627	261	0
ELECTION DAY	159	3,627	23	0
PROVISIONAL	0	3,627	0	0
Total	3,238	3,627	284	0
0307 HOHOKAM PARK				
EARLY VOTE	2,170	3,250	225	0
ELECTION DAY	257	3,250	31	0
PROVISIONAL	6	3,250	2	0
Total	2,433	3,250	258	0
0324 INDIAN SPRINGS				
EARLY VOTE	3,113	5,457	342	0
ELECTION DAY	447	5,457	57	1
PROVISIONAL	10	5,457	2	0
Total	3,570	5,457	401	1
0346 KLEINMAN				
EARLY VOTE	3,238	5,911	334	0
ELECTION DAY	511	5,911	67	0
PROVISIONAL	21	5,911	6	0
Total	3,770	5,911	407	0

Precinct	BOND APPROVAL, YES (NON)		BOND APPROVAL, NO	Total Votes	
0294 HAWES					
EARLY VOTE	65	70.65%	21	22.83%	86
ELECTION DAY	6	66.67%	2	22.22%	8
PROVISIONAL	0	0.00%	1	100.00%	1
Total	71	69.61%	24	23.53%	95
0296 HERITAGE					
EARLY VOTE	1,586	64.05%	620	25.04%	2,206
ELECTION DAY	218	59.56%	98	26.78%	316
PROVISIONAL	3	60.00%	1	20.00%	4
Total	1,807	63.47%	719	25.25%	2,526
0298 HERMOSA VISTA					
EARLY VOTE	1,870	60.73%	948	30.79%	2,818
ELECTION DAY	75	47.17%	61	38.36%	136
PROVISIONAL	0		0		0
Total	1,945	60.07%	1,009	31.16%	2,954
0307 HOHOKAM PARK					
EARLY VOTE	1,355	62.44%	590	27.19%	1,945
ELECTION DAY	143	55.64%	83	32.30%	226
PROVISIONAL	3	50.00%	1	16.67%	4
Total	1,501	61.69%	674	27.70%	2,175
0324 INDIAN SPRINGS					
EARLY VOTE	2,125	68.26%	646	20.75%	2,771
ELECTION DAY	276	61.74%	113	25.28%	389
PROVISIONAL	6	60.00%	2	20.00%	8
Total	2,407	67.42%	761	21.32%	3,168
0346 KLEINMAN					
EARLY VOTE	2,118	65.41%	786	24.27%	2,904
ELECTION DAY	315	61.64%	129	25.24%	444
PROVISIONAL	7	33.33%	8	38.10%	15
Total	2,440	64.72%	923	24.48%	3,363

Precinct	Times Cast	Registered Voters	Undervotes	Overvotes
0359 LAS SENDAS				
EARLY VOTE	4,506	5,382	350	0
ELECTION DAY	240	5,382	28	0
PROVISIONAL	6	5,382	1	0
Total	4,752	5,382	379	0
0365 LEHI				
EARLY VOTE	1,778	2,689	189	0
ELECTION DAY	225	2,689	26	0
PROVISIONAL	2	2,689	0	0
Total	2,005	2,689	215	0
0372 LOBO				
EARLY VOTE	2,672	3,448	306	0
ELECTION DAY	233	3,448	39	0
PROVISIONAL	5	3,448	0	0
Total	2,910	3,448	345	0
0379 LONGBOW				
EARLY VOTE	2,290	2,808	206	0
ELECTION DAY	177	2,808	29	0
PROVISIONAL	8	2,808	1	0
Total	2,475	2,808	236	0
0381 LONGMORE				
EARLY VOTE	1,110	1,806	127	0
ELECTION DAY	159	1,806	19	0
PROVISIONAL	6	1,806	2	0
Total	1,275	1,806	148	0
0383 LOS ALAMOS				
EARLY VOTE	2,449	3,311	214	1
ELECTION DAY	213	3,311	21	1
PROVISIONAL	5	3,311	1	0
Total	2,667	3,311	236	2

Precinct	BOND APPROVAL, YES	(NON)	BOND APPROVAL, NO	(NON)	Total Votes
0359 LAS SENDAS					
EARLY VOTE	2,764	61.34%	1,392	30.89%	4,156
ELECTION DAY	117	48.75%	95	39.58%	212
PROVISIONAL	5	83.33%	0	0.00%	5
Total	2,886	60.73%	1,487	31.29%	4,373
0365 LEHI					
EARLY VOTE	948	53.32%	641	36.05%	1,589
ELECTION DAY	113	50.22%	86	38.22%	199
PROVISIONAL	2	100.00%	0	0.00%	2
Total	1,063	53.02%	727	36.26%	1,790
0372 LOBO					
EARLY VOTE	1,743	65.23%	623	23.32%	2,366
ELECTION DAY	137	58.80%	57	24.46%	194
PROVISIONAL	4	80.00%	1	20.00%	5
Total	1,884	64.74%	681	23.40%	2,565
0379 LONGBOW					
EARLY VOTE	1,268	55.37%	816	35.63%	2,084
ELECTION DAY	86	48.59%	62	35.03%	148
PROVISIONAL	6	75.00%	1	12.50%	7
Total	1,360	54.95%	879	35.52%	2,239
0381 LONGMORE					
EARLY VOTE	734	66.13%	249	22.43%	983
ELECTION DAY	101	63.52%	39	24.53%	140
PROVISIONAL	4	66.67%	0	0.00%	4
Total	839	65.80%	288	22.59%	1,127
0383 LOS ALAMOS					
EARLY VOTE	1,458	59.53%	776	31.69%	2,234
ELECTION DAY	119	55.87%	72	33.80%	191
PROVISIONAL	4	80.00%	0	0.00%	4
Total	1,581	59.28%	848	31.80%	2,429

Precinct	Times Cast	Registered Voters	Undervotes	Overvotes
0409 MCAFEE PLACE				
EARLY VOTE	897	1,485	82	0
ELECTION DAY	95	1,485	15	0
PROVISIONAL	3	1,485	1	0
Total	995	1,485	98	0
0417 MESA GRAND				
EARLY VOTE	1,089	1,521	107	0
ELECTION DAY	105	1,521	18	0
PROVISIONAL	1	1,521	0	0
Total	1,195	1,521	125	0
0418 MESA LINDA				
EARLY VOTE	1,791	3,053	168	0
ELECTION DAY	225	3,053	31	0
PROVISIONAL	8	3,053	3	0
Total	2,024	3,053	202	0
0419 MESA VISTA				
EARLY VOTE	2,771	3,691	244	0
ELECTION DAY	253	3,691	41	0
PROVISIONAL	7	3,691	3	0
Total	3,031	3,691	288	0
0450 OAK PARK				
EARLY VOTE	732	1,418	85	0
ELECTION DAY	137	1,418	14	0
PROVISIONAL	7	1,418	1	0
Total	876	1,418	100	0
0455 OASIS				
EARLY VOTE	4,846	5,952	387	0
ELECTION DAY	263	5,952	37	0
PROVISIONAL	7	5,952	2	0
Total	5,116	5,952	426	0

Precinct	BOND APPROVAL, YES	(NON)	BOND APPROVAL, NO		Total Votes
0409 MCAFEE PLACE					
EARLY VOTE	543	60.54%	272	30.32%	815
ELECTION DAY	53	55.79%	27	28.42%	80
PROVISIONAL	2	66.67%	0	0.00%	2
Total	598	60.10%	299	30.05%	897
0417 MESA GRAND					
EARLY VOTE	644	59.14%	338	31.04%	982
ELECTION DAY	56	53.33%	31	29.52%	87
PROVISIONAL	1	100.00%	0	0.00%	1
Total	701	58.66%	369	30.88%	1,070
0418 MESA LINDA					
EARLY VOTE	1,135	63.37%	488	27.25%	1,623
ELECTION DAY	133	59.11%	61	27.11%	194
PROVISIONAL	4	50.00%	1	12.50%	5
Total	1,272	62.85%	550	27.17%	1,822
0419 MESA VISTA					
EARLY VOTE	1,712	61.78%	815	29.41%	2,527
ELECTION DAY	107	42.29%	105	41.50%	212
PROVISIONAL	2	28.57%	2	28.57%	4
Total	1,821	60.08%	922	30.42%	2,743
0450 OAK PARK					
EARLY VOTE	468	63.93%	179	24.45%	647
ELECTION DAY	86	62.77%	37	27.01%	123
PROVISIONAL	3	42.86%	3	42.86%	6
Total	557	63.58%	219	25.00%	776
0455 OASIS					
EARLY VOTE	3,075	63.45%	1,384	28.56%	4,459
ELECTION DAY	142	53.99%	84	31.94%	226
PROVISIONAL	3	42.86%	2	28.57%	5
Total	3,220	62.94%	1,470	28.73%	4,690

Precinct	Times Cast	Registered Voters	Undervotes	Overvotes
0457 OLD WEST				
EARLY VOTE	2,495	3,813	271	0
ELECTION DAY	287	3,813	49	0
PROVISIONAL	6	3,813	2	0
Total	2,788	3,813	322	0
0467 OVAL				
EARLY VOTE	3,685	4,070	294	1
ELECTION DAY	179	4,070	16	0
PROVISIONAL	3	4,070	1	0
Total	3,867	4,070	311	1
0468 PAINTED MOUNTAIN				
EARLY VOTE	2,098	2,703	162	1
ELECTION DAY	194	2,703	31	0
PROVISIONAL	7	2,703	2	0
Total	2,299	2,703	195	1
0471 PALM GARDENS				
EARLY VOTE	281	531	19	0
ELECTION DAY	44	531	7	0
PROVISIONAL	2	531	0	0
Total	327	531	26	0
0488 PARKWOOD				
EARLY VOTE	3,748	4,716	371	0
ELECTION DAY	292	4,716	55	1
PROVISIONAL	9	4,716	1	0
Total	4,049	4,716	427	1
0496 PENNY LANE				
EARLY VOTE	845	1,479	82	0
ELECTION DAY	124	1,479	22	0
PROVISIONAL	4	1,479	0	0
Total	973	1,479	104	0

Precinct	BOND APPROVAL, YES	(NON)	BOND APPROVAL, NO	(NON)	Total Votes
0457 OLD WEST					
EARLY VOTE	1,601	64.17%	623	24.97%	2,224
ELECTION DAY	163	56.79%	75	26.13%	238
PROVISIONAL	3	50.00%	1	16.67%	4
Total	1,767	63.38%	699	25.07%	2,466
0467 OVAL					
EARLY VOTE	2,479	67.27%	911	24.72%	3,390
ELECTION DAY	94	52.51%	69	38.55%	163
PROVISIONAL	1	33.33%	1	33.33%	2
Total	2,574	66.56%	981	25.37%	3,555
0468 PAINTED MOUNTAIN					
EARLY VOTE	1,303	62.11%	632	30.12%	1,935
ELECTION DAY	87	44.85%	76	39.18%	163
PROVISIONAL	3	42.86%	2	28.57%	5
Total	1,393	60.59%	710	30.88%	2,103
0471 PALM GARDENS					
EARLY VOTE	200	71.17%	62	22.06%	262
ELECTION DAY	19	43.18%	18	40.91%	37
PROVISIONAL	1	50.00%	1	50.00%	2
Total	220	67.28%	81	24.77%	301
0488 PARKWOOD					
EARLY VOTE	2,357	62.89%	1,020	27.21%	3,377
ELECTION DAY	145	49.66%	91	31.16%	236
PROVISIONAL	4	44.44%	4	44.44%	8
Total	2,506	61.89%	1,115	27.54%	3,621
0496 PENNY LANE					
EARLY VOTE	533	63.08%	230	27.22%	763
ELECTION DAY	75	60.48%	27	21.77%	102
PROVISIONAL	3	75.00%	1	25.00%	4
Total	611	62.80%	258	26.52%	869

Precinct	Times Cast	Registered Voters	Undervotes	Overvotes
0503 PILGRIM				
EARLY VOTE	4,309	6,248	413	2
ELECTION DAY	390	6,248	63	0
PROVISIONAL	13	6,248	1	0
Total	4,712	6,248	477	2
0516 PORTER				
EARLY VOTE	2,050	3,085	174	1
ELECTION DAY	201	3,085	25	1
PROVISIONAL	4	3,085	0	0
Total	2,255	3,085	199	2
0517 PORTOBELLO				
EARLY VOTE	3,923	5,375	391	0
ELECTION DAY	311	5,375	51	0
PROVISIONAL	8	5,375	2	0
Total	4,242	5,375	444	0
0529 RED MOUNTAIN				
EARLY VOTE	3,215	4,013	274	1
ELECTION DAY	244	4,013	39	0
PROVISIONAL	5	4,013	2	0
Total	3,464	4,013	315	1
0532 REED PARK				
EARLY VOTE	1,054	1,792	110	1
ELECTION DAY	169	1,792	16	0
PROVISIONAL	3	1,792	2	0
Total	1,226	1,792	128	1
0543 RIVERVIEW				
EARLY VOTE	2,642	3,859	261	0
ELECTION DAY	296	3,859	36	0
PROVISIONAL	9	3,859	3	0
Total	2,947	3,859	300	0

Precinct	BOND APPROVAL, YES	(NON)	BOND APPROVAL, NO	(NON)	Total Votes
0503 PILGRIM					
EARLY VOTE	2,790	64.75%	1,104	25.62%	3,894
ELECTION DAY	216	55.38%	111	28.46%	327
PROVISIONAL	7	53.85%	5	38.46%	12
Total	3,013	63.94%	1,220	25.89%	4,233
0516 PORTER					
EARLY VOTE	1,202	58.63%	673	32.83%	1,875
ELECTION DAY	104	51.74%	71	35.32%	175
PROVISIONAL	4	100.00%	0	0.00%	4
Total	1,310	58.09%	744	32.99%	2,054
0517 PORTOBELLO					
EARLY VOTE	2,629	67.02%	903	23.02%	3,532
ELECTION DAY	174	55.95%	86	27.65%	260
PROVISIONAL	2	25.00%	4	50.00%	6
Total	2,805	66.12%	993	23.41%	3,798
0529 RED MOUNTAIN					
EARLY VOTE	1,919	59.69%	1,021	31.76%	2,940
ELECTION DAY	120	49.18%	85	34.84%	205
PROVISIONAL	3	60.00%	0	0.00%	3
Total	2,042	58.95%	1,106	31.93%	3,148
0532 REED PARK					
EARLY VOTE	659	62.52%	284	26.94%	943
ELECTION DAY	104	61.54%	49	28.99%	153
PROVISIONAL	1	33.33%	0	0.00%	1
Total	764	62.32%	333	27.16%	1,097
0543 RIVERVIEW					
EARLY VOTE	1,783	67.49%	598	22.63%	2,381
ELECTION DAY	181	61.15%	79	26.69%	260
PROVISIONAL	5	55.56%	1	11.11%	6
Total	1,969	66.81%	678	23.01%	2,647

Precinct	Times Cast	Registered Voters	Undervotes	Overvotes
0566 SAN MICHELLE				
EARLY VOTE	4,320	5,851	430	0
ELECTION DAY	397	5,851	58	0
PROVISIONAL	11	5,851	2	1
Total	4,728	5,851	490	1
0568 SAN MONTEGO				
EARLY VOTE	240	340	35	0
ELECTION DAY	18	340	4	0
PROVISIONAL	1	340	0	0
Total	259	340	39	0
0634 STRADA				
EARLY VOTE	67	95	6	0
ELECTION DAY	1	95	1	0
PROVISIONAL	1	95	0	0
Total	69	95	7	0
0642 SUN TRAILS				
EARLY VOTE	3,717	5,298	374	0
ELECTION DAY	393	5,298	49	0
PROVISIONAL	10	5,298	3	0
Total	4,120	5,298	426	0
0650 SUNLAND VILLAGE				
EARLY VOTE	4,949	6,263	457	1
ELECTION DAY	306	6,263	38	0
PROVISIONAL	12	6,263	1	0
Total	5,267	6,263	496	1
0668 TIERRA ESTE				
EARLY VOTE	1,762	2,351	159	0
ELECTION DAY	134	2,351	15	0
PROVISIONAL	3	2,351	1	0
Total	1,899	2,351	175	0

Precinct	BOND APPROVAL, YES	(NON)	BOND APPROVAL, NO		Total Votes
0566 SAN MICHELLE					
EARLY VOTE	2,617	60.58%	1,273	29.47%	3,890
ELECTION DAY	221	55.67%	118	29.72%	339
PROVISIONAL	5	45.45%	3	27.27%	8
Total	2,843	60.13%	1,394	29.48%	4,237
0568 SAN MONTEGO					
EARLY VOTE	138	57.50%	67	27.92%	205
ELECTION DAY	8	44.44%	6	33.33%	14
PROVISIONAL	0	0.00%	1	100.00%	1
Total	146	56.37%	74	28.57%	220
0634 STRADA					
EARLY VOTE	41	61.19%	20	29.85%	61
ELECTION DAY	0	0.00%	0	0.00%	0
PROVISIONAL	1	100.00%	0	0.00%	1
Total	42	60.87%	20	28.99%	62
0642 SUN TRAILS					
EARLY VOTE	2,255	60.67%	1,088	29.27%	3,343
ELECTION DAY	196	49.87%	148	37.66%	344
PROVISIONAL	4	40.00%	3	30.00%	7
Total	2,455	59.59%	1,239	30.07%	3,694
0650 SUNLAND VILLAGE					
EARLY VOTE	3,102	62.68%	1,389	28.07%	4,491
ELECTION DAY	171	55.88%	97	31.70%	268
PROVISIONAL	5	41.67%	6	50.00%	11
Total	3,278	62.24%	1,492	28.33%	4,770
0668 TIERRA ESTE					
EARLY VOTE	1,078	61.18%	525	29.80%	1,603
ELECTION DAY	74	55.22%	45	33.58%	119
PROVISIONAL	2	66.67%	0	0.00%	2
Total	1,154	60.77%	570	30.02%	1,724

	Times Cast	Registered Voters	Undervotes	Overvotes
Precinct	Tim	Reg	Une	Ő
0672 TONTO				
EARLY VOTE	3,589	4,737	330	0
ELECTION DAY	361	4,737	52	0
PROVISIONAL	12	4,737	6	0
Total	3,962	4,737	388	0
0688 VALENCIA GROVES				
EARLY VOTE	2,525	3,485	210	0
ELECTION DAY	272	3,485	51	0
PROVISIONAL	5	3,485	1	0
Total	2,802	3,485	262	0
0708 WATER WORKS				
EARLY VOTE	2,709	3,637	260	0
ELECTION DAY	271	3,637	43	0
PROVISIONAL	2	3,637	0	0
Total	2,982	3,637	303	0
0721 WESTWOOD				
EARLY VOTE	2,074	3,193	171	0
ELECTION DAY	203	3,193	28	0
PROVISIONAL	6	3,193	1	0
Total	2,283	3,193	200	0
0729 WIER				
EARLY VOTE	1,143	1,462	91	0
ELECTION DAY	53	1,462	16	0
PROVISIONAL	6	1,462	0	0
Total	1,202	1,462	107	0
0735 WILLIAMS FIELD				
EARLY VOTE	2,415	3,149	251	0
ELECTION DAY	237	3,149	33	0
PROVISIONAL	9	3,149	0	0
Total	2,661	3,149	284	0

Precinct	BOND APPROVAL, YES	(NON)	BOND APPROVAL, NO	(NON)	Total Votes
0672 TONTO					
EARLY VOTE	2,170	60.46%	1,089	30.34%	3,259
ELECTION DAY	175	48.48%	134	37.12%	309
PROVISIONAL	3	25.00%	3	25.00%	6
Total	2,348	59.26%	1,226	30.94%	3,574
0688 VALENCIA GROVES					
EARLY VOTE	1,565	61.98%	750	29.70%	2,315
ELECTION DAY	130	47.79%	91	33.46%	221
PROVISIONAL	3	60.00%	1	20.00%	4
Total	1,698	60.60%	842	30.05%	2,540
0708 WATER WORKS					
EARLY VOTE	1,765	65.15%	684	25.25%	2,449
ELECTION DAY	148	54.61%	80	29.52%	228
PROVISIONAL	2	100.00%	0	0.00%	2
Total	1,915	64.22%	764	25.62%	2,679
0721 WESTWOOD					
EARLY VOTE	1,328	64.03%	575	27.72%	1,903
ELECTION DAY	110	54.19%	65	32.02%	175
PROVISIONAL	4	66.67%	1	16.67%	5
Total	1,442	63.16%	641	28.08%	2,083
0729 WIER					
EARLY VOTE	740	64.74%	312	27.30%	1,052
ELECTION DAY	27	50.94%	10	18.87%	37
PROVISIONAL	4	66.67%	2	33.33%	6
Total	771	64.14%	324	26.96%	1,095
0735 WILLIAMS FIELD					
EARLY VOTE	1,541	63.81%	623	25.80%	2,164
ELECTION DAY	129	54.43%	75	31.65%	204
PROVISIONAL	6	66.67%	3	33.33%	9
Total	1,676	62.98%	701	26.34%	2,377

Page: 28 of 28

Precinct	Times Cast	Registered Voters	Undervotes	Overvotes
0743 WOODGLEN				
EARLY VOTE	2,953	4,139	301	0
ELECTION DAY	294	4,139	50	0
PROVISIONAL	7	4,139	0	0
Total	3,254	4,139	351	0
Election Wide - Total	234,175	294,509	23,566	33
County - Total	234,175	294,509	23,566	33

Precinct	BOND APPROVAL, YES	(NON)	BOND APPROVAL, NO	(NON)	Total Votes
0743 WOODGLEN					
EARLY VOTE	2,010	68.07%	642	21.74%	2,652
ELECTION DAY	175	59.52%	69	23.47%	244
PROVISIONAL	6	85.71%	1	14.29%	7
Total	2,191	67.33%	712	21.88%	2,903
Election Wide - Total	144,671	61.78%	65,905	28.14%	210,576
County - Total	144,671	61.78%	65,905	28.14%	210,576





PRECINCT #0026

Reason Code	Description		Count
BS	Bad Signature		1
NS	No Signature		3
L	Returned Late		3
		PRECINCT #0026 TOTAL	7

PRECINCT #0080

Reason Code	Description		Count
BS	Bad Signature		1
NS	No Signature		1
L	Returned Late		1
		PRECINCT #0080 TOTAL	3

PRECINCT #0147

Reason Code	Description		Count
NS	No Signature		3
L	Returned Late		5
		PRECINCT #0147 TOTAL	8

PRECINCT #0203

Reason Code	Description		Count
BS	Bad Signature		2
NS	No Signature		3
L	Returned Late		1
		PRECINCT #0203 TOTAL	6

PRECINCT #0203 TOTAL

PRECINCT #0231

Reason Code	Description		Count
BS	Bad Signature		1
		PRECINCT #0231 TOTAL	1

PRECINCT #0262

Reason Code	Description	Count
NS	No Signature	3







Nov 3 2020 General Election By City District - Mesa Council Dist #1

L	Returned Late		1
		PRECINCT #0262 TOTAL	4
		PRECINCT #0279	
Reason Code	Description		Count
BS	Bad Signature		3
NS	No Signature		4
<u>_</u>	Returned Late		2
		PRECINCT #0279 TOTAL	9
		PRECINCT #0307	
Reason Code	Description		Count
NS	No Signature		6
L	Returned Late		1
		PRECINCT #0307 TOTAL	7
		PRECINCT #0365	
Reason Code	Description		Count
NS	No Signature		3
L	Returned Late		1
		PRECINCT #0365 TOTAL	4
		PRECINCT #0383	
Reason Code	Description		Count
L	Returned Late		3
		PRECINCT #0383 TOTAL	3
		PRECINCT #0419	
Reason Code	Description	PRECINCT #0419	Count
Reason Code	Description No Signature	PRECINCT #0419	Count 2





By City District - Mesa Council Dist #1

PRECINCT #0516

Reason Code	Description		Count
BS	Bad Signature		1
NS	No Signature		3
		PRECINCT #0516 TOTAL	4

PRECINCT #0668

Reason Code	Description		Count
BS	Bad Signature		1
NS	No Signature		1
L	Returned Late		1
		PRECINCT #0668 TOTAL	3

PRECINCT #0668 TOTAL

PRECINCT #0721

Reason Code	Description		Count
NS	No Signature		4
		PRECINCT #0721 TOTAL	4

SUMMARY - ALL PRECINCTS

Reason Code	Description		Count
BS	Bad Signature		10
NS	No Signature		36
		Total Rejected	46
L	Returned Late		19
		Total Rejected + Late	65





PRECINCT	#0111
----------	-------

Description		Count
No Signature		6
	PRECINCT #0111 TOTAL	6
	PRECINCT #0112	
Description		Count
No Signature		3
Returned Late		1
	PRECINCT #0112 TOTAL	4
	PRECINCT #0222	
Description		Count
No Signature		2
Returned Late		1
	PRECINCT #0222 TOTAL	3
	PRECINCT #0223	
Description		Count
No Signature		2
	PRECINCT #0223 TOTAL	2
	PRECINCT #0275	
Description		Count
No Signature		1
Returned Late		2
	PRECINCT #0275 TOTAL	3
	PRECINCT #0287	
Description		Count
No Signature		6
Returned Late		1
	PRECINCT #0287 TOTAL	7
	No Signature Description No Signature Returned Late Description No Signature Returned Late Description No Signature	No Signature PRECINCT #0111 TOTAL PRECINCT #0111 TOTAL PRECINCT #0112 Description No Signature Returned Late PRECINCT #0222 Description No Signature PRECINCT #0223 Description No Signature PRECINCT #0275 Description No Signature Returned Late PRECINCT #0287 Description No Signature Returned Late





By City District - Mesa Council Dist #2

PRECINCT #0503Reason CodeDescriptionCountNSNo Signature3LReturned Late4PRECINCT #0503 TOTAL7

PRECINCT #0566

Reason Code	Description		Count
NS	No Signature		2
		PRECINCT #0566 TOTAL	2

PRECINCT #0642

Reason Code	Description		Count
BS	Bad Signature		1
NS	No Signature		1
L	Returned Late		2
		PRECINCT #0642 TOTAL	4

PRECINCT #0688

Reason Code	Description		Count
NS	No Signature		5
<u> </u>	Returned Late		2
		PRECINCT #0688 TOTAL	7

SUMMARY - ALL PRECINCTS

Reason Code	Description		Count
BS	Bad Signature		1
NS	No Signature		31
		Total Rejected	32
L	Returned Late		13
		Total Rejected + Late	45







PRECINCT #0063

Reason Code	Description		Count
BS	Bad Signature		1
NS	No Signature		4
		PRECINCT #0063 TOTAL	5

PRECINCT #0091

Reason Code	Description		Count
BS	Bad Signature		1
NS	No Signature		2
L	Returned Late		4
		PRECINCT #0091 TOTAL	7

PRECINCT #0154

Reason Code	Description		Count
BS	Bad Signature		1
L	Returned Late		2
		PRECINCT #0154 TOTAL	3

PRECINCT #0154 TOTAL

PRECINCT #0194

Reason Code	Description		Count
L	Returned Late		4
		PRECINCT #0194 TOTAL	4

PRECINCT #0227

Reason Code	Description		Count
BS	Bad Signature		1
NS	No Signature		4
L	Returned Late		1
		PRECINCT #0227 TOTAL	6

PRECINCT #0227 TOTAL

PRECINCT #0324

Reason Code	Description	Count
BS	Bad Signature	3
NS	No Signature	5



Т





Nov 3 2020 General Election By City District - Mesa Council Dist #3

Returned Late

1

9

3

PRECINCT #0381

Reason Code	Description	Count
NS	No Signature	2
L	Returned Late	1

PRECINCT #0381 TOTAL

PRECINCT #0324 TOTAL

PRECINCT #0457

Reason Code	Description		Count
BS	Bad Signature		3
NS	No Signature		3
L	Returned Late		2
		PRECINCT #0457 TOTAL	8

PRECINCT #0543

Reason Code	Description		Count
BS	Bad Signature		3
NS	No Signature		2
L	Returned Late		4
		PRECINCT #0543 TOTAL	9

PRECINCT #0708

Reason Code	Description	Count
BS	Bad Signature	1
NS	No Signature	3
	F	PRECINCT #0708 TOTAL 4





Nov 3 2020 General Election By City District - Mesa Council Dist #3

PRECINCT #0743

Reason Code	Description		Count
BS	Bad Signature		2
NS	No Signature		3
L	Returned Late		2
		PRECINCT #0743 TOTAL	7

SUMMARY - ALL PRECINCTS

Reason Code	Description		Count
BS	Bad Signature		16
NS	No Signature		28
		Total Rejected	44
L	Returned Late		21
		Total Rejected + Late	65



BS





L Returned Late PRECINCT #0098 TOTAL PRECINCT #0118 Reason Code Description Reason Code Description PRECINCT #0118 TOTAL PRECINCT #0118 TOTAL PRECINCT #0217 Reason Code Description Co BS Bad Signature L Returned Late PRECINCT #0217 TOTAL PRECINCT #0296			PRECINCT #0098	
PRECINCT #0098 TOTAL PRECINCT #0118 Reason Code Description Cc NS No Signature PRECINCT #0118 TOTAL PRECINCT #0118 TOTAL PRECINCT #0118 TOTAL PRECINCT #0217 Cc BS Bad Signature L Returned Late PRECINCT #0217 TOTAL PRECINCT #0217 TOTAL PRECINCT #0217 TOTAL PRECINCT #0281 Cc PRECINCT #0281 Cc PRECINCT #0281 TOTAL PRECINCT #0286 TOTAL	Reason Code	Description		Count
Reason Code Description Co NS No Signature PRECINCT #0118 TOTAL PRECINCT #0118 TOTAL PRECINCT #0217 Reason Code Description Co BS Bad Signature Co NS No Signature Co L Returned Late PRECINCT #0217 TOTAL PRECINCT #0217 TOTAL PRECINCT #0217 TOTAL Co S Bad Signature L PRECINCT #0217 TOTAL PRECINCT #0281 Co BS Bad Signature Co NS No Signature PRECINCT #0281 TOTAL PRECINCT #0296 PRECINCT #0281 TOTAL PRECINCT #0281 TOTAL PRECINCT #0296 Co S Bad Signature NS No Signature PRECINCT #0296 TOTAL PRECINCT #0296 TOTAL	L	Returned Late		1
Reason Code Description Co NS No Signature PRECINCT #0118 TOTAL PRECINCT #0217 Reason Code Description Co BS Bad Signature Co NS No Signature Co L Returned Late PRECINCT #0217 TOTAL PRECINCT #0217 TOTAL PRECINCT #0281 Co BS Bad Signature Co NS No Signature Co L Returned Late PRECINCT #0281 PRECINCT #0281 PS Bad Signature Co NS No Signature PRECINCT #0281 TOTAL PRECINCT #0286 TOTAL PRECINCT #0296 PRECINCT #0296 TOTAL			PRECINCT #0098 TOTAL	1
NS No Signature PRECINCT #0118 TOTAL PRECINCT #0118 TOTAL PRECINCT #0217 Reason Code Description Co S Bad Signature L Returned Late PRECINCT #0217 TOTAL PRECINCT #0217 TOTAL PRECINCT #0217 TOTAL CO S Bad Signature L Returned Late PRECINCT #0281 TOTAL PRECINCT #0281 TOTAL PRECINCT #0296 Reason Code Description Co S Bad Signature L Returned Late PRECINCT #0296 Reason Code Description Co S Bad Signature L Returned Late PRECINCT #0296 PRECINCT #0296 TOTAL			PRECINCT #0118	
PRECINCT #0118 TOTAL PRECINCT #0118 TOTAL PRECINCT #0217 Reason Code Description Cc BS Bad Signature PRECINCT #0217 TOTAL PRECINCT #0217 TOTAL PRECINCT #0217 TOTAL PRECINCT #0281 Cc BS Bad Signature L Returned Late PRECINCT #0281 TOTAL PRECINCT #0296 Reason Code Description Cc BS Bad Signature L Returned Late PRECINCT #0296 Reason Code Description Cc BS Bad Signature L Returned Late PRECINCT #0296 Reason Code Description Cc BS Bad Signature L Returned Late PRECINCT #0296 PRECINCT #0296 TOTAL PRECINCT #0296 TOTAL	Reason Code	Description		Count
PRECINCT #0217 Reason Code Description Coll BS Bad Signature Image: Coll of Col	NS	No Signature		1
Reason Code Description Col BS Bad Signature Image: Signature Image: Signature L Returned Late PRECINCT #0217 TOTAL PRECINCT #0281 PRECINCT #0281 Reason Code Description Col BS Bad Signature Image: Signature NS No Signature Image: Signature L Returned Late PRECINCT #0281 TOTAL PRECINCT #0281 TOTAL PRECINCT #0281 TOTAL Signature Image: Signature L Returned Late PRECINCT #0296 Co BS Bad Signature NS No Signature L Returned Late			PRECINCT #0118 TOTAL	1
BS Bad Signature NS No Signature L Returned Late PRECINCT #0217 TOTAL PRECINCT #0217 TOTAL PRECINCT #0281 Reason Code Description Co BS Bad Signature L Returned Late PRECINCT #0281 TOTAL PRECINCT #0281 TOTAL PRECINCT #0281 TOTAL CO BS Bad Signature NS No Signature L Returned Late PRECINCT #0296 Co BS Bad Signature NS No Signature L Returned Late PRECINCT #0296 TOTAL PRECINCT #0296 TOTAL			PRECINCT #0217	
NS No Signature L Returned Late PRECINCT #0217 TOTAL PRECINCT #0217 TOTAL PRECINCT #0281 Reason Code Description Co BS Bad Signature L Returned Late PRECINCT #0281 TOTAL PRECINCT #0281 TOTAL PRECINCT #0296 Reason Code Description Co BS Bad Signature NS No Signature L Returned Late PRECINCT #0296 TOTAL	Reason Code	Description		Count
L Returned Late PRECINCT #0217 TOTAL PRECINCT #0281 Reason Code Description Co BS Bad Signature Co NS No Signature PRECINCT #0281 TOTAL L Returned Late PRECINCT #0281 TOTAL PRECINCT #0281 TOTAL PRECINCT #0281 TOTAL Description Co BS Bad Signature NS No Signature L Returned Late PRECINCT #0296 Reason Code Description Co BS Bad Signature NS No Signature L Returned Late PRECINCT #0296 TOTAL	BS	Bad Signature		3
PRECINCT #0217 TOTAL PRECINCT #0217 TOTAL PRECINCT #0281 Reason Code Description Cc BS Bad Signature L Returned Late PRECINCT #0281 TOTAL PRECINCT #0281 TOTAL PRECINCT #0296 Reason Code Description Cc BS Bad Signature L Returned Late PRECINCT #0296 TOTAL	NS	No Signature		2
PRECINCT #0281 Reason Code Description Co BS Bad Signature Co NS No Signature PRECINCT #0281 TOTAL L Returned Late PRECINCT #0281 TOTAL PRECINCT #0296 Reason Code Description Co BS Bad Signature Co NS No Signature Co NS No Signature PRECINCT #0296 PK PRECINCT #0296 TOTAL PRECINCT #0296 TOTAL	L	Returned Late		5
Reason Code Description Coll BS Bad Signature No Signature Image: Coll of the state L Returned Late PRECINCT #0281 TOTAL PRECINCT #0296 Reason Code Description Coll of the state BS Bad Signature Coll of the state NS No Signature Coll of the state L Returned Late PRECINCT #0296			PRECINCT #0217 TOTAL	10
BS Bad Signature NS No Signature L Returned Late PRECINCT #0281 TOTAL PRECINCT #0296 Reason Code Description Co BS Bad Signature NS No Signature L Returned Late PRECINCT #0296 TOTAL			PRECINCT #0281	
NS No Signature L Returned Late PRECINCT #0281 TOTAL PRECINCT #0296 Reason Code Description Co BS Bad Signature NS No Signature L Returned Late PRECINCT #0296 TOTAL	Reason Code	Description		Count
L Returned Late PRECINCT #0281 TOTAL PRECINCT #0296 Reason Code Description Co BS Bad Signature NS No Signature L Returned Late PRECINCT #0296 TOTAL	BS	Bad Signature		3
PRECINCT #0281 TOTAL PRECINCT #0296 Reason Code Description Co BS Bad Signature Co NS No Signature Co L Returned Late PRECINCT #0296 TOTAL	NS	No Signature		5
PRECINCT #0296 Reason Code Description Co BS Bad Signature Co NS No Signature Co L Returned Late PRECINCT #0296 TOTAL	L	Returned Late		3
Reason CodeDescriptionCoBSBad SignatureNSNo SignatureLReturned LatePRECINCT #0296 TOTAL			PRECINCT #0281 TOTAL	11
BS Bad Signature NS No Signature L Returned Late PRECINCT #0296 TOTAL			PRECINCT #0296	
NS No Signature L Returned Late PRECINCT #0296 TOTAL	Reason Code	Description		Count
L Returned Late PRECINCT #0296 TOTAL	BS	Bad Signature		4
PRECINCT #0296 TOTAL	NS	No Signature		3
	L	Returned Late		2
PRECINCT #0346			PRECINCT #0296 TOTAL	9
			PRECINCT #0346	
Reason Code Description Co	Reason Code	Description		Count

NS	No Signature	
11/17/2020	7:29:10 PM	

Bad Signature

1







Nov 3 2020 General Election By City District - Mesa Council Dist #4

Returned Late

PRECINCT #0346 TOTAL

3 11

PRECINCT #0409

Reason Code	Description		Count
BS	Bad Signature		1
NS	No Signature		2
L	Returned Late		1
		PRECINCT #0409 TOTAL	4

PRECINCT #0417

Reason Code	Description		Count
BS	Bad Signature		1
NS	No Signature		2
L	Returned Late		1
		PRECINCT #0417 TOTAL	4

PRECINCT #0418

Reason Code	Description		Count
NS	No Signature		2
L	Returned Late		2
		PRECINCT #0418 TOTAL	4

PRECINCT #0450

Reason Code	Description		Count
NS	No Signature		1
L	Returned Late		4
		PRECINCT #0450 TOTAL	5





Nov 3 2020 General Election By City District - Mesa Council Dist #4

PRECINCT #0532

Reason Code	Description		Count
NS	No Signature		2
L	Returned Late		2
		PRECINCT #0532 TOTAL	4

SUMMARY - ALL PRECINCTS

Reason Code	Description		Count
BS	Bad Signature		13
NS	No Signature		27
		Total Rejected	40
L	Returned Late		24
		Total Rejected + Late	64





PRECINCT #0024

Reason Code	Description		Count
NS	No Signature		3
		PRECINCT #0024 TOTAL	3

PRECINCT #0038

Reason Code	Description		Count
BS	Bad Signature		1
NS	No Signature		2
L	Returned Late		1
		PRECINCT #0038 TOTAL	4

PRECINCT #0038 TOTAL

PRECINCT #0074

Reason Code	Description		Count
NS	No Signature		6
L	Returned Late		1
		PRECINCT #0074 TOTAL	7

PRECINCT #0074 TOTAL	
----------------------	--

PRECINCT #0232

Reason Code	Description	Count
BS	Bad Signature	4
NS	No Signature	3
L	Returned Late	4

PRECINCT #0232 TOTAL	11
----------------------	----

PRECINCT #0233

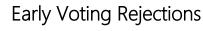
Reason Code	Description		Count
NS	No Signature		2
		PRECINCT #0233 TOTAL	2





Nov 3 2020 General Election By City District - Mesa Council Dist #5

NS No Signature PRECINCT #0243 TOTAL PRECINCT #0243 TOTAL PRECINCT #0252 Reason Code Description NS No Signature PRECINCT #0298 Reason Code Description NS No Signature PRECINCT #0298 TOTAL PRECINCT #0298 TOTAL PRECINCT #0298 TOTAL PRECINCT #0359 Reason Code Description NS No Signature PRECINCT #0359 Reason Code Description PRECINCT #0359 Reason Code Description PRECINCT #0359 Reason Code Description PRECINCT #0359 Reason Code PRECINCT #0359 Reason Code PRECINCT #0359 Reason Code PRECINCT #0359 Reason Code Description PRECINCT #0359 Reason Code PRECINCT #0379 PRECINCT #0468			PRECINCT #0243	
PRECINCT #0243 TOTAL PRECINCT #0243 TOTAL PRECINCT #0252 Reason Code Description Cour NS No Signature L Returned Late PRECINCT #0298 Reason Code Description Cour NS No Signature L Returned Late PRECINCT #0359 Reason Code Description Cour S No Signature L Returned Late PRECINCT #0359 Reason Code Description Cour S No Signature L Returned Late PRECINCT #0359 Reason Code Description Cour S No Signature L Returned Late PRECINCT #0379 Reason Code Description Cour S No Signature L Returned Late PRECINCT #0379 Reason Code Description Cour S No Signature L Returned Late PRECINCT #0379 Reason Code Description Cour S No Signature L Returned Late PRECINCT #0379 Reason Code Description Cour S No Signature L Returned Late PRECINCT #0468 Reason Code Description Cour NS No Signature L Returned Late PRECINCT #0468 Reason Code Description Cour NS No Signature L Returned Late PRECINCT #0468 Reason Code Description Cour NS No Signature L Returned Late PRECINCT #0468 Reason Code Description Cour NS No Signature L Returned Late PRECINCT #0468 Reason Code Description Cour NS No Signature L Returned Late PRECINCT #0468 Reason Code Description Cour NS No Signature L Returned Late PRECINCT #0468 Reason Code Description Cour NS No Signature L Returned Late PRECINCT #0468 Reason Code Description Cour NS No Signature L Returned Late PRECINCT #0468	Reason Code	Description		Count
PRECINCT #0252 Reason Code Description Cour NS No Signature PRECINCT #0252 TOTAL SCOUR PRECINCT #0298 PRECINCT #0298 Cour Reason Code Description Cour NS No Signature Cour L Returned Late PRECINCT #0298 TOTAL SCOUR PRECINCT #0359 PRECINCT #0359 TOTAL SCOUR NS No Signature PRECINCT #0359 TOTAL SCOUR NS No Signature PRECINCT #0359 TOTAL SCOUR PRECINCT #0359 TOTAL SCOUR SCOUR SCOUR NS No Signature SCOUR SCOUR L Returned Late PRECINCT #0359 TOTAL SCOUR PRECINCT #0379 SCOUR SCOUR SCOUR SS Bad Signature SCOUR SCOUR SCOUR NS No Signature SCOUR SCOUR SCOUR NS No Signature SCOUR SCOUR SCOUR SS No Signature SCOUR SCOUR SCOUR SS No Signature	NS	No Signature		1
Reason Code Description Court NS No Signature PRECINCT #0252 TOTAL S PRECINCT #0298 PRECINCT #0252 TOTAL S Reason Code Description Court NS No Signature PRECINCT #0298 TOTAL S PRECINCT #0359 PRECINCT #0359 S Reason Code Description Court NS No Signature Court L Returned Late PRECINCT #0359 PRECINCT #0359 PRECINCT #0359 TOTAL NS No Signature PRECINCT #0379 L Returned Late PRECINCT #0379 TOTAL S NS No Signature PRECINCT #0379 TOTAL S PRECINCT #0379 TOTAL S S S NS No Signature PRECINCT #0379 TOTAL S PRECINCT #0379 TOTAL S S S NS No Signature S S S VS No Signature S S S VS No Signature S S S			PRECINCT #0243 TOTAL	1
NS No Signature PRECINCT #0252 TOTAL PRECINCT #0252 TOTAL PRECINCT #0258 Reason Code PRECINCT #0298 PRECINCT #0298 TOTAL PRECINCT #0359 Reason Code PRECINCT #0359 Reason Code PRECINCT #0359 Reason Code PRECINCT #0379 Reason Code PRECINCT #0379 Reason Code PRECINCT #0379 Reason Code PRECINCT #0379 PRECINCT #0379 TOTAL PRECINCT #0468 Reason Code PRECINCT #0468 PRECIN			PRECINCT #0252	
PRECINCT #0252 TOTAL PRECINCT #0252 TOTAL PRECINCT #0252 TOTAL PRECINCT #0298 Cour NS No Signature L Returned Late PRECINCT #0359 Cour NS No Signature L Returned Late PRECINCT #0379 Cour S Bad Signature L Returned Late PRECINCT #0379 Cour S No Signature L Returned Late PRECINCT #0379 TOTAL PRECINCT #0468 PRECINCT #04	Reason Code	Description		Count
PRECINCT #0298 Reason Code Description Court NS No Signature	NS	No Signature		2
Reason Code Description Court NS No Signature			PRECINCT #0252 TOTAL	2
NS No Signature L Returned Late PRECINCT #0298 TOTAL PRECINCT #0359 Reason Code Description Cour NS No Signature L Returned Late PRECINCT #0359 TOTAL PRECINCT #0359 TOTAL PRECINCT #0359 TOTAL PRECINCT #0379 Reason Code Description Cour S No Signature L Returned Late PRECINCT #0379 TOTAL PRECINCT #0379 TOTAL PRECINCT #0379 TOTAL PRECINCT #0379 TOTAL PRECINCT #0468 Reason Code Description Cour NS No Signature L Returned Late			PRECINCT #0298	
L Returned Late PRECINCT #0298 TOTAL PRECINCT #0359 Cour NS No Signature Cour L Returned Late PRECINCT #0359 TOTAL Cour PRECINCT #0359 TOTAL PRECINCT #0359 TOTAL PRECINCT #0359 TOTAL PRECINCT #0379 Reason Code Description Cour BS Bad Signature	Reason Code	Description		Count
PRECINCT #0298 TOTAL PRESINCT #0359 Reason Code Description Cour NS No Signature	NS	No Signature		1
PRECINCT #0359 Reason Code Description Court NS No Signature	L	Returned Late		1
Reason Code Description Court NS No Signature			PRECINCT #0298 TOTAL	2
NS No Signature L Returned Late PRECINCT #0359 TOTAL PRECINCT #0359 TOTAL PRECINCT #0379 Reason Code Description Cour BS Bad Signature NS No Signature L Returned Late PRECINCT #0379 TOTAL PRECINCT #0379 TOTAL PRECINCT #0468 Reason Code Description Cour NS No Signature L Returned Late			PRECINCT #0359	
L Returned Late PRECINCT #0359 TOTAL PRECINCT #0359 TOTAL PRECINCT #0379 Reason Code Description Cour BS Bad Signature NS No Signature L Returned Late PRECINCT #0468 Reason Code Description Cour NS No Signature L Returned Late L Returned Late L Returned Late	Reason Code	Description		Count
PRECINCT #0359 TOTAL PRECINCT #0379 Reason Code Description Cour BS Bad Signature Cour NS No Signature PRECINCT #0379 TOTAL L Returned Late PRECINCT #0379 TOTAL PRECINCT #0468 Reason Code Description Cour NS No Signature L L Returned Late L	NS	No Signature		3
PRECINCT #0379 Reason Code Description Cour BS Bad Signature NS No Signature L Returned Late PRECINCT #0379 TOTAL PRECINCT #0468 Reason Code Description Cour NS No Signature L Returned Late Cour	L	Returned Late		4
Reason Code Description Court BS Bad Signature NS No Signature L Returned Late PRECINCT #0379 TOTAL PRECINCT #0468 Reason Code Description Court NS No Signature Court L Returned Late Court			PRECINCT #0359 TOTAL	7
BS Bad Signature NS No Signature L Returned Late PRECINCT #0379 TOTAL PRECINCT #0468 Reason Code Description Cour NS No Signature L Returned Late			PRECINCT #0379	
NS No Signature L Returned Late PRECINCT #0379 TOTAL PRECINCT #0468 Reason Code Description Cour NS No Signature L Returned Late	Reason Code	Description		Count
L Returned Late PRECINCT #0379 TOTAL PRECINCT #0468 Reason Code Description Cour NS No Signature L Returned Late	BS	Bad Signature		2
PRECINCT #0379 TOTAL PRECINCT #0468 Reason Code Description Cour NS No Signature Cour L Returned Late Cour	NS	No Signature		1
PRECINCT #0468 Reason Code Description Cour NS No Signature L Returned Late	L	Returned Late		1
Reason CodeDescriptionCourtNSNo SignatureLReturned Late			PRECINCT #0379 TOTAL	4
Reason CodeDescriptionCourtNSNo SignatureLReturned Late			PRECINCT #0468	
L Returned Late	Reason Code	Description		Count
L Returned Late	NS	No Signature		3
PRECINCT #0468 TOTAL	L	Returned Late		1
			PRECINCT #0468 TOTAL	4



Nov 3 2020 General Election By City District - Mesa Council Dist #5



PRECINCT #0529

Reason Code	Description		Count
BS	Bad Signature		1
NS	No Signature		1
L	Returned Late		1
		PRECINCT #0529 TOTAL	3

PRECINCT #0672

Reason Code	Description		Count
BS	Bad Signature		2
NS	No Signature		4
L	Returned Late		5
		PRECINCT #0672 TOTAL	11

PRECINCT #0729

Reason Code	Description		Count
NS	No Signature		2
L	Returned Late		1
		PRECINCT #0729 TOTAL	3

SUMMARY - ALL PRECINCTS

Reason Code	Description		Count
BS	Bad Signature		10
NS	No Signature		34
		Total Rejected	44
L	Returned Late		20
		Total Rejected + Late	64





PRECINCT #0035

Reason Code	Description		Count
BS	Bad Signature		2
NS	No Signature		2
L	Returned Late		2
		PRECINCT #0035 TOTAL	6

PRECINCT #0053

Reason Code	Description		Count
NS	No Signature		2
		PRECINCT #0053 TOTAL	2

PRECINCT #0083

Reason Code	Description	Count
NS	No Signature	2
L	Returned Late	2

PRECINCT #0083	TOTAL
----------------	-------

PRECINCT #0178

Reason Code	Description	Count
BS	Bad Signature	1
NS	No Signature	2
L	Returned Late	3

PRECINCT #0178 TOTAL

PRECINCT #0210

Reason Code	Description		Count
L	Returned Late		1
	PREC	CINCT #0210 TOTAL	1

4

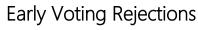




By City District - Mesa Council Dist #6

		PRECINCT #0211	
Reason Code	Description		Count
NS	No Signature		2
		PRECINCT #0211 TOTAL	2
		PRECINCT #0226	
Reason Code	Description		Count
NS	No Signature		1
		PRECINCT #0226 TOTAL	1
		PRECINCT #0265	
Reason Code	Description		Count
NS	No Signature		2
L	Returned Late		2
		PRECINCT #0265 TOTAL	4
		PRECINCT #0372	
Reason Code	Description		Count
NS	No Signature		3
		PRECINCT #0372 TOTAL	3
		PRECINCT #0455	
Reason Code	Description		Count
BS	Bad Signature		1
NS	No Signature		2
L	Returned Late		2
		PRECINCT #0455 TOTAL	5
		PRECINCT #0467	
Reason Code	Description		Count
NS	No Signature		1
		PRECINCT #0467 TOTAL	1





Nov 3 2020 General Election By City District - Mesa Council Dist #6

PRECINCT #0488

Reason Code	Description		Count
BS	Bad Signature		1
NS	No Signature		1
L	Returned Late		1
		PRECINCT #0488 TOTAL	3

PRECINCT #0488 TOTAL

PRECINCT #0517

Reason Code	Description		Count
BS	Bad Signature		2
L	Returned Late		4
		PRECINCT #0517 TOTAL	6

PRECINCT #0650

Reason Code	Description		Count
BS	Bad Signature		2
NS	No Signature		2
L	Returned Late		1
		PRECINCT #0650 TOTAL	5

PRECINCT #0650 TOTAL

PRECINCT #0735

Reason Code	Description		Count
NS	No Signature		3
		PRECINCT #0735 TOTAL	3

SUMMARY - ALL PRECINCTS

Reason Code	Description		Count
BS	Bad Signature		9
NS	No Signature		25
		Total Rejected	34
L	Returned Late		18
		Total Rejected + Late	52





Me Mesa City

PRECINCT #0024

Counted	Reason Code	Description	Count
Yes			
	A1	NEW RESIDENT BALLOT VERIFIED AND ADDRESS UPDATED	1
	A2	EARLY BALLOT REQUESTED AND NOT RETURNED	1
	A5	REGISTRATION RECEIVED TOO LATE TO BE INCLUDED IN ROSTER	3
	A7	ID ADDRESS DOESN'T MATCH SIGNATURE ROSTER	2
		Total Yes	7
No			
	B10	YOU ARE NOT REGISTERED TO VOTE	14
	B12	YOU WERE NOT ELIGIBLE TO VOTE IN THIS ELECTION	6
	B13	YOUR EARLY BALLOT WAS SENT. RETURNED AND COUNTED	1
	B17	CONDITIONAL PROVISIONAL - SUFFICIENT ID NOT PROVIDED BY DEADLINE	1
		Total No	22
		PRECINCT #0024 TOTAL	29

PRECINCT #0026

Counted	Reason Code	Description	Count
Yes			
	A1	NEW RESIDENT BALLOT VERIFIED AND ADDRESS UPDATED	3
	A2	EARLY BALLOT REQUESTED AND NOT RETURNED	1
	A3	OFFICE ERROR OCCURRED VERIFIED AND CORRECTED	1
	A5	REGISTRATION RECEIVED TOO LATE TO BE INCLUDED IN ROSTER	4
	A7	ID ADDRESS DOESN'T MATCH SIGNATURE ROSTER	6
		Total Yes	15
No			
	B10	YOU ARE NOT REGISTERED TO VOTE	5
	B12	YOU WERE NOT ELIGIBLE TO VOTE IN THIS ELECTION	3

Total No

PRECINCT #0026 TOTAL





Me Mesa City

PRECINCT #0035

Counted	Reason Code	Description	Count
Yes			
	A1	NEW RESIDENT BALLOT VERIFIED AND ADDRESS UPDATED	1
	A2	EARLY BALLOT REQUESTED AND NOT RETURNED	1
	A5	REGISTRATION RECEIVED TOO LATE TO BE INCLUDED IN ROSTER	1
	A7	ID ADDRESS DOESN'T MATCH SIGNATURE ROSTER	3
		Total Yes	6
No			
	B10	YOU ARE NOT REGISTERED TO VOTE	10
	B12	YOU WERE NOT ELIGIBLE TO VOTE IN THIS ELECTION	7
	B17	CONDITIONAL PROVISIONAL - SUFFICIENT ID NOT PROVIDED BY DEADLINE	1
		Total No	18
		PRECINCT #0035 TOTAL	24

PRECINCT #0038

Counted	Reason Code	Description	Count
Yes			
	A1	NEW RESIDENT BALLOT VERIFIED AND ADDRESS UPDATED	3
	A2	EARLY BALLOT REQUESTED AND NOT RETURNED	4
	A3	OFFICE ERROR OCCURRED VERIFIED AND CORRECTED	1
	A5	REGISTRATION RECEIVED TOO LATE TO BE INCLUDED IN ROSTER	2
	A7	ID ADDRESS DOESN'T MATCH SIGNATURE ROSTER	17
		Total Yes	27
No			
	B10	YOU ARE NOT REGISTERED TO VOTE	13
	B12	YOU WERE NOT ELIGIBLE TO VOTE IN THIS ELECTION	5
	B13	YOUR EARLY BALLOT WAS SENT. RETURNED AND COUNTED	1
		Total No	19

Provisional Totals by Precinct - Canvass

1377 2020-11-03, Maricopa County, Nov 3 2020 General Election

Me Mesa City

Counted	Reason Code	Description	Count
Yes			
	A1	NEW RESIDENT BALLOT VERIFIED AND ADDRESS UPDATED	1
	A5	REGISTRATION RECEIVED TOO LATE TO BE INCLUDED IN ROSTER	1
		Total Yes	2
No			
	B10	YOU ARE NOT REGISTERED TO VOTE	1
	B12	YOU WERE NOT ELIGIBLE TO VOTE IN THIS ELECTION	3
		Total No	4
		PRECINCT #0053 TOTAL	6
		PRECINCT #0063	
Counted	Reason Code	Description	Count
Yes			
	A1	NEW RESIDENT BALLOT VERIFIED AND ADDRESS UPDATED	1
	A2	EARLY BALLOT REQUESTED AND NOT RETURNED	2
	A3	OFFICE ERROR OCCURRED VERIFIED AND CORRECTED	1
	A5	REGISTRATION RECEIVED TOO LATE TO BE INCLUDED IN ROSTER	1
	A7	ID ADDRESS DOESN'T MATCH SIGNATURE ROSTER	4
		Total Yes	9
No			
	B10	YOU ARE NOT REGISTERED TO VOTE	7
	B12	YOU WERE NOT ELIGIBLE TO VOTE IN THIS ELECTION	3
	B13	YOUR EARLY BALLOT WAS SENT. RETURNED AND COUNTED	2
	D47	CONDITIONAL PROVISIONAL - SUFFICIENT ID NOT PROVIDED BY DEADLINE	2
	B17	CONDITIONAL PROVISIONAL - SOFTICIENT ID NOT PROVIDED BT DEADLINE	L

PRECINCT #0063 TOTAL 23



PRECINCT #0053



MARICOPA COUNTY Elections Department





Me Mesa City

Counted	Reason Code	Description	Count
Yes			
	A1	NEW RESIDENT BALLOT VERIFIED AND ADDRESS UPDATED	1
	A5	REGISTRATION RECEIVED TOO LATE TO BE INCLUDED IN ROSTER	1
	A7	ID ADDRESS DOESN'T MATCH SIGNATURE ROSTER	4
		Total Yes	6
No			
	B10	YOU ARE NOT REGISTERED TO VOTE	5
	B12	YOU WERE NOT ELIGIBLE TO VOTE IN THIS ELECTION	2
	B17	CONDITIONAL PROVISIONAL - SUFFICIENT ID NOT PROVIDED BY DEADLINE	2
		Total No	9
		PRECINCT #0074 TOTAL	15
		PRECINCT #0080	
Counted	Reason Code	PRECINCT #0080 Description	Count
Counted Yes	Reason Code		Count
	Reason Code		Count 2
		Description	
	A1	Description NEW RESIDENT BALLOT VERIFIED AND ADDRESS UPDATED	2
	A1 A5	Description Description NEW RESIDENT BALLOT VERIFIED AND ADDRESS UPDATED REGISTRATION RECEIVED TOO LATE TO BE INCLUDED IN ROSTER	2
	A1 A5	Description NEW RESIDENT BALLOT VERIFIED AND ADDRESS UPDATED REGISTRATION RECEIVED TOO LATE TO BE INCLUDED IN ROSTER ID ADDRESS DOESN'T MATCH SIGNATURE ROSTER	2 2 3
Yes	A1 A5	Description NEW RESIDENT BALLOT VERIFIED AND ADDRESS UPDATED REGISTRATION RECEIVED TOO LATE TO BE INCLUDED IN ROSTER ID ADDRESS DOESN'T MATCH SIGNATURE ROSTER	2 2 3 7
Yes	A1 A5 A7	Description NEW RESIDENT BALLOT VERIFIED AND ADDRESS UPDATED REGISTRATION RECEIVED TOO LATE TO BE INCLUDED IN ROSTER ID ADDRESS DOESN'T MATCH SIGNATURE ROSTER Total Yes	2 2 3
Yes	A1 A5 A7 B10	Description NEW RESIDENT BALLOT VERIFIED AND ADDRESS UPDATED REGISTRATION RECEIVED TOO LATE TO BE INCLUDED IN ROSTER ID ADDRESS DOESN'T MATCH SIGNATURE ROSTER Total Yes YOU ARE NOT REGISTERED TO VOTE	2 2 3 7 7



MARICOPA COUNTY Elections Department



1377 2020-11-03, Maricopa County, Nov 3 2020 General Election

Me Mesa City

		PRECINCT #0083	
Counted	Reason Code	Description	Count
Yes			
	A1	NEW RESIDENT BALLOT VERIFIED AND ADDRESS UPDATED	1
	A5	REGISTRATION RECEIVED TOO LATE TO BE INCLUDED IN ROSTER	2
	A7	ID ADDRESS DOESN'T MATCH SIGNATURE ROSTER	3
		Total Yes	6
No			
	B10	YOU ARE NOT REGISTERED TO VOTE	10
	B12	YOU WERE NOT ELIGIBLE TO VOTE IN THIS ELECTION	5
	B17	CONDITIONAL PROVISIONAL - SUFFICIENT ID NOT PROVIDED BY DEADLINE	2
		Total No	17
		PRECINCT #0083 TOTAL	23
		PRECINCT #0091	
Counted	Reason Code	Description	Count
Yes			
	A5	REGISTRATION RECEIVED TOO LATE TO BE INCLUDED IN ROSTER	2
		Total Yes	2
No			
	B10	YOU ARE NOT REGISTERED TO VOTE	3
	B12	YOU WERE NOT ELIGIBLE TO VOTE IN THIS ELECTION	1
		Total No	4

Provisional Totals by Precinct - Canvass

1377 2020-11-03, Maricopa County, Nov 3 2020 General Election

Me Mesa City

			Me Mesa Oity
		PRECINCT #0098	
Counted	Reason Code	Description	Count
Yes			
	A2	EARLY BALLOT REQUESTED AND NOT RETURNED	1
	A3	OFFICE ERROR OCCURRED VERIFIED AND CORRECTED	1
	A5	REGISTRATION RECEIVED TOO LATE TO BE INCLUDED IN ROSTER	3
		Total Yes	5
No			
	B10	YOU ARE NOT REGISTERED TO VOTE	4
		Total No	4
		PRECINCT #0098 TOTAL	9
		PRECINCT #0111	
Counted	Reason Code	Description	Count
Yes			
	A1	NEW RESIDENT BALLOT VERIFIED AND ADDRESS UPDATED	4
	A2	EARLY BALLOT REQUESTED AND NOT RETURNED	1
	A5	REGISTRATION RECEIVED TOO LATE TO BE INCLUDED IN ROSTER	6
	A7	ID ADDRESS DOESN'T MATCH SIGNATURE ROSTER	6
		Total Yes	17
No			
	B10	YOU ARE NOT REGISTERED TO VOTE	16
	B12	YOU WERE NOT ELIGIBLE TO VOTE IN THIS ELECTION	2
	B13	YOUR EARLY BALLOT WAS SENT. RETURNED AND COUNTED	2
		Total No	20

PRECINCT #0111 TOTAL 37









Me Mesa City

PRECINCT #0112

Counted	Reason Code	Description	Count
Yes			
	A1	NEW RESIDENT BALLOT VERIFIED AND ADDRESS UPDATED	4
	A2	EARLY BALLOT REQUESTED AND NOT RETURNED	3
	A3	OFFICE ERROR OCCURRED VERIFIED AND CORRECTED	1
	A5	REGISTRATION RECEIVED TOO LATE TO BE INCLUDED IN ROSTER	3
	A7	ID ADDRESS DOESN'T MATCH SIGNATURE ROSTER	8
		Total Yes	19
No			

	PRECINCT #0112 TOTAL	45
	Total No	26
B17	CONDITIONAL PROVISIONAL - SUFFICIENT ID NOT PROVIDED BY DEADLINE	2
B13	YOUR EARLY BALLOT WAS SENT. RETURNED AND COUNTED	2
B12	YOU WERE NOT ELIGIBLE TO VOTE IN THIS ELECTION	5
B10	YOU ARE NOT REGISTERED TO VOTE	17

PRECINCT #0118

Counted	Reason Code	Description	Count
Yes			
	A1	NEW RESIDENT BALLOT VERIFIED AND ADDRESS UPDATED	2
	A5	REGISTRATION RECEIVED TOO LATE TO BE INCLUDED IN ROSTER	1
	A7	ID ADDRESS DOESN'T MATCH SIGNATURE ROSTER	1
		Total Yes	4
No			
	B10	YOU ARE NOT REGISTERED TO VOTE	7
	B12	YOU WERE NOT ELIGIBLE TO VOTE IN THIS ELECTION	2
	B17	CONDITIONAL PROVISIONAL - SUFFICIENT ID NOT PROVIDED BY DEADLINE	2
		Total No	11
		PRECINCT #0118 TOTAL	15



Me Mesa City

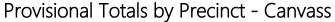
		PRECINCT #0147	
Counted	Reason Code	Description	Count
Yes			
	A1	NEW RESIDENT BALLOT VERIFIED AND ADDRESS UPDATED	1
	A5	REGISTRATION RECEIVED TOO LATE TO BE INCLUDED IN ROSTER	1
		Total Yes	2
No			
	B10	YOU ARE NOT REGISTERED TO VOTE	11
	B12	YOU WERE NOT ELIGIBLE TO VOTE IN THIS ELECTION	2
	B13	YOUR EARLY BALLOT WAS SENT. RETURNED AND COUNTED	3
		Total No	16
		PRECINCT #0147 TOTAL	18
Counted	Reason Code	PRECINCT #0154 Description	Count
Yes			
	A2	EARLY BALLOT REQUESTED AND NOT RETURNED	1
	A7	ID ADDRESS DOESN'T MATCH SIGNATURE ROSTER	2
		Total Yes	3
No			
	B10	YOU ARE NOT REGISTERED TO VOTE	8
	B12	YOU WERE NOT ELIGIBLE TO VOTE IN THIS ELECTION	3
	B13	YOUR EARLY BALLOT WAS SENT. RETURNED AND COUNTED	1
	B17	CONDITIONAL PROVISIONAL - SUFFICIENT ID NOT PROVIDED BY DEADLINE	1
		Total No	13

DRECINCT #01/7

MARICOPA COUNTY

Elections Department

PRECINCT #0154 TOTAL 16



Total Yes

Total No

Total No

Me Mesa City

Count

1

1

3

4 1

8

9

Count

2

1

3

3

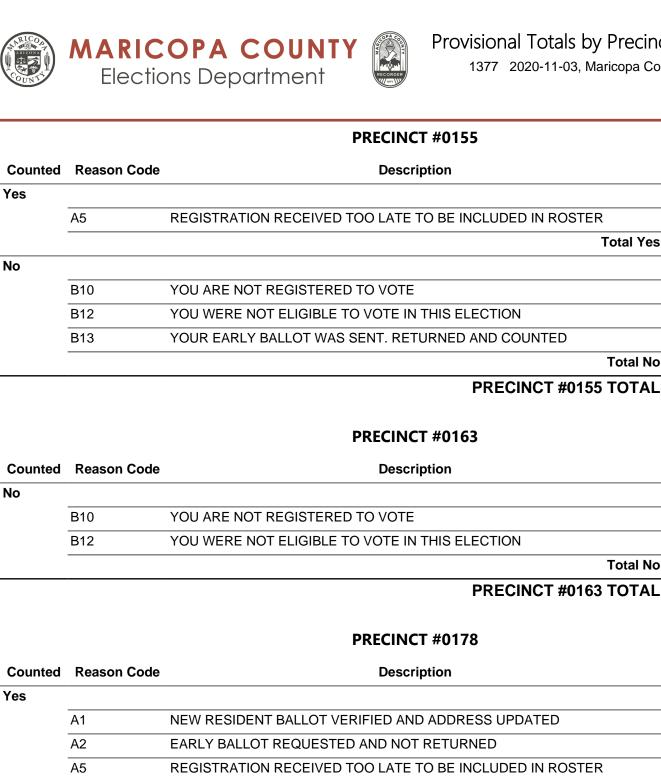
Count

2

4

3

1



ID ADDRESS DOESN'T MATCH SIGNATURE ROSTER

	Total Yes	10
YOU ARE NOT REGISTERED TO VOTE		8
YOU WERE NOT ELIGIBLE TO VOTE IN THIS ELECTION		5
	Total No	13

PRECINCT #0178 TOTAL	23
----------------------	----

A7

B10

B12

No



MARICOPA COUNTY Elections Department



1377 2020-11-03, Maricopa County, Nov 3 2020 General Election

Me Mesa City

		PRECINCT #0194	
Counted	Reason Code	Description	Count
Yes			
	A2	EARLY BALLOT REQUESTED AND NOT RETURNED	1
	A5	REGISTRATION RECEIVED TOO LATE TO BE INCLUDED IN ROSTER	2
	A7	ID ADDRESS DOESN'T MATCH SIGNATURE ROSTER	7
		Total Yes	10
No			
	B10	YOU ARE NOT REGISTERED TO VOTE	8
	B12	YOU WERE NOT ELIGIBLE TO VOTE IN THIS ELECTION	7
	B17	CONDITIONAL PROVISIONAL - SUFFICIENT ID NOT PROVIDED BY DEADLINE	1
		Total No	16
		PRECINCT #0194 TOTAL	26
Counted		PRECINCT #0203	
Yes	Reason Code	Description	Count
	Reason Code		Count
	Reason Code		
		Description	2
	A2	Description EARLY BALLOT REQUESTED AND NOT RETURNED	2
	A2 A5	Description EARLY BALLOT REQUESTED AND NOT RETURNED REGISTRATION RECEIVED TOO LATE TO BE INCLUDED IN ROSTER	2 3 4
No	A2 A5	Description EARLY BALLOT REQUESTED AND NOT RETURNED REGISTRATION RECEIVED TOO LATE TO BE INCLUDED IN ROSTER ID ADDRESS DOESN'T MATCH SIGNATURE ROSTER	2 3 4
No	A2 A5	Description EARLY BALLOT REQUESTED AND NOT RETURNED REGISTRATION RECEIVED TOO LATE TO BE INCLUDED IN ROSTER ID ADDRESS DOESN'T MATCH SIGNATURE ROSTER	2 3 4 9
No	A2 A5 A7	Description EARLY BALLOT REQUESTED AND NOT RETURNED REGISTRATION RECEIVED TOO LATE TO BE INCLUDED IN ROSTER ID ADDRESS DOESN'T MATCH SIGNATURE ROSTER Total Yes	2 3 4 9 5
No	A2 A5 A7 B10	Description EARLY BALLOT REQUESTED AND NOT RETURNED REGISTRATION RECEIVED TOO LATE TO BE INCLUDED IN ROSTER ID ADDRESS DOESN'T MATCH SIGNATURE ROSTER Total Yes YOU ARE NOT REGISTERED TO VOTE	2 3 4 9 5 3
No	A2 A5 A7 B10 B12	Description EARLY BALLOT REQUESTED AND NOT RETURNED REGISTRATION RECEIVED TOO LATE TO BE INCLUDED IN ROSTER ID ADDRESS DOESN'T MATCH SIGNATURE ROSTER YOU ARE NOT REGISTERED TO VOTE YOU WERE NOT ELIGIBLE TO VOTE IN THIS ELECTION	2 3 4 9 5 3 1
No	A2 A5 A7 B10 B12	Description EARLY BALLOT REQUESTED AND NOT RETURNED REGISTRATION RECEIVED TOO LATE TO BE INCLUDED IN ROSTER ID ADDRESS DOESN'T MATCH SIGNATURE ROSTER YOU ARE NOT REGISTERED TO VOTE YOU WERE NOT ELIGIBLE TO VOTE IN THIS ELECTION CONDITIONAL PROVISIONAL - SUFFICIENT ID NOT PROVIDED BY DEADLINE	Count 2 3 4 9 5 3 1 9 18



Me Mesa City

		PRECINCI #0210	
Counted	Reason Code	Description	Count
Yes			
	A5	REGISTRATION RECEIVED TOO LATE TO BE INCLUDED IN ROSTER	3
	A7	ID ADDRESS DOESN'T MATCH SIGNATURE ROSTER	4
		Total Yes	7
No			
	B10	YOU ARE NOT REGISTERED TO VOTE	8
	B12	YOU WERE NOT ELIGIBLE TO VOTE IN THIS ELECTION	5
		Total No	13
		PRECINCT #0210 TOTAL	20
		PRECINCT #0211	
Counted	Reason Code	Description	Count
Yes			
	A2	EARLY BALLOT REQUESTED AND NOT RETURNED	1
	A5	REGISTRATION RECEIVED TOO LATE TO BE INCLUDED IN ROSTER	1
	A7	ID ADDRESS DOESN'T MATCH SIGNATURE ROSTER	3
		Total Yes	5
No			
	B10	YOU ARE NOT REGISTERED TO VOTE	9
	B12	YOU WERE NOT ELIGIBLE TO VOTE IN THIS ELECTION	8
		Total No	17

DRECINCT #0210

MARICOPA COUNTY

Elections Department

PRECINCT #0211 TOTAL 22



Me Mesa City

		PRECINCT #0217		
Counted	Reason Code	Description		Count
Yes				
	A2	EARLY BALLOT REQUESTED AND NOT RETURNED		3
	A5	REGISTRATION RECEIVED TOO LATE TO BE INCLUDED IN R	OSTER	1
			Total Yes	4
No				
	B10	YOU ARE NOT REGISTERED TO VOTE		4
	B12	YOU WERE NOT ELIGIBLE TO VOTE IN THIS ELECTION		8
			Total No	12
		PRECINCT	#0217 TOTAL	16
		PRECINCT #0222		
Counted	Reason Code	Description		Count
Yes				
	A1	NEW RESIDENT BALLOT VERIFIED AND ADDRESS UPDATED		3
	A7	ID ADDRESS DOESN'T MATCH SIGNATURE ROSTER		4
			Total Yes	7
No				
	B10	YOU ARE NOT REGISTERED TO VOTE		8
	B12	YOU WERE NOT ELIGIBLE TO VOTE IN THIS ELECTION		8
			Total No	16

MARICOPA COUNTY

Elections Department

PRECINCT #0222 TOTAL

Provisional Totals by Precinct - Canvass

1377 2020-11-03, Maricopa County, Nov 3 2020 **General Election**

Me Mesa City

Counted	Reason Code	Description	Count
Yes			
	A1	NEW RESIDENT BALLOT VERIFIED AND ADDRESS UPDATED	1
	A5	REGISTRATION RECEIVED TOO LATE TO BE INCLUDED IN ROSTER	1
		Total Yes	2
No			
	B10	YOU ARE NOT REGISTERED TO VOTE	12
	B12	YOU WERE NOT ELIGIBLE TO VOTE IN THIS ELECTION	4
		Total No	16
		PRECINCT #0223 TOTAL	18
		PRECINCT #0226	
Counted	Reason Code	Description	Count
Yes			
	A1	NEW RESIDENT BALLOT VERIFIED AND ADDRESS UPDATED	2
	A2	EARLY BALLOT REQUESTED AND NOT RETURNED	5
	A5	REGISTRATION RECEIVED TOO LATE TO BE INCLUDED IN ROSTER	2
	A7	ID ADDRESS DOESN'T MATCH SIGNATURE ROSTER	10
		Total Yes	19
No			
	B10	YOU ARE NOT REGISTERED TO VOTE	14
	B12	YOU WERE NOT ELIGIBLE TO VOTE IN THIS ELECTION	4
	B17	CONDITIONAL PROVISIONAL - SUFFICIENT ID NOT PROVIDED BY DEADLINE	1
		Total No	19

PRECINCT #0223

PRECINCT #0226 TOTAL 38





MARICOPA COUNTY **Elections Department**





Me Mesa City

PRECINCT #0227

Counted	Reason Code	Description	Count
Yes			
	A1	NEW RESIDENT BALLOT VERIFIED AND ADDRESS UPDATED	4
	A2	EARLY BALLOT REQUESTED AND NOT RETURNED	3
	A5	REGISTRATION RECEIVED TOO LATE TO BE INCLUDED IN ROSTER	5
	A7	ID ADDRESS DOESN'T MATCH SIGNATURE ROSTER	8
		Total Yes	20
No			
	B10	YOU ARE NOT REGISTERED TO VOTE	27
	B12	YOU WERE NOT ELIGIBLE TO VOTE IN THIS ELECTION	20
	B17	CONDITIONAL PROVISIONAL - SUFFICIENT ID NOT PROVIDED BY DEADLINE	1
		Total No	48
		PRECINCT #0227 TOTAL	68

PRECINCT #0231

Counted	Reason Code	Description	Count
Yes			
	A1	NEW RESIDENT BALLOT VERIFIED AND ADDRESS UPDATED	1
	A2	EARLY BALLOT REQUESTED AND NOT RETURNED	4
	A5	REGISTRATION RECEIVED TOO LATE TO BE INCLUDED IN ROSTER	1
	A7	ID ADDRESS DOESN'T MATCH SIGNATURE ROSTER	2
		Total Yes	8
No			
	B10	YOU ARE NOT REGISTERED TO VOTE	9
	B12	YOU WERE NOT ELIGIBLE TO VOTE IN THIS ELECTION	3
	B17	CONDITIONAL PROVISIONAL - SUFFICIENT ID NOT PROVIDED BY DEADLINE	1

PRECINCT #0231 TOTAL 21

Total No

Provisional Totals by Precinct - Canvass

1377 2020-11-03, Maricopa County, Nov 3 2020 General Election

Me Mesa City

		PRECINCT #0232	
Counted	Reason Code	Description	Count
Yes			
	A2	EARLY BALLOT REQUESTED AND NOT RETURNED	1
	A5	REGISTRATION RECEIVED TOO LATE TO BE INCLUDED IN ROSTER	3
	A7	ID ADDRESS DOESN'T MATCH SIGNATURE ROSTER	4
		Total Yes	8
No			
	B10	YOU ARE NOT REGISTERED TO VOTE	24
	B12	YOU WERE NOT ELIGIBLE TO VOTE IN THIS ELECTION	10
		Total No	34
		PRECINCT #0232 TOTAL	42
Counted	Reason Code	Description	
Yes			Count
			Count
	A1	NEW RESIDENT BALLOT VERIFIED AND ADDRESS UPDATED	Count 1
	A1 A2	NEW RESIDENT BALLOT VERIFIED AND ADDRESS UPDATED EARLY BALLOT REQUESTED AND NOT RETURNED	
			1
	A2	EARLY BALLOT REQUESTED AND NOT RETURNED	1
	A2 A5	EARLY BALLOT REQUESTED AND NOT RETURNED REGISTRATION RECEIVED TOO LATE TO BE INCLUDED IN ROSTER	1 2 1
No	A2 A5	EARLY BALLOT REQUESTED AND NOT RETURNED REGISTRATION RECEIVED TOO LATE TO BE INCLUDED IN ROSTER ID ADDRESS DOESN'T MATCH SIGNATURE ROSTER	1 2 1 1
No	A2 A5	EARLY BALLOT REQUESTED AND NOT RETURNED REGISTRATION RECEIVED TOO LATE TO BE INCLUDED IN ROSTER ID ADDRESS DOESN'T MATCH SIGNATURE ROSTER	1 2 1 1
No	A2 A5 A7	EARLY BALLOT REQUESTED AND NOT RETURNED REGISTRATION RECEIVED TOO LATE TO BE INCLUDED IN ROSTER ID ADDRESS DOESN'T MATCH SIGNATURE ROSTER Total Yes	1 2 1 1 5
No	A2 A5 A7 B10	EARLY BALLOT REQUESTED AND NOT RETURNED REGISTRATION RECEIVED TOO LATE TO BE INCLUDED IN ROSTER ID ADDRESS DOESN'T MATCH SIGNATURE ROSTER Total Yes YOU ARE NOT REGISTERED TO VOTE	1 2 1 1 5 11







Me Mesa City

PRECINCT #0243

Counted	Reason Code	Description	Count
Yes			
	A1	NEW RESIDENT BALLOT VERIFIED AND ADDRESS UPDATED	2
	A2	EARLY BALLOT REQUESTED AND NOT RETURNED	1
	A5	REGISTRATION RECEIVED TOO LATE TO BE INCLUDED IN ROSTER	2
	A7	ID ADDRESS DOESN'T MATCH SIGNATURE ROSTER	4
		Total Yes	9
No			
	B10	YOU ARE NOT REGISTERED TO VOTE	6
	B12	YOU WERE NOT ELIGIBLE TO VOTE IN THIS ELECTION	3
	B13	YOUR EARLY BALLOT WAS SENT. RETURNED AND COUNTED	1
	B17	CONDITIONAL PROVISIONAL - SUFFICIENT ID NOT PROVIDED BY DEADLINE	1
		Total No	11
		PRECINCT #0243 TOTAL	20

PRECINCT #0252

Counted	Reason Code	Description	Count
Yes			
	A2	EARLY BALLOT REQUESTED AND NOT RETURNED	3
	A5	REGISTRATION RECEIVED TOO LATE TO BE INCLUDED IN ROSTER	3
	A7	ID ADDRESS DOESN'T MATCH SIGNATURE ROSTER	3
		Total Yes	9
No			
	B10	YOU ARE NOT REGISTERED TO VOTE	10
	B12	YOU WERE NOT ELIGIBLE TO VOTE IN THIS ELECTION	2
	B17	CONDITIONAL PROVISIONAL - SUFFICIENT ID NOT PROVIDED BY DEADLINE	1

Total No PRECINCT #0252 TOTAL

13

H COS

MARICOPA COUNTY Elections Department



1377 2020-11-03, Maricopa County, Nov 3 2020 General Election

Me Mesa City

		PRECINCT #0262	
Counted	Reason Code	Description	Count
Yes			
	A1	NEW RESIDENT BALLOT VERIFIED AND ADDRESS UPDATED	1
	A5	REGISTRATION RECEIVED TOO LATE TO BE INCLUDED IN ROSTER	1
	A7	ID ADDRESS DOESN'T MATCH SIGNATURE ROSTER	2
		Total Yes	4
No			
	B10	YOU ARE NOT REGISTERED TO VOTE	10
	B12	YOU WERE NOT ELIGIBLE TO VOTE IN THIS ELECTION	4
		Total No	14
		PRECINCT #0262 TOTAL	18
Counted	Reason Code	Description	Count
	Reason Code	Description	Count
Yes	A1	NEW RESIDENT BALLOT VERIFIED AND ADDRESS UPDATED	7
	A1 A2	EARLY BALLOT REQUESTED AND NOT RETURNED	7
	A2 A5	REGISTRATION RECEIVED TOO LATE TO BE INCLUDED IN ROSTER	5
	A3 	ID ADDRESS DOESN'T MATCH SIGNATURE ROSTER	5
	A/	Total Yes	
No			20
	B10	YOU ARE NOT REGISTERED TO VOTE	23
	B10 B12	YOU WERE NOT ELIGIBLE TO VOTE IN THIS ELECTION	12
	B12 B17	CONDITIONAL PROVISIONAL - SUFFICIENT ID NOT PROVIDED BY DEADLINE	12
		Total No	36
		PRECINCT #0265 TOTAL	56
		FRECINCT #0203 TOTAL	50





Me Mesa City

		PRECINCT #0275	
Counted	Reason Code	Description	Count
Yes			
	A1	NEW RESIDENT BALLOT VERIFIED AND ADDRESS UPDATED	1
	A2	EARLY BALLOT REQUESTED AND NOT RETURNED	2
	A7	ID ADDRESS DOESN'T MATCH SIGNATURE ROSTER	8
		Total Yes	11
No			
	B10	YOU ARE NOT REGISTERED TO VOTE	15
	B12	YOU WERE NOT ELIGIBLE TO VOTE IN THIS ELECTION	8
	B17	CONDITIONAL PROVISIONAL - SUFFICIENT ID NOT PROVIDED BY DEADLINE	1
		Total No	24
		PRECINCT #0275 TOTAL	35
Counted	Reason Code	PRECINCT #0279	35 Count
Counted Yes	Reason Code		
	Reason Code	PRECINCT #0279	
		PRECINCT #0279 Description	Count
	A1	PRECINCT #0279 Description NEW RESIDENT BALLOT VERIFIED AND ADDRESS UPDATED	Count 1
	A1 A2	PRECINCT #0279 Description NEW RESIDENT BALLOT VERIFIED AND ADDRESS UPDATED EARLY BALLOT REQUESTED AND NOT RETURNED	Count 1
	A1 A2	PRECINCT #0279 Description NEW RESIDENT BALLOT VERIFIED AND ADDRESS UPDATED EARLY BALLOT REQUESTED AND NOT RETURNED ID ADDRESS DOESN'T MATCH SIGNATURE ROSTER	Count 1 1 2
Yes	A1 A2	PRECINCT #0279 Description NEW RESIDENT BALLOT VERIFIED AND ADDRESS UPDATED EARLY BALLOT REQUESTED AND NOT RETURNED ID ADDRESS DOESN'T MATCH SIGNATURE ROSTER	Count 1 1 2
Yes	A1 A2 A7	PRECINCT #0279 Description NEW RESIDENT BALLOT VERIFIED AND ADDRESS UPDATED EARLY BALLOT REQUESTED AND NOT RETURNED ID ADDRESS DOESN'T MATCH SIGNATURE ROSTER Total Yes	Count 1 1 2 4
Yes	A1 A2 A7 B10	PRECINCT #0279 Description NEW RESIDENT BALLOT VERIFIED AND ADDRESS UPDATED EARLY BALLOT REQUESTED AND NOT RETURNED ID ADDRESS DOESN'T MATCH SIGNATURE ROSTER Total Yes YOU ARE NOT REGISTERED TO VOTE	Count 1 1 2 4
Yes	A1 A2 A7 B10 B12	PRECINCT #0279 Description NEW RESIDENT BALLOT VERIFIED AND ADDRESS UPDATED EARLY BALLOT REQUESTED AND NOT RETURNED ID ADDRESS DOESN'T MATCH SIGNATURE ROSTER YOU ARE NOT REGISTERED TO VOTE YOU WERE NOT ELIGIBLE TO VOTE IN THIS ELECTION	Count 1 1 2 4 4 7

PRECINCT #0279 TOTAL 17





Me Mesa City

		PRECINCT #0281	
Counted	Reason Code	Description	Count
Yes			
	A1	NEW RESIDENT BALLOT VERIFIED AND ADDRESS UPDATED	1
	A2	EARLY BALLOT REQUESTED AND NOT RETURNED	2
	A5	REGISTRATION RECEIVED TOO LATE TO BE INCLUDED IN ROSTER	3
	A7	ID ADDRESS DOESN'T MATCH SIGNATURE ROSTER	7
		Total Yes	13
No			
	B10	YOU ARE NOT REGISTERED TO VOTE	12
	B12	YOU WERE NOT ELIGIBLE TO VOTE IN THIS ELECTION	8
		Total No	20
		PRECINCT #0281 TOTAL	33
		PRECINCT #0287	
Counted	Reason Code	Description	Count
Yes			
	A5	REGISTRATION RECEIVED TOO LATE TO BE INCLUDED IN ROSTER	1
	A5 A7	REGISTRATION RECEIVED TOO LATE TO BE INCLUDED IN ROSTER ID ADDRESS DOESN'T MATCH SIGNATURE ROSTER	1
			1
No		ID ADDRESS DOESN'T MATCH SIGNATURE ROSTER	1
No		ID ADDRESS DOESN'T MATCH SIGNATURE ROSTER	1
No	A7	ID ADDRESS DOESN'T MATCH SIGNATURE ROSTER Total Yes	1
No	A7 B10	ID ADDRESS DOESN'T MATCH SIGNATURE ROSTER Total Yes YOU ARE NOT REGISTERED TO VOTE	1 2 11

Provisional Totals by Precinct - Canvass

1377 2020-11-03, Maricopa County, Nov 3 2020 General Election

Me Mesa City

		PRECINCT #0289	
Counted	Reason Code	Description	Coun
Yes			
	A7	ID ADDRESS DOESN'T MATCH SIGNATURE ROSTER	4
		Total Yes	4
No			
	B10	YOU ARE NOT REGISTERED TO VOTE	9
		Total No	9
		PRECINCT #0289 TOTAL	13
		PRECINCT #0294	
Counted	Reason Code	Description	Count
Yes			
	A7	ID ADDRESS DOESN'T MATCH SIGNATURE ROSTER	1
		Total Yes	1
		PRECINCT #0294 TOTAL	1
		PRECINCT #0296	
Counted	Reason Code	Description	Count
Yes			
	A1	NEW RESIDENT BALLOT VERIFIED AND ADDRESS UPDATED	3
	A6	NAME CHANGE	1
	A7	ID ADDRESS DOESN'T MATCH SIGNATURE ROSTER	1
		Total Yes	5
No			
	B10	YOU ARE NOT REGISTERED TO VOTE	14
	B12	YOU WERE NOT ELIGIBLE TO VOTE IN THIS ELECTION	7
		Total No	21
		PRECINCT #0296 TOTAL	26

MARICOPA COUNTY

Elections Department



Me Mesa City



		PRECINCT #0298	
Counted	Reason Code	Description	Count
Yes			
	A5	REGISTRATION RECEIVED TOO LATE TO BE INCLUDED IN ROSTER	1
		Total Yes	1
No			
	B10	YOU ARE NOT REGISTERED TO VOTE	4
	B12	YOU WERE NOT ELIGIBLE TO VOTE IN THIS ELECTION	2
		Total No	6
		PRECINCT #0298 TOTAL	7
		PRECINCT #0307	
Counted	Reason Code	Description	Count
Yes			
	A1	NEW RESIDENT BALLOT VERIFIED AND ADDRESS UPDATED	3
	A2	EARLY BALLOT REQUESTED AND NOT RETURNED	1

		PRECINCT #0307 TOTAL	27
_		Total No	19
	B17	CONDITIONAL PROVISIONAL - SUFFICIENT ID NOT PROVIDED BY DEADLINE	1
	B13	YOUR EARLY BALLOT WAS SENT. RETURNED AND COUNTED	1
	B12	YOU WERE NOT ELIGIBLE TO VOTE IN THIS ELECTION	6
	B10	YOU ARE NOT REGISTERED TO VOTE	11
No			
		Total Yes	8
	A7	ID ADDRESS DOESN'T MATCH SIGNATURE ROSTER	2
	A5	REGISTRATION RECEIVED TOO LATE TO BE INCLUDED IN ROSTER	2
	AZ	EARLY BALLOT REQUESTED AND NOT RETURNED	1





Me Mesa City

PRECINCT #0324

Counted	Reason Code	Description	Count
Yes			
	A1	NEW RESIDENT BALLOT VERIFIED AND ADDRESS UPDATED	1
	A2	EARLY BALLOT REQUESTED AND NOT RETURNED	1
	A5	REGISTRATION RECEIVED TOO LATE TO BE INCLUDED IN ROSTER	6
	A7	ID ADDRESS DOESN'T MATCH SIGNATURE ROSTER	4
		Total Yes	12
No			
	B10	YOU ARE NOT REGISTERED TO VOTE	34
	B12	YOU WERE NOT ELIGIBLE TO VOTE IN THIS ELECTION	15
	B13	YOUR EARLY BALLOT WAS SENT. RETURNED AND COUNTED	2
	B17	CONDITIONAL PROVISIONAL - SUFFICIENT ID NOT PROVIDED BY DEADLINE	3
		Total No	54
		PRECINCT #0324 TOTAL	66

PRECINCT #0324 TOTAL

PRECINCT #0346

Counted	Reason Code	Description	Count
Yes			
	A1	NEW RESIDENT BALLOT VERIFIED AND ADDRESS UPDATED	3
	A2	EARLY BALLOT REQUESTED AND NOT RETURNED	2
	A5	REGISTRATION RECEIVED TOO LATE TO BE INCLUDED IN ROSTER	11
	A6	NAME CHANGE	1
	A7	ID ADDRESS DOESN'T MATCH SIGNATURE ROSTER	8
		Total Yes	25
No			
	B10	YOU ARE NOT REGISTERED TO VOTE	29
	B12	YOU WERE NOT ELIGIBLE TO VOTE IN THIS ELECTION	10
	B17	CONDITIONAL PROVISIONAL - SUFFICIENT ID NOT PROVIDED BY DEADLINE	1

Total No

40

Provisional Totals by Precinct - Canvass

1377 2020-11-03, Maricopa County, Nov 3 2020 General Election

Me Mesa City

COUNT

MARICOPA COUNTY Elections Department



PRECINCT #0359

Counted	Reason Code	Description		Count
Yes				
	A1	NEW RESIDENT BALLOT VERIFIED AND ADDRESS UPDATED		1
	A5	REGISTRATION RECEIVED TOO LATE TO BE INCLUDED IN RO	OSTER	3
	A7	ID ADDRESS DOESN'T MATCH SIGNATURE ROSTER		4
			Total Yes	8
No				
	B10	YOU ARE NOT REGISTERED TO VOTE		4
	B12	YOU WERE NOT ELIGIBLE TO VOTE IN THIS ELECTION		4
			Total No	8
		PRECINCT #0359 TOTAL		
		PRECINCT	#0359 TOTAL	16
		PRECINCT	#0359 TOTAL	16
		PRECINCT # PRECINCT #0365	#0359 TOTAL	16
Counted	Reason Code		#0359 TOTAL	16 Count
Counted Yes	Reason Code	PRECINCT #0365	#0359 TOTAL	-
	Reason Code	PRECINCT #0365		-
		PRECINCT #0365 Description		Count
	A5	PRECINCT #0365 Description REGISTRATION RECEIVED TOO LATE TO BE INCLUDED IN RO		Count 1
	A5	PRECINCT #0365 Description REGISTRATION RECEIVED TOO LATE TO BE INCLUDED IN RO	OSTER	Count 1 1
Yes	A5	PRECINCT #0365 Description REGISTRATION RECEIVED TOO LATE TO BE INCLUDED IN RO	OSTER	Count 1 1
Yes	A5 A7	PRECINCT #0365 Description REGISTRATION RECEIVED TOO LATE TO BE INCLUDED IN RO ID ADDRESS DOESN'T MATCH SIGNATURE ROSTER	OSTER	Count 1 1 2

PRECINCT #0365 TOTAL 16



Me Mesa City

	PRECINCT #0372			
Counted	Reason Code	Description		Count
Yes				
	A5	REGISTRATION RECEIVED TOO LATE TO BE INCLUDED IN ROST	ER	1
	A7	ID ADDRESS DOESN'T MATCH SIGNATURE ROSTER		4
			Total Yes	5
No				
	B10	YOU ARE NOT REGISTERED TO VOTE		8
	B12	YOU WERE NOT ELIGIBLE TO VOTE IN THIS ELECTION		7
			Total No	15
		PRECINCT #03	72 TOTAL	20
		PRECINCT #0379		
Counted	Reason Code	Description		Count
Yes				
	A2	EARLY BALLOT REQUESTED AND NOT RETURNED		2
	A5	REGISTRATION RECEIVED TOO LATE TO BE INCLUDED IN ROST	ER	2
	A7	ID ADDRESS DOESN'T MATCH SIGNATURE ROSTER		4
			Total Yes	8
No				
	B10	YOU ARE NOT REGISTERED TO VOTE		3
	B12	YOU WERE NOT ELIGIBLE TO VOTE IN THIS ELECTION		1
			Total No	4

MARICOPA COUNTY

Elections Department

PRECINCT #0379 TOTAL 12





PRECINCT #0383 TOTAL

1377 2020-11-03, Maricopa County, Nov 3 2020 **General Election**

Me Mesa City

		PRECINCT #0381	
Counted	Reason Code	Description	Count
Yes			
	A1	NEW RESIDENT BALLOT VERIFIED AND ADDRESS UPDATED	2
	A2	EARLY BALLOT REQUESTED AND NOT RETURNED	2
	A5	REGISTRATION RECEIVED TOO LATE TO BE INCLUDED IN ROSTER	3
	A7	ID ADDRESS DOESN'T MATCH SIGNATURE ROSTER	1
		Total Yes	8
No			
	B10	YOU ARE NOT REGISTERED TO VOTE	11
	B12	YOU WERE NOT ELIGIBLE TO VOTE IN THIS ELECTION	4
	B17	CONDITIONAL PROVISIONAL - SUFFICIENT ID NOT PROVIDED BY DEADLINE	1
		Total No	16
		PRECINCT #0381 TOTAL	24

PRECINCT #0383

Counted	Reason Code	Description	Count
Yes			
	A1	NEW RESIDENT BALLOT VERIFIED AND ADDRESS UPDATED	1
	A2	EARLY BALLOT REQUESTED AND NOT RETURNED	2
	A5	REGISTRATION RECEIVED TOO LATE TO BE INCLUDED IN ROSTER	1
	A7	ID ADDRESS DOESN'T MATCH SIGNATURE ROSTER	2
		Total Yes	6
No			
	B10	YOU ARE NOT REGISTERED TO VOTE	11
	B12	YOU WERE NOT ELIGIBLE TO VOTE IN THIS ELECTION	6
	B13	YOUR EARLY BALLOT WAS SENT. RETURNED AND COUNTED	1
		Total No	18



Total No

PRECINCT #0409 TOTAL

Me Mesa City

Count

3 3

2 3 5



	PRECINCT #0409	
Reason Code	Description	
A7	ID ADDRESS DOESN'T MATCH SIGNATURE ROSTER	
		Total Yes
B10	YOU ARE NOT REGISTERED TO VOTE	
B12	YOU WERE NOT ELIGIBLE TO VOTE IN THIS ELECTION	
	A7 B10	Reason Code Description A7 ID ADDRESS DOESN'T MATCH SIGNATURE ROSTER B10 YOU ARE NOT REGISTERED TO VOTE

PR	ECI	NCT	#04	17

Counted	Reason Code	Description	Count
Yes			
	A5	REGISTRATION RECEIVED TOO LATE TO BE INCLUDED IN ROSTER	1
	A7	ID ADDRESS DOESN'T MATCH SIGNATURE ROSTER	1
		Total Yes	2
No			
	B10	YOU ARE NOT REGISTERED TO VOTE	3
		Total No	3
		PRECINCT #0417 TOTAL	5





Me Mesa City

PRECINCT #0418

Counted	Reason Code	Description	Count
Yes			
	A1	NEW RESIDENT BALLOT VERIFIED AND ADDRESS UPDATED	2
	A3	OFFICE ERROR OCCURRED VERIFIED AND CORRECTED	1
	A5	REGISTRATION RECEIVED TOO LATE TO BE INCLUDED IN ROSTER	3
	A7	ID ADDRESS DOESN'T MATCH SIGNATURE ROSTER	3
		Total Yes	9
No			
	B10	YOU ARE NOT REGISTERED TO VOTE	11
	B12	YOU WERE NOT ELIGIBLE TO VOTE IN THIS ELECTION	4
	B17	CONDITIONAL PROVISIONAL - SUFFICIENT ID NOT PROVIDED BY DEADLINE	1
		Total No	16
		PRECINCT #0418 TOTAL	25

PRECINCT #0419

Counted	Reason Code	Description	Count
Yes			
	A1	NEW RESIDENT BALLOT VERIFIED AND ADDRESS UPDATED	3
	A2	EARLY BALLOT REQUESTED AND NOT RETURNED	1
	A5	REGISTRATION RECEIVED TOO LATE TO BE INCLUDED IN ROSTER	2
	A7	ID ADDRESS DOESN'T MATCH SIGNATURE ROSTER	5
		Total Yes	11
No			
	B10	YOU ARE NOT REGISTERED TO VOTE	9
	B12	YOU WERE NOT ELIGIBLE TO VOTE IN THIS ELECTION	9
		Total No	18

PRECINCT #0419 TOTAL 29



1377 2020-11-03, Maricopa County, Nov 3 2020 General Election

		PRECINCT #0450	
Counted	Reason Code	Description	Count
Yes			
	A1	NEW RESIDENT BALLOT VERIFIED AND ADDRESS UPDATED	2
	A5	REGISTRATION RECEIVED TOO LATE TO BE INCLUDED IN ROSTER	4
	A7	ID ADDRESS DOESN'T MATCH SIGNATURE ROSTER	1
		Total Yes	7
No			
	B10	YOU ARE NOT REGISTERED TO VOTE	9
	B12	YOU WERE NOT ELIGIBLE TO VOTE IN THIS ELECTION	6
		Total No	15
		PRECINCT #0450 TOTAL	22
		PRECINCT #0455	
	Reason Code	PRECINCT #0455 Description	Count
Counted Yes		Description	
	A1	Description NEW RESIDENT BALLOT VERIFIED AND ADDRESS UPDATED	1
	A1 A2	Description Description NEW RESIDENT BALLOT VERIFIED AND ADDRESS UPDATED EARLY BALLOT REQUESTED AND NOT RETURNED	1
	A1 A2 A5	Description NEW RESIDENT BALLOT VERIFIED AND ADDRESS UPDATED EARLY BALLOT REQUESTED AND NOT RETURNED REGISTRATION RECEIVED TOO LATE TO BE INCLUDED IN ROSTER	1
	A1 A2	Description NEW RESIDENT BALLOT VERIFIED AND ADDRESS UPDATED EARLY BALLOT REQUESTED AND NOT RETURNED REGISTRATION RECEIVED TOO LATE TO BE INCLUDED IN ROSTER ID ADDRESS DOESN'T MATCH SIGNATURE ROSTER	1 1 4 3
	A1 A2 A5	Description NEW RESIDENT BALLOT VERIFIED AND ADDRESS UPDATED EARLY BALLOT REQUESTED AND NOT RETURNED REGISTRATION RECEIVED TOO LATE TO BE INCLUDED IN ROSTER	1
Yes	A1 A2 A5	Description NEW RESIDENT BALLOT VERIFIED AND ADDRESS UPDATED EARLY BALLOT REQUESTED AND NOT RETURNED REGISTRATION RECEIVED TOO LATE TO BE INCLUDED IN ROSTER ID ADDRESS DOESN'T MATCH SIGNATURE ROSTER	1 1 4 3
Yes	A1 A2 A5 A7	Description NEW RESIDENT BALLOT VERIFIED AND ADDRESS UPDATED EARLY BALLOT REQUESTED AND NOT RETURNED REGISTRATION RECEIVED TOO LATE TO BE INCLUDED IN ROSTER ID ADDRESS DOESN'T MATCH SIGNATURE ROSTER Total Yes	1 1 4 3 9
Yes	A1 A2 A5 A7 B10	Description NEW RESIDENT BALLOT VERIFIED AND ADDRESS UPDATED EARLY BALLOT REQUESTED AND NOT RETURNED EARLY BALLOT REQUESTED TOO LATE TO BE INCLUDED IN ROSTER ID ADDRESS DOESN'T MATCH SIGNATURE ROSTER Total Yes YOU ARE NOT REGISTERED TO VOTE	1 1 4 3 9 10
Yes	A1 A2 A5 A7 B10 B12	Description NEW RESIDENT BALLOT VERIFIED AND ADDRESS UPDATED EARLY BALLOT REQUESTED AND NOT RETURNED EARLY BALLOT RECEIVED TOO LATE TO BE INCLUDED IN ROSTER ID ADDRESS DOESN'T MATCH SIGNATURE ROSTER YOU ARE NOT REGISTERED TO VOTE YOU WERE NOT ELIGIBLE TO VOTE IN THIS ELECTION	1 1 4 3 9 10 2
Yes	A1 A2 A5 A7 B10 B12 B13	Description NEW RESIDENT BALLOT VERIFIED AND ADDRESS UPDATED EARLY BALLOT REQUESTED AND NOT RETURNED REGISTRATION RECEIVED TOO LATE TO BE INCLUDED IN ROSTER ID ADDRESS DOESN'T MATCH SIGNATURE ROSTER YOU ARE NOT REGISTERED TO VOTE YOU WERE NOT ELIGIBLE TO VOTE IN THIS ELECTION YOUR EARLY BALLOT WAS SENT. RETURNED AND COUNTED	1 1 4 3 9 10 2 1

1377 2020-11-03, Maricopa County, Nov 3 2020 General Election

Me Mesa City

OUNT

MARICOPA COUNTY Elections Department



PRECINCT #0457

Counted	Reason Code	Description	Count
Yes			
	A2	EARLY BALLOT REQUESTED AND NOT RETURNED	2
	A5	REGISTRATION RECEIVED TOO LATE TO BE INCLUDED IN ROSTER	2
	A7	ID ADDRESS DOESN'T MATCH SIGNATURE ROSTER	2
		Total Yes	6
No			
	B10	YOU ARE NOT REGISTERED TO VOTE	14
	B12	YOU WERE NOT ELIGIBLE TO VOTE IN THIS ELECTION	13
		Total No	27
		PRECINCT #0457 TOTAL	33
		PRECINCT #0467	
Counted	Reason Code	Description	Count
Yes			
	A5	REGISTRATION RECEIVED TOO LATE TO BE INCLUDED IN ROSTER	2
	A7	ID ADDRESS DOESN'T MATCH SIGNATURE ROSTER	2
		Total Yes	4
No			
	B10	YOU ARE NOT REGISTERED TO VOTE	10
	B12	YOU WERE NOT ELIGIBLE TO VOTE IN THIS ELECTION	6
		Total No	16
			20

PRECINCT #0467 TOTAL20

1377 2020-11-03, Maricopa County, Nov 3 2020 General Election

Me Mesa City

MARICOPA COUNTY Elections Department



PRECINCT #0468

Counted	Reason Code	Description	Count
Yes			
	A1	NEW RESIDENT BALLOT VERIFIED AND ADDRESS UPDATED	1
	A5	REGISTRATION RECEIVED TOO LATE TO BE INCLUDED IN ROSTER	1
	A7	ID ADDRESS DOESN'T MATCH SIGNATURE ROSTER	5
		Total Yes	7
No			
	B10	YOU ARE NOT REGISTERED TO VOTE	5
	B12	YOU WERE NOT ELIGIBLE TO VOTE IN THIS ELECTION	2
		Total No	7
		PRECINCT #0468 TOTAL	14
		PRECINCT #0471	
Counted	Reason Code	Description	Count
Yes			
	A1	NEW RESIDENT BALLOT VERIFIED AND ADDRESS UPDATED	2
		Total Yes	2
No			
	B10	YOU ARE NOT REGISTERED TO VOTE	2
	B12	YOU WERE NOT ELIGIBLE TO VOTE IN THIS ELECTION	1
	B17	CONDITIONAL PROVISIONAL - SUFFICIENT ID NOT PROVIDED BY DEADLINE	1
		Total No	4
		l otal No	4

PRECINCT #0471 TOTAL





Me Mesa City

PRECINCT #0488

Counted	Reason Code	Description	Count
Yes			
	A1	NEW RESIDENT BALLOT VERIFIED AND ADDRESS UPDATED	1
	A2	EARLY BALLOT REQUESTED AND NOT RETURNED	3
	A3	OFFICE ERROR OCCURRED VERIFIED AND CORRECTED	1
	A5	REGISTRATION RECEIVED TOO LATE TO BE INCLUDED IN ROSTER	5
	A7	ID ADDRESS DOESN'T MATCH SIGNATURE ROSTER	2
		Total Yes	12
No			
	P10		12

	PRECINCT #0488 TOTAL	33
	Total No	21
B13	YOUR EARLY BALLOT WAS SENT. RETURNED AND COUNTED	1
B12	YOU WERE NOT ELIGIBLE TO VOTE IN THIS ELECTION	7
B10	YOU ARE NOT REGISTERED TO VOTE	13

PRECINCT #0496

Counted	Reason Code	Description	Count
Yes			
	A2	EARLY BALLOT REQUESTED AND NOT RETURNED	1
	A5	REGISTRATION RECEIVED TOO LATE TO BE INCLUDED IN ROSTER	3
		Total Yes	4
No			
	B10	YOU ARE NOT REGISTERED TO VOTE	11
	B12	YOU WERE NOT ELIGIBLE TO VOTE IN THIS ELECTION	2
	B17	CONDITIONAL PROVISIONAL - SUFFICIENT ID NOT PROVIDED BY DEADLINE	1
		Total No	14
		PRECINCT #0496 TOTAL	18





Me Mesa City

		PRECINCT #0503	
Counted	Reason Code	Description	Count
Yes			
	A1	NEW RESIDENT BALLOT VERIFIED AND ADDRESS UPDATED	2
	A2	EARLY BALLOT REQUESTED AND NOT RETURNED	3
	A5	REGISTRATION RECEIVED TOO LATE TO BE INCLUDED IN ROSTER	8
	A7	ID ADDRESS DOESN'T MATCH SIGNATURE ROSTER	3
		Total Yes	16
No			
	B10	YOU ARE NOT REGISTERED TO VOTE	27
	B12	YOU WERE NOT ELIGIBLE TO VOTE IN THIS ELECTION	6
	B17	CONDITIONAL PROVISIONAL - SUFFICIENT ID NOT PROVIDED BY DEADLINE	2
		Total No	35
		PRECINCT #0503 TOTAL	51
		PRECINCT #0516	
Counted	Reason Code	Description	Count
Yes			
	A5	REGISTRATION RECEIVED TOO LATE TO BE INCLUDED IN ROSTER	1
	A7	ID ADDRESS DOESN'T MATCH SIGNATURE ROSTER	3
		Total Yes	4
No			
	B10	YOU ARE NOT REGISTERED TO VOTE	6
	B12	YOU WERE NOT ELIGIBLE TO VOTE IN THIS ELECTION	2
		Total No	8

PRECINCT #0516 TOTAL 12





1377 2020-11-03, Maricopa County, Nov 3 2020 General Election

		PRECINCT #0517	
Counted	Reason Code	Description	Coun
Yes			
	A1	NEW RESIDENT BALLOT VERIFIED AND ADDRESS UPDATED	4
	A5	REGISTRATION RECEIVED TOO LATE TO BE INCLUDED IN ROSTER	2
	A7	ID ADDRESS DOESN'T MATCH SIGNATURE ROSTER	3
		Total Yes	9
No			
	B10	YOU ARE NOT REGISTERED TO VOTE	18
	B12	YOU WERE NOT ELIGIBLE TO VOTE IN THIS ELECTION	7
	B13	YOUR EARLY BALLOT WAS SENT. RETURNED AND COUNTED	1
			26
		Total No PRECINCT #0517 TOTAL	
			26 35
Counted	Reason Code	PRECINCT #0517 TOTAL	
Counted Yes	Reason Code	PRECINCT #0517 TOTAL PRECINCT #0529	35
	Reason Code	PRECINCT #0517 TOTAL PRECINCT #0529	35
		PRECINCT #0517 TOTAL PRECINCT #0529 Description	35 Count
	A2	PRECINCT #0517 TOTAL PRECINCT #0529 Description EARLY BALLOT REQUESTED AND NOT RETURNED	35 Count
	A2 A5	PRECINCT #0517 TOTAL PRECINCT #0529 Description EARLY BALLOT REQUESTED AND NOT RETURNED REGISTRATION RECEIVED TOO LATE TO BE INCLUDED IN ROSTER	35 Count 1 1
	A2 A5	PRECINCT #0517 TOTAL PRECINCT #0529 Description EARLY BALLOT REQUESTED AND NOT RETURNED REGISTRATION RECEIVED TOO LATE TO BE INCLUDED IN ROSTER ID ADDRESS DOESN'T MATCH SIGNATURE ROSTER	35 Count 1 3
Yes	A2 A5	PRECINCT #0517 TOTAL PRECINCT #0529 Description EARLY BALLOT REQUESTED AND NOT RETURNED REGISTRATION RECEIVED TOO LATE TO BE INCLUDED IN ROSTER ID ADDRESS DOESN'T MATCH SIGNATURE ROSTER	35 Count 1 3
Yes	A2 A5 A7	PRECINCT #0517 TOTAL PRECINCT #0529 Description EARLY BALLOT REQUESTED AND NOT RETURNED REGISTRATION RECEIVED TOO LATE TO BE INCLUDED IN ROSTER ID ADDRESS DOESN'T MATCH SIGNATURE ROSTER Total Yes	35 Count 1 3 5
Yes	A2 A5 A7 B10	PRECINCT #0517 TOTAL PRECINCT #0529 Description EARLY BALLOT REQUESTED AND NOT RETURNED REGISTRATION RECEIVED TOO LATE TO BE INCLUDED IN ROSTER ID ADDRESS DOESN'T MATCH SIGNATURE ROSTER Total Yes YOU ARE NOT REGISTERED TO VOTE	35 Count 1 3 5 3

1377 2020-11-03, Maricopa County, Nov 3 2020 General Election

Me Mesa City

|--|

MARICOPA COUNTY **Elections Department**



PRECINCT #0532

Counted	Reason Code	Description	Count
Yes			
	A1	NEW RESIDENT BALLOT VERIFIED AND ADDRESS UPDATED	2
	A5	REGISTRATION RECEIVED TOO LATE TO BE INCLUDED IN ROSTER	1
	A7	ID ADDRESS DOESN'T MATCH SIGNATURE ROSTER	1
		Total Yes	4
No			
	B10	YOU ARE NOT REGISTERED TO VOTE	5
	B12	YOU WERE NOT ELIGIBLE TO VOTE IN THIS ELECTION	3
		Total No	8
		PRECINCT #0532 TOTAL	12
Counted	Reason Code	Description	Count
Yes	Reason Code	Description	Count
163	A1	NEW RESIDENT BALLOT VERIFIED AND ADDRESS UPDATED	2
	A5	REGISTRATION RECEIVED TOO LATE TO BE INCLUDED IN ROSTER	4
	A7	ID ADDRESS DOESN'T MATCH SIGNATURE ROSTER	3
		Total Yes	9
No			
	B10	YOU ARE NOT REGISTERED TO VOTE	13
	B10 B12	YOU ARE NOT REGISTERED TO VOTE YOU WERE NOT ELIGIBLE TO VOTE IN THIS ELECTION	13
	B12	YOU WERE NOT ELIGIBLE TO VOTE IN THIS ELECTION	10
	B12 B13	YOU WERE NOT ELIGIBLE TO VOTE IN THIS ELECTION YOUR EARLY BALLOT WAS SENT. RETURNED AND COUNTED	10 2

PRECINCT #0543 TOTAL





1377 2020-11-03, Maricopa County, Nov 3 2020 General Election

		PRECINCT #0566	
Counted	Reason Code	Description	Count
Yes			
	A1	NEW RESIDENT BALLOT VERIFIED AND ADDRESS UPDATED	3
	A5	REGISTRATION RECEIVED TOO LATE TO BE INCLUDED IN ROSTER	7
	A7	ID ADDRESS DOESN'T MATCH SIGNATURE ROSTER	8
		Total Yes	18
No			
	B10	YOU ARE NOT REGISTERED TO VOTE	20
	B12	YOU WERE NOT ELIGIBLE TO VOTE IN THIS ELECTION	7
	B13	YOUR EARLY BALLOT WAS SENT. RETURNED AND COUNTED	3
	B17	CONDITIONAL PROVISIONAL - SUFFICIENT ID NOT PROVIDED BY DEADLINE	2
		Total No	32
		PRECINCT #0566 TOTAL	50
		PRECINCT #0568	
Counted	Reason Code	Description	Count
Yes			
	A1	NEW RESIDENT BALLOT VERIFIED AND ADDRESS UPDATED	1
	A1	NEW RESIDENT BALLOT VERIFIED AND ADDRESS UPDATED Total Yes	1
No	A1		1
No	A1 B12		1 1 1
No		Total Yes	
No		Total Yes YOU WERE NOT ELIGIBLE TO VOTE IN THIS ELECTION	1
No		Total Yes YOU WERE NOT ELIGIBLE TO VOTE IN THIS ELECTION Total No	1
	B12	Total Yes YOU WERE NOT ELIGIBLE TO VOTE IN THIS ELECTION Total No PRECINCT #0568 TOTAL PRECINCT #0634	1 1 2
		Total Yes YOU WERE NOT ELIGIBLE TO VOTE IN THIS ELECTION Total No PRECINCT #0568 TOTAL	1 1 2
Counted	B12	Total Yes YOU WERE NOT ELIGIBLE TO VOTE IN THIS ELECTION Total No PRECINCT #0568 TOTAL PRECINCT #0634	1 1 2
Counted	B12 Reason Code	Total Yes YOU WERE NOT ELIGIBLE TO VOTE IN THIS ELECTION Total No PRECINCT #0568 TOTAL PRECINCT #0634 Description	1

PRECINCT #0650 TOTAL

1377 2020-11-03, Maricopa County, Nov 3 2020 General Election

Me Mesa City

COUNTL COUNTL

MARICOPA COUNTY Elections Department

1377 2020-11-03, Mar

Counted	Reason Code	Description	Count
Yes			
	A2	EARLY BALLOT REQUESTED AND NOT RETURNED	4
	A5	REGISTRATION RECEIVED TOO LATE TO BE INCLUDED IN ROSTER	5
	A7	ID ADDRESS DOESN'T MATCH SIGNATURE ROSTER	2
		Total Yes	11
No			
	B10	YOU ARE NOT REGISTERED TO VOTE	8
	B12	YOU WERE NOT ELIGIBLE TO VOTE IN THIS ELECTION	5
		Total No	13
		PRECINCT #0642 TOTAL	24
		PRECINCT #0650	24
Counted	Deecen Code	PRECINCT #0650	
Counted	Reason Code		Count
Counted Yes		PRECINCT #0650 Description	Count
	A1	PRECINCT #0650 Description NEW RESIDENT BALLOT VERIFIED AND ADDRESS UPDATED	Count 4
	A1 A2	PRECINCT #0650 Description NEW RESIDENT BALLOT VERIFIED AND ADDRESS UPDATED EARLY BALLOT REQUESTED AND NOT RETURNED	Count 4 1
	A1 A2 A5	PRECINCT #0650 Description NEW RESIDENT BALLOT VERIFIED AND ADDRESS UPDATED EARLY BALLOT REQUESTED AND NOT RETURNED REGISTRATION RECEIVED TOO LATE TO BE INCLUDED IN ROSTER	Count 4 1
	A1 A2	PRECINCT #0650 Description NEW RESIDENT BALLOT VERIFIED AND ADDRESS UPDATED EARLY BALLOT REQUESTED AND NOT RETURNED REGISTRATION RECEIVED TOO LATE TO BE INCLUDED IN ROSTER ID ADDRESS DOESN'T MATCH SIGNATURE ROSTER	Count 4 1 1 6
Yes	A1 A2 A5	PRECINCT #0650 Description NEW RESIDENT BALLOT VERIFIED AND ADDRESS UPDATED EARLY BALLOT REQUESTED AND NOT RETURNED REGISTRATION RECEIVED TOO LATE TO BE INCLUDED IN ROSTER	Count 4 1
	A1 A2 A5	PRECINCT #0650 Description NEW RESIDENT BALLOT VERIFIED AND ADDRESS UPDATED EARLY BALLOT REQUESTED AND NOT RETURNED REGISTRATION RECEIVED TOO LATE TO BE INCLUDED IN ROSTER ID ADDRESS DOESN'T MATCH SIGNATURE ROSTER	Count 4 1 1 6
Yes	A1 A2 A5 A7	PRECINCT #0650 Description NEW RESIDENT BALLOT VERIFIED AND ADDRESS UPDATED EARLY BALLOT REQUESTED AND NOT RETURNED REGISTRATION RECEIVED TOO LATE TO BE INCLUDED IN ROSTER ID ADDRESS DOESN'T MATCH SIGNATURE ROSTER Total Yes	Count 4 1 1 6 12

PRECINCT #0642





		PRECINCT #0668	
Counted	Reason Code	Description	Count
Yes			
	A3	OFFICE ERROR OCCURRED VERIFIED AND CORRECTED	1
	A5	REGISTRATION RECEIVED TOO LATE TO BE INCLUDED IN ROSTER	2
	A7	ID ADDRESS DOESN'T MATCH SIGNATURE ROSTER	2
		Total Yes	5
No			
	B10	YOU ARE NOT REGISTERED TO VOTE	6
	B12	YOU WERE NOT ELIGIBLE TO VOTE IN THIS ELECTION	3
	B17	CONDITIONAL PROVISIONAL - SUFFICIENT ID NOT PROVIDED BY DEADLINE	1
		Total No	10
		PRECINCT #0668 TOTAL	15
			15
Counted	Bassan Codo	PRECINCT #0672	-
Counted	Reason Code		Count
Counted Yes		PRECINCT #0672 Description	Count
	A1	PRECINCT #0672 Description NEW RESIDENT BALLOT VERIFIED AND ADDRESS UPDATED	Count 4
	A1 A5	PRECINCT #0672 Description NEW RESIDENT BALLOT VERIFIED AND ADDRESS UPDATED REGISTRATION RECEIVED TOO LATE TO BE INCLUDED IN ROSTER	Count 4 3
	A1	PRECINCT #0672 Description NEW RESIDENT BALLOT VERIFIED AND ADDRESS UPDATED	Count 4
	A1 A5	PRECINCT #0672 Description NEW RESIDENT BALLOT VERIFIED AND ADDRESS UPDATED REGISTRATION RECEIVED TOO LATE TO BE INCLUDED IN ROSTER ID ADDRESS DOESN'T MATCH SIGNATURE ROSTER	Count 4 3 5
Yes	A1 A5	PRECINCT #0672 Description NEW RESIDENT BALLOT VERIFIED AND ADDRESS UPDATED REGISTRATION RECEIVED TOO LATE TO BE INCLUDED IN ROSTER ID ADDRESS DOESN'T MATCH SIGNATURE ROSTER	Count 4 3 5
Yes	A1 A5 A7	PRECINCT #0672 Description NEW RESIDENT BALLOT VERIFIED AND ADDRESS UPDATED REGISTRATION RECEIVED TOO LATE TO BE INCLUDED IN ROSTER ID ADDRESS DOESN'T MATCH SIGNATURE ROSTER Total Yes	Count 4 3 5 12
Yes	A1 A5 A7 B10	PRECINCT #0672 Description NEW RESIDENT BALLOT VERIFIED AND ADDRESS UPDATED REGISTRATION RECEIVED TOO LATE TO BE INCLUDED IN ROSTER ID ADDRESS DOESN'T MATCH SIGNATURE ROSTER Total Yes YOU ARE NOT REGISTERED TO VOTE	Count 4 3 5 12 13
Yes	A1 A5 A7 B10 B12	PRECINCT #0672 Description NEW RESIDENT BALLOT VERIFIED AND ADDRESS UPDATED REGISTRATION RECEIVED TOO LATE TO BE INCLUDED IN ROSTER ID ADDRESS DOESN'T MATCH SIGNATURE ROSTER ID ADDRESS DOESN'T MATCH SIGNATURE ROSTER YOU ARE NOT REGISTERED TO VOTE YOU WERE NOT ELIGIBLE TO VOTE IN THIS ELECTION	Count 4 3 5 12 13 7



Me Mesa City

		PRECINCT #0688		
Counted	Reason Code	Description		Count
Yes				
	A5	REGISTRATION RECEIVED TOO LATE TO BE INCLUDED IN RO	STER	1
	A7	ID ADDRESS DOESN'T MATCH SIGNATURE ROSTER		4
			Total Yes	5
No				
	B10	YOU ARE NOT REGISTERED TO VOTE		11
	B12	YOU WERE NOT ELIGIBLE TO VOTE IN THIS ELECTION		5
			Total No	16
		PRECINCT #	0688 TOTAL	21
		PRECINCT #	0688 TOTAL	21
		PRECINCT #0708	0688 TOTAL	21
Counted	Reason Code		0688 TOTAL	21 Count
	Reason Code	PRECINCT #0708	0688 TOTAL	
Counted Yes	Reason Code	PRECINCT #0708		
		PRECINCT #0708 Description		Count
	A5	PRECINCT #0708 Description REGISTRATION RECEIVED TOO LATE TO BE INCLUDED IN RO		Count 1
	A5	PRECINCT #0708 Description REGISTRATION RECEIVED TOO LATE TO BE INCLUDED IN RO	STER	Count 1 3
Yes	A5	PRECINCT #0708 Description REGISTRATION RECEIVED TOO LATE TO BE INCLUDED IN RO	STER	Count 1 3
Yes	A5 A7	PRECINCT #0708 Description REGISTRATION RECEIVED TOO LATE TO BE INCLUDED IN RO ID ADDRESS DOESN'T MATCH SIGNATURE ROSTER	STER	Count 1 3 4

MARICOPA COUNTY

Elections Department

PRECINCT #0708 TOTAL





1377 2020-11-03, Maricopa County, Nov 3 2020 General Election

		PRECINCT #0721	
Counted	Reason Code	Description	Count
Yes			
	A2	EARLY BALLOT REQUESTED AND NOT RETURNED	2
	A5	REGISTRATION RECEIVED TOO LATE TO BE INCLUDED IN ROSTER	2
	A7	ID ADDRESS DOESN'T MATCH SIGNATURE ROSTER	3
		Total Yes	7
No			
	B10	YOU ARE NOT REGISTERED TO VOTE	13
	B12	YOU WERE NOT ELIGIBLE TO VOTE IN THIS ELECTION	5
	B17	CONDITIONAL PROVISIONAL - SUFFICIENT ID NOT PROVIDED BY DEADLINE	1
		Total No	19
		PRECINCT #0721 TOTAL	26
			26
		PRECINCT #0721 TOTAL PRECINCT #0729	26
Counted	Reason Code		26 Count
Counted Yes	Reason Code	PRECINCT #0729	-
	Reason Code	PRECINCT #0729	-
		PRECINCT #0729 Description	Count
	A2	PRECINCT #0729 Description EARLY BALLOT REQUESTED AND NOT RETURNED	Count 1
	A2 A5	PRECINCT #0729 Description EARLY BALLOT REQUESTED AND NOT RETURNED REGISTRATION RECEIVED TOO LATE TO BE INCLUDED IN ROSTER	Count 1 2
	A2 A5	PRECINCT #0729 Description EARLY BALLOT REQUESTED AND NOT RETURNED REGISTRATION RECEIVED TOO LATE TO BE INCLUDED IN ROSTER ID ADDRESS DOESN'T MATCH SIGNATURE ROSTER	Count 1 2 4
Yes	A2 A5	PRECINCT #0729 Description EARLY BALLOT REQUESTED AND NOT RETURNED REGISTRATION RECEIVED TOO LATE TO BE INCLUDED IN ROSTER ID ADDRESS DOESN'T MATCH SIGNATURE ROSTER	Count 1 2 4
Yes	A2 A5 A7	PRECINCT #0729 Description EARLY BALLOT REQUESTED AND NOT RETURNED REGISTRATION RECEIVED TOO LATE TO BE INCLUDED IN ROSTER ID ADDRESS DOESN'T MATCH SIGNATURE ROSTER Total Yes	Count 1 2 4 7
Yes	A2 A5 A7 B10	PRECINCT #0729 Description EARLY BALLOT REQUESTED AND NOT RETURNED EARLY BALLOT REQUESTED AND NOT RETURNED ID ADDRESS DOESN'T MATCH SIGNATURE ROSTER ID ADDRESS DOESN'T MATCH SIGNATURE ROSTER YOU ARE NOT REGISTERED TO VOTE	Count 1 2 4 7 5





Me Mesa City

PRECINCT #0735

Counted	Reason Code	Description	Count
Yes			
	A1	NEW RESIDENT BALLOT VERIFIED AND ADDRESS UPDATED	2
	A2	EARLY BALLOT REQUESTED AND NOT RETURNED	4
	A5	REGISTRATION RECEIVED TOO LATE TO BE INCLUDED IN ROSTER	1
	A7	ID ADDRESS DOESN'T MATCH SIGNATURE ROSTER	3
		Total Yes	10
No			
	B10	YOU ARE NOT REGISTERED TO VOTE	10
	B12	YOU WERE NOT ELIGIBLE TO VOTE IN THIS ELECTION	2
	B13	YOUR EARLY BALLOT WAS SENT. RETURNED AND COUNTED	1
		Total No	13
	,	PRECINCT #0735 TOTAL	23

PRECINCT #0743

Counted	Reason Code	Description	Count
Yes			
	A1	NEW RESIDENT BALLOT VERIFIED AND ADDRESS UPDATED	1
	A2	EARLY BALLOT REQUESTED AND NOT RETURNED	1
	A5	REGISTRATION RECEIVED TOO LATE TO BE INCLUDED IN ROSTER	4
	A7	ID ADDRESS DOESN'T MATCH SIGNATURE ROSTER	4
		Total Yes	10
No			
	B10	YOU ARE NOT REGISTERED TO VOTE	15
	B11	INCOMPLETE INFORMATION GIVEN ON YOUR PROVISIONAL BALLOT FORM	1
	B12	YOU WERE NOT ELIGIBLE TO VOTE IN THIS ELECTION	4
	B17	CONDITIONAL PROVISIONAL - SUFFICIENT ID NOT PROVIDED BY DEADLINE	1

PRECINCT #0743 TOTAL 31

Total No







Me Mesa City

SUMMARY - ALL PRECINCTS

Counted	Reason Code	Description	Count
Yes			
	A1	NEW RESIDENT BALLOT VERIFIED AND ADDRESS UPDATED	104
	A2	EARLY BALLOT REQUESTED AND NOT RETURNED	88
	A3	OFFICE ERROR OCCURRED VERIFIED AND CORRECTED	8
	A5	REGISTRATION RECEIVED TOO LATE TO BE INCLUDED IN ROSTER	179
	A6	NAME CHANGE	2
	A7	ID ADDRESS DOESN'T MATCH SIGNATURE ROSTER	262
		Total Yes	643
No			
	B10	YOU ARE NOT REGISTERED TO VOTE	814
	B11	INCOMPLETE INFORMATION GIVEN ON YOUR PROVISIONAL BALLOT FORM	1
	B12	YOU WERE NOT ELIGIBLE TO VOTE IN THIS ELECTION	409
	B13	YOUR EARLY BALLOT WAS SENT. RETURNED AND COUNTED	28
	B17	CONDITIONAL PROVISIONAL - SUFFICIENT ID NOT PROVIDED BY DEADLINE	43
		Total No	1295
		Cumulative Total:	1938
		Note: There were 59550 Forly Pollet reconjusts that had not DETUDNED their	

Note: There were 58550 Early Ballot recepients that had not RETURNED their Early Ballot and consequently were issued a standard ballot on Election Day. These were processed as real-time Provisional Ballots.