RESOLUTION NO. 12304

A RESOLUTION OF THE CITY COUNCIL OF THE CITY OF MESA, MARICOPA COUNTY, ARIZONA, CANVASSING, DECLARING, AND ADOPTING THE RESULTS OF THE GENERAL ELECTION HELD ON NOVEMBER 5, 2024.

WHEREAS, the City of Mesa, Maricopa County, Arizona held a general election, consolidated with the regular statewide election conducted by the Maricopa County Elections Department, on the 5th day of November 2024 ("General Election"), for the election of a Mayor, one Councilmember – District 1, and four ballot measures; and

WHEREAS, the election returns have been presented to and have been canvassed by the City Council pursuant to Arizona Revised Statutes ("A.R.S.") §§ 16-642 and 16-646.

NOW, THEREFORE, BE IT RESOLVED the City Council of the City of Mesa, Maricopa County, Arizona, declare the results of the General Election, as follows:

<u>Section 1</u>: That the total number of ballots cast at the General Election, as shown by the poll lists or reported by Maricopa County Elections Department, was 231,896;

<u>Section 2</u>: That the number of votes cast for the candidates for Mayor and Councilmember – District 1 were as follows:

Mayor	Vote Total
Mark A. Freeman	101,808
Scott Smith	90,704

Councilmember - District 1	Vote Total
Rich Adams	12,971
Ron Williams	12,211

<u>Section 3</u>: That the number of votes cast for each measure that appeared on the ballot were as follows:

Question 1- Permanent Base Adjustment	Vote Total
Yes	142,421
No	63,170
Question 2 – Public Safety Bonds	Vote Total
Bond Approval, Yes	149,535
Bond Approval, No	59,920

Question 3 – Parks, Recreation and Culture Bonds	Vote Total
Bond Approval, Yes	138,433
Bond Approval, No	71,731
Question 4 – Mesa 2050 General Plan	Vote Total
Yes	142,236
No	57,472

Section 4: That it is hereby found, determined and declared of record that Mark A. Freeman received the highest number of votes for the office of Mayor and is hereby issued a certificate of election; and Rich Adams received the highest number of votes cast for the office of Councilmember - District 1 and is hereby issued a certificate of election.

<u>Section 5</u>: That it is hereby found, determined, and declared of record that the following measures received approval by a majority of those voting and were approved:

Question 1 – Permanent Base Adjustment

Question 2 - Public Safety Bonds

Question 3 – Parks, Recreation and Culture Bonds

Question 4 – Mesa 2050 General Plan

<u>Section 6</u>: That the indebtedness in Question 2 – Public Safety Bonds and the indebtedness in Question 3 – Parks, Recreation and Culture Bonds are ordered. This Resolution, together with Exhibit A attached to this Resolution and incorporated herein by reference, constitutes the certificate required by A.R.S. § 35-454, and appropriate officers of the City are hereby authorized and directed to file and record such certificate in the office of the Maricopa County Recorder in accordance with A.R.S. § 35-454.

Section 7: That the information required by A.R.S. § 16-646(A) is set forth in Exhibit A, attached to this Resolution and incorporated herein by reference, and that this Resolution together with Exhibit A is the City of Mesa's official canvass. The City Clerk is hereby authorized and directed to file, maintain, and preserve the official canvass in accordance with A.R.S. § 16-646.

Passed and Adopted by the City Council of the City of Mesa, Arizona, this 21st day of November, 2024.

	APPROVED:	
ATTEST:	John Giles, Mayor	
Holly Moseley, City Clerk		

APPROVED AS TO FORM:
James Smith, City Attorney

EXHIBIT A (SEE ATTACHED)

FINAL OFFICIAL RESULTS General Election Maricopa County November 5, 2024

Elector Group	Counting Group	Cards Cast	Voters Cast	Registered Voters	Turnout
Total	EARLY VOTE	404,900	203,201		70.98%
	ELECTION DAY	56,832	28,420		9.93%
	PROVISIONAL	544	275		0.10%
	Total	462,276	231,896	286,270	81.01%

Voters Cast: 231,896 of 286,270 (81.01%)

Cards Cast: 462,276

Mesa-Mayor (Vote for 1)

	Total
Times Cast	231,896 / 286,270 81.01%
Undervotes	38,070
Overvotes	71

Candidate	Party	Total	
FREEMAN, MARK A.	NON	101,808	52.54%
SMITH, SCOTT	NON	90,704	46.81%
Write-in		1,243	0.64%
Total Votes		193,755	

Mesa Dist 1-Councilmember (Vote for 1)

	Total	
Times Cast	36,291 / 45,078	80.51%
Undervotes	10,977	
Overvotes	10	

Candidate	Party	Total	
ADAMS, RICH	NON	12,971	51.26%
WILLIAMS, RON	NON	12,211	48.26%
Write-in		122	0.48%
Total Votes		25,304	

Page: 2 of 2 11/16/2024 11:15:46 AM

Mesa-QUESTION 1 (Vote for 1)

		Total	
Times Cast	Times Cast		81.01%
Undervotes		26,265	
Overvotes		40	
Candidate	Down to 4	Total	
Candidate	Party	Total	
YES	NON	142,421	69.27%
NO	NON	63,170	30.73%
Total Votes		205,591	

Mesa-QUESTION 2 (Vote for 1)

		Total	
Times Cast		231,896 / 286,270	81.01%
Undervotes		22,374	
Overvotes		67	
Candidate	Party	Total	
Carididate	raity	Total	
BOND APPROVAL, YES	NON	149,535	71.39%
BOND APPROVAL, NO	NON	59,920	28.61%
Total Votes		209,455	

Mesa-QUESTION 3 (Vote for 1)

		Total	
Times Cast		231,896 / 286,270	81.01%
Undervotes		21,691	
Overvotes		41	
Candidate	Party	Total	
BOND APPROVAL, YES	NON	138,433	65.87%
BOND APPROVAL, NO	NON	71,731	34.13%
Total Votes		210,164	

Mesa-QUESTION 4 (Vote for 1)

		Total	
Times Cast		231,896 / 286,270	81.01%
Undervotes		32,143	
Overvotes		45	
Candidate	Party	Total	
Candidate	raity	Total	
YES	NON	142,236	71.22%
NO	NON	57,472	28.78%
Total Votes		199,708	

Page: 1 of 125 11/16/2024 11:16:15 AM

FINAL OFFICIAL RESULTS STATEMENT OF VOTES CAST General Election Maricopa County November 5, 2024

79.89%	3,032	6,043	3,795	Total
0.03%		2	3,795	PROVISIONAL
8.77%	333	666	3,795	ELECTION DAY
71.09%	2,698	5,375	3,795	EARLY VOTE
				0042 AUGUSTA RANCH
83.45%	247	494	296	Total
0.34%		2	296	PROVISIONAL
6.76%	20	40	296	ELECTION DAY
76.35%	226	452	296	EARLY VOTE
				0038 ASPEN
84.63%	3,431	6,855	4,054	Total
0.02%		2	4,054	PROVISIONAL
8.04%	326	652	4,054	ELECTION DAY
76.57%	3,104	6,201	4,054	EARLY VOTE
				0028 ARBOLEDA
88.29%	4,439	8,847	5,028	Total
0.14%	7	14	5,028	PROVISIONAL
7.52%	378	756	5,028	ELECTION DAY
80.63%	4,054	8,077	5,028	EARLY VOTE
				0026 APACHE WELLS
N/A		2	0	Total
N/A	0	0	0	PROVISIONAL
N/A		2	0	ELECTION DAY
N/A	0	0	0	EARLY VOTE
				0024 APACHE
				Electionwide
				County
% Turnout	Voters Cast	Cards Cast	Registered Voters	Precinct

79.89%	3,032	6,043	3,795	Total
0.03%		2	3,795	PROVISIONAL
8.77%	333	666	3,795	ELECTION DAY
71.09%	2,698	5,375	3,795	EARLY VOTE
				0042 AUGUSTA RANCH
83.45%	247	494	296	Total
0.34%		2	296	PROVISIONAL
6.76%	20	40	296	ELECTION DAY
76.35%	226	452	296	EARLY VOTE
				0038 ASPEN
84.63%	3,431	6,855	4,054	Total
0.02%		2	4,054	PROVISIONAL
8.04%	326	652	4,054	ELECTION DAY
76.57%	3,104	6,201	4,054	EARLY VOTE
				0028 ARBOLEDA
88.29%	4,439	8,847	5,028	Total
0.14%	7	14	5,028	PROVISIONAL
7.52%	378	756	5,028	ELECTION DAY
80.63%	4,054	8,077	5,028	EARLY VOTE
				0026 APACHE WELLS
N/A	1	2	0	Total
N/A	0	0	0	PROVISIONAL
N/A		2	0	ELECTION DAY
N/A	0	0	0	EARLY VOTE
				0024 APACHE
				Electionwide
				County
% Turnout	Voters Cast	Cards Cast	Registered Voters	Precinct

Page: 2 of 125

82.14%	2,552	5,083	3,107	Total
0.10%	ω	6	3,107	PROVISIONAL
9.85%	306	612	3,107	ELECTION DAY
72.19%	2,243	4,465	3,107	EARLY VOTE
				0111 CARRIAGE LANE
83.81%	3,168	6,320	3,780	Total
0.08%	ω	6	3,780	PROVISIONAL
10.42%	394	788	3,780	ELECTION DAY
73.31%	2,771	5,526	3,780	EARLY VOTE
				0102 CANYON RIM
87.03%	2,644	5,275	3,038	Total
0.10%	ω	6	3,038	PROVISIONAL
8.85%	269	537	3,038	ELECTION DAY
78.08%	2,372	4,732	3,038	EARLY VOTE
				0099 CANDLELIGHT
89.33%	1,858	3,698	2,080	Total
0.10%	2	4	2,080	PROVISIONAL
4.76%	99	198	2,080	ELECTION DAY
84.47%	1,757	3,496	2,080	EARLY VOTE
				0093 CALYPSO
68.32%	1,883	3,744	2,756	Total
0.07%	2	4	2,756	PROVISIONAL
9.69%	267	534	2,756	ELECTION DAY
58.56%	1,614	3,206	2,756	EARLY VOTE
				0081 BUCKLEY
78.53%	962	1,917	1,225	Total
0.00%	0	0	1,225	PROVISIONAL
12.65%	155	310	1,225	ELECTION DAY
65.88%	807	1,607	1,225	EARLY VOTE
				0066 BLOOM
80.09%	3,697	7,369	4,616	Total
0.09%	4	8	4,616	PROVISIONAL
8.77%	405	810	4,616	ELECTION DAY
71.23%	3,288	6,551	4,616	EARLY VOTE
				0047 AZTEC SPRINGS
% Turnout	Voters Cast	Cards Cast	Registered Voters	Precinct

Page: 3 of 125

82.15%	2,619	5,208	3,188	Total
0.00%	0	0	3,188	PROVISIONAL
10.26%	327	654	3,188	ELECTION DAY
71.89%	2,292	4,554	3,188	EARLY VOTE
				0177 COVINA
85.04%	932	1,851	1,096	Total
0.00%	0	0	1,096	PROVISIONAL
6.20%	68	136	1,096	ELECTION DAY
78.83%	864	1,715	1,096	EARLY VOTE
				0145 COLBY
75.99%	614	1,219	808	Total
0.00%	0	0	808	PROVISIONAL
10.15%	82	164	808	ELECTION DAY
65.84%	532	1,055	808	EARLY VOTE
				0141 CLOVIS
68.79%	930	1,848	1,352	Total
0.15%	2	4	1,352	PROVISIONAL
9.62%	130	260	1,352	ELECTION DAY
59.02%	798	1,584	1,352	EARLY VOTE
				0140 CLOVER
82.70%	4,048	8,076	4,895	Total
0.10%	5	10	4,895	PROVISIONAL
8.27%	405	810	4,895	ELECTION DAY
74.32%	3,638	7,256	4,895	EARLY VOTE
				0134 CITRUS GROVES
80.18%	2,885	5,749	3,598	Total
0.06%	2	4	3,598	PROVISIONAL
9.12%	328	656	3,598	ELECTION DAY
71.01%	2,555	5,089	3,598	EARLY VOTE
				0133 CITRUS GARDENS
75.28%	1,550	3,087	2,059	Total
0.44%	9	17	2,059	PROVISIONAL
10.98%	226	452	2,059	ELECTION DAY
63.87%	1,315	2,618	2,059	EARLY VOTE
				0118 CENTENNIAL
% Turnout	Voters Cast	Cards Cast	Registered Voters	Precinct

Page: 4 of 125

77.80%	2,138	4,251	2,748	Total
0.22%	6	12	2,748	PROVISIONAL
9.83%	270	540	2,748	ELECTION DAY
67.76%	1,862	3,699	2,748	EARLY VOTE
				0241 DUKE
86.04%	4,092	8,158	4,756	Total
0.06%	ω	6	4,756	PROVISIONAL
8.96%	426	852	4,756	ELECTION DAY
77.02%	3,663	7,300	4,756	EARLY VOTE
				0230 DOBSON RANCH
83.36%	3,256	6,484	3,906	Total
0.08%	ω	6	3,906	PROVISIONAL
8.93%	349	697	3,906	ELECTION DAY
74.35%	2,904	5,781	3,906	EARLY VOTE
				0211 DESERT HAVEN
83.69%	2,991	5,955	3,574	Total
0.00%	0	0	3,574	PROVISIONAL
9.35%	334	668	3,574	ELECTION DAY
74.34%	2,657	5,287	3,574	EARLY VOTE
				0205 DENALI
78.93%	266	530	337	Total
0.00%	0	0	337	PROVISIONAL
16.32%	55	110	337	ELECTION DAY
62.61%	211	420	337	EARLY VOTE
				0195 DALLAS
86.44%	1,568	3,125	1,814	Total
0.22%	4	8	1,814	PROVISIONAL
9.26%	168	336	1,814	ELECTION DAY
76.96%	1,396	2,781	1,814	EARLY VOTE
				0186 CROCUS
83.27%	3,987	7,958	4,788	Total
0.06%	ω	6	4,788	PROVISIONAL
11.07%	530	1,061	4,788	ELECTION DAY
72.14%	3,454	6,891	4,788	EARLY VOTE
				0185 CRISMON
% Turnout	Voters Cast	Cards Cast	Registered Voters	Precinct

Page: 5 of 125

91.76%	1,592	3,176	1,735	Total
0.06%		2	1,735	PROVISIONAL
11.82%	205	410	1,735	ELECTION DAY
79.88%	1,386	2,764	1,735	EARLY VOTE
				0265 ESCALADE
86.20%	2,792	5,563	3,239	Total
0.06%	2	4	3,239	PROVISIONAL
9.51%	308	616	3,239	ELECTION DAY
76.63%	2,482	4,943	3,239	EARLY VOTE
				0264 ENTZ
85.01%	2,897	5,767	3,408	Total
0.09%	ω	6	3,408	PROVISIONAL
8.51%	290	580	3,408	ELECTION DAY
76.41%	2,604	5,181	3,408	EARLY VOTE
				0263 ENID PARK
89.81%	3,508	6,994	3,906	Total
0.00%	0	0	3,906	PROVISIONAL
4.71%	184	368	3,906	ELECTION DAY
85.10%	3,324	6,626	3,906	EARLY VOTE
				0262 ENCLAVE
67.22%	1,589	3,166	2,364	Total
0.42%	10	20	2,364	PROVISIONAL
9.94%	235	470	2,364	ELECTION DAY
56.85%	1,344	2,676	2,364	EARLY VOTE
				0257 ELLSWORTH PARK
81.40%	2,800	5,581	3,440	Total
0.06%	2	4	3,440	PROVISIONAL
11.74%	404	808	3,440	ELECTION DAY
69.59%	2,394	4,769	3,440	EARLY VOTE
				0249 EASTRIDGE
87.96%	3,126	6,237	3,554	Total
0.06%	2	4	3,554	PROVISIONAL
8.27%	294	588	3,554	ELECTION DAY
79.63%	2,830	5,645	3,554	EARLY VOTE
				0248 EASTMARK
% Turnout	Voters Cast	Cards Cast	Registered Voters	Precinct

Page: 6 of 125

86.64%	2,580	5,142	2,978	Total
0.10%	ω	6	2,978	PROVISIONAL
8.09%	241	482	2,978	ELECTION DAY
78.44%	2,336	4,654	2,978	EARLY VOTE
				0303 GARY
84.47%	2,405	4,794	2,847	Total
0.00%	0	0	2,847	PROVISIONAL
9.98%	284	568	2,847	ELECTION DAY
74.50%	2,121	4,226	2,847	EARLY VOTE
				0295 FREMONT
86.33%	3,706	7,383	4,293	Total
0.07%	ω	6	4,293	PROVISIONAL
9.39%	403	806	4,293	ELECTION DAY
76.87%	3,300	6,571	4,293	EARLY VOTE
				0280 FENIMORE
82.16%	1,967	3,926	2,394	Total
0.04%		2	2,394	PROVISIONAL
9.11%	218	436	2,394	ELECTION DAY
73.02%	1,748	3,488	2,394	EARLY VOTE
				0279 FALCON HILL
73.22%	1,591	3,170	2,173	Total
0.18%	4	8	2,173	PROVISIONAL
10.95%	238	476	2,173	ELECTION DAY
62.08%	1,349	2,686	2,173	EARLY VOTE
				0277 FAIRWAY
70.19%	2,941	5,870	4,190	Total
0.07%	w	6	4,190	PROVISIONAL
13.05%	547	1,094	4,190	ELECTION DAY
57.06%	2,391	4,770	4,190	EARLY VOTE
				0270 ESQUIRE
78.80%	1,710	3,406	2,170	Total
0.14%	3	6	2,170	PROVISIONAL
12.35%	268	535	2,170	ELECTION DAY
66.31%	1,439	2,865	2,170	EARLY VOTE
				0268 ESCONDIDO
% Turnout	Voters Cast	Cards Cast	Registered Voters	Precinct

Page: 7 of 125

82.30%	3,659	7,299	4,446	Total
0.20%	9	18	4,446	PROVISIONAL
11.85%	527	1,054	4,446	ELECTION DAY
70.24%	3,123	6,227	4,446	EARLY VOTE
				0351 HARMONY PARK
62.21%	2,186	4,352	3,514	Total
0.06%	2	4	3,514	PROVISIONAL
11.95%	420	840	3,514	ELECTION DAY
50.20%	1,764	3,508	3,514	EARLY VOTE
				0344 GUERRERO
84.28%	4,049	8,067	4,804	Total
0.02%		2	4,804	PROVISIONAL
8.60%	413	826	4,804	ELECTION DAY
75.67%	3,635	7,239	4,804	EARLY VOTE
				0342 GROVES
82.21%	4,629	9,225	5,631	Total
0.12%	7	14	5,631	PROVISIONAL
10.42%	587	1,174	5,631	ELECTION DAY
71.66%	4,035	8,037	5,631	EARLY VOTE
				0336 GREENFIELD PARK
74.85%	3,944	7,869	5,269	Total
0.13%	7	14	5,269	PROVISIONAL
11.60%	611	1,220	5,269	ELECTION DAY
63.12%	3,326	6,635	5,269	EARLY VOTE
				0325 GOLDEN HILLS
85.79%	3,061	6,110	3,568	Total
0.11%	4	œ	3,568	PROVISIONAL
7.29%	260	520	3,568	ELECTION DAY
78.39%	2,797	5,582	3,568	EARLY VOTE
				0321 GLENVIEW
85.73%	2,655	5,297	3,097	Total
0.00%	0	0	3,097	PROVISIONAL
8.88%	275	550	3,097	ELECTION DAY
76.85%	2,380	4,747	3,097	EARLY VOTE
				0307 GENE AUTRY
% Turnout	Voters Cast	Cards Cast	Registered Voters	Precinct

Page: 8 of 125

66.08%	3,054	6,090	4,622	Total
0.24%	=======================================	22	4,622	PROVISIONAL
12.57%	581	1,160	4,622	ELECTION DAY
53.27%	2,462	4,908	4,622	EARLY VOTE
				0422 KLEINMAN
70.83%	2,982	5,940	4,210	Total
0.24%	10	19	4,210	PROVISIONAL
14.63%	616	1,232	4,210	ELECTION DAY
55.96%	2,356	4,689	4,210	EARLY VOTE
				0394 INDIAN SPRINGS
73.31%	2,159	4,302	2,945	Total
0.17%	ر ا	10	2,945	PROVISIONAL
13.41%	395	790	2,945	ELECTION DAY
59.73%	1,759	3,502	2,945	EARLY VOTE
				0375 HOHOKAM PARK
89.98%	3,143	6,261	3,493	Total
0.03%		2	3,493	PROVISIONAL
5.50%	192	384	3,493	ELECTION DAY
84.45%	2,950	5,875	3,493	EARLY VOTE
				0364 HERMOSA VISTA
67.10%	2,619	5,229	3,903	Total
0.08%	ω	6	3,903	PROVISIONAL
12.22%	477	954	3,903	ELECTION DAY
54.80%	2,139	4,269	3,903	EARLY VOTE
				0362 HERITAGE
N/A	0	0	0	Total
N/A	0	0	0	PROVISIONAL
N/A	0	0	0	ELECTION DAY
N/A	0	0	0	EARLY VOTE
				0359 HAWES
72.41%	858	1,713	1,185	Total
0.25%	ω	ъ	1,185	PROVISIONAL
14.18%	168	336	1,185	ELECTION DAY
57.97%	687	1,372	1,185	EARLY VOTE
				0353 HARRIS
% Turnout	Voters Cast	Cards Cast	Registered Voters	Precinct

Page: 9 of 125

82.54%	2,467	4,916	2,989	Total
0.07%	2	4	2,989	PROVISIONAL
9.57%	286	572	2,989	ELECTION DAY
72.90%	2,179	4,340	2,989	EARLY VOTE
				0468 LOS ALAMOS
72.98%	1,002	1,994	1,373	Total
0.36%	5	10	1,373	PROVISIONAL
14.79%	203	405	1,373	ELECTION DAY
57.83%	794	1,579	1,373	EARLY VOTE
				0466 LONGMORE
85.87%	2,407	4,798	2,803	Total
0.07%	2	4	2,803	PROVISIONAL
7.85%	220	440	2,803	ELECTION DAY
77.95%	2,185	4,354	2,803	EARLY VOTE
				0464 LONGBOW
83.48%	2,825	5,632	3,384	Total
0.03%		2	3,384	PROVISIONAL
8.84%	299	598	3,384	ELECTION DAY
74.62%	2,525	5,032	3,384	EARLY VOTE
				0456 LOBO
84.97%	2,036	4,053	2,396	Total
0.13%	ω	6	2,396	PROVISIONAL
10.43%	250	500	2,396	ELECTION DAY
74.42%	1,783	3,547	2,396	EARLY VOTE
				0445 LEHI
84.00%	1,963	3,909	2,337	Total
0.04%		2	2,337	PROVISIONAL
9.97%	233	466	2,337	ELECTION DAY
73.98%	1,729	3,441	2,337	EARLY VOTE
				0444 LEGACY
90.07%	3,312	6,606	3,677	Total
0.05%	2	4	3,677	PROVISIONAL
4.11%	151	302	3,677	ELECTION DAY
85.91%	3,159	6,300	3,677	EARLY VOTE
				0438 LAS SENDAS
% Turnout	Voters Cast	Cards Cast	Registered Voters	Precinct

Page: 10 of 125

62.14%	768	1,533	1,236	Total
0.08%		2	1,236	PROVISIONAL
14.24%	176	352	1,236	ELECTION DAY
47.82%	591	1,179	1,236	EARLY VOTE
				0578 OAK PARK
N/A	0	0	0	Total
N/A	0	0	0	PROVISIONAL
N/A	0	0	0	ELECTION DAY
N/A	0	0	0	EARLY VOTE
				0568 NVP 21
N/A	0	0	0	Total
N/A	0	0	0	PROVISIONAL
N/A	0	0	0	ELECTION DAY
N/A	0	0	0	EARLY VOTE
				0561 NVP 15
81.78%	2,809	5,597	3,435	Total
0.06%	2	4	3,435	PROVISIONAL
12.61%	433	866	3,435	ELECTION DAY
69.11%	2,374	4,727	3,435	EARLY VOTE
				0512 MESA VISTA
64.55%	1,792	3,570	2,776	Total
0.04%		2	2,776	PROVISIONAL
12.18%	338	676	2,776	ELECTION DAY
52.34%	1,453	2,892	2,776	EARLY VOTE
				0511 MESA LINDA
80.29%	1,145	2,287	1,426	Total
0.00%	0	0	1,426	PROVISIONAL
9.75%	139	278	1,426	ELECTION DAY
70.55%	1,006	2,009	1,426	EARLY VOTE
				0510 MESA GRAND
68.90%	1,006	2,007	1,460	Total
0.21%	ω	6	1,460	PROVISIONAL
12.12%	177	354	1,460	ELECTION DAY
56.58%	826	1,647	1,460	EARLY VOTE
				0500 MCAFEE PLACE
% Turnout	Voters Cast	Cards Cast	Registered Voters	Precinct

Page: 11 of 125

80.24%	2,615	5,214	3,259	Total
0.09%	3	6	3,259	PROVISIONAL
13.16%	429	858	3,259	ELECTION DAY
66.98%	2,183	4,350	3,259	EARLY VOTE
				0605 PALM SHADOWS
73.13%	1,249	2,482	1,708	Total
0.18%	S	6	1,708	PROVISIONAL
12.76%	218	436	1,708	ELECTION DAY
60.19%	1,028	2,040	1,708	EARLY VOTE
				0603 PALM HARBOR
65.63%	317	632	483	Total
0.00%	0	0	483	PROVISIONAL
12.63%	61	122	483	ELECTION DAY
53.00%	256	510	483	EARLY VOTE
				0602 PALM GARDENS
85.18%	2,287	4,570	2,685	Total
0.04%		2	2,685	PROVISIONAL
8.45%	227	454	2,685	ELECTION DAY
76.69%	2,059	4,114	2,685	EARLY VOTE
				0598 PAINTED MOUNTAIN
86.66%	2,526	5,046	2,915	Total
0.10%	3	6	2,915	PROVISIONAL
12.69%	370	740	2,915	ELECTION DAY
73.86%	2,153	4,300	2,915	EARLY VOTE
				0597 OVAL
76.08%	2,608	5,201	3,428	Total
0.18%	6	<u> </u>	3,428	PROVISIONAL
12.54%	430	860	3,428	ELECTION DAY
63.36%	2,172	4,330	3,428	EARLY VOTE
				0585 OLD WEST
79.21%	1,452	2,895	1,833	Total
0.05%	_	2	1,833	PROVISIONAL
13.37%	245	490	1,833	ELECTION DAY
65.79%	1,206	2,403	1,833	EARLY VOTE
				0583 OASIS
% Turnout	Voters Cast	Cards Cast	Registered Voters	Precinct

Page: 12 of 125

66.55%	1,112	2,217	1,671	Total
0.36%	6	12	1,671	PROVISIONAL
13.05%	218	436	1,671	ELECTION DAY
53.14%	888	1,769	1,671	EARLY VOTE
				0680 REED PARK
90.08%	3,722	7,423	4,132	Total
0.02%		2	4,132	PROVISIONAL
7.28%	301	602	4,132	ELECTION DAY
82.77%	3,420	6,819	4,132	EARLY VOTE
				0676 RED MOUNTAIN
84.71%	2,448	4,871	2,890	Total
0.03%		2	2,890	PROVISIONAL
8.13%	235	470	2,890	ELECTION DAY
76.54%	2,212	4,399	2,890	EARLY VOTE
				0658 PORTOBELLO
73.76%	2,001	3,991	2,713	Total
0.04%		2	2,713	PROVISIONAL
10.06%	273	546	2,713	ELECTION DAY
63.66%	1,727	3,443	2,713	EARLY VOTE
				0656 PORTER
77.58%	4,592	9,153	5,919	Total
0.19%	1	21	5,919	PROVISIONAL
9.04%	535	1,070	5,919	ELECTION DAY
68.36%	4,046	8,062	5,919	EARLY VOTE
				0640 PILGRIM
62.57%	906	1,802	1,448	Total
0.14%	2	4	1,448	PROVISIONAL
10.36%	150	299	1,448	ELECTION DAY
52.07%	754	1,499	1,448	EARLY VOTE
				0632 PENNY LANE
88.85%	2,119	4,230	2,385	Total
0.08%	2	4	2,385	PROVISIONAL
11.19%	267	534	2,385	ELECTION DAY
77.57%	1,850	3,692	2,385	EARLY VOTE
				0621 PARKWOOD
% Turnout	Voters Cast	Cards Cast	Registered Voters	Precinct

Page: 13 of 125

69.79%	67	134	96	Total
0.00%	0	0	96	PROVISIONAL
7.29%	7	14	96	ELECTION DAY
62.50%	60	120	96	EARLY VOTE
				0792 STRADA
84.38%	389	773	461	Total
0.00%	0	0	461	PROVISIONAL
10.20%	47	94	461	ELECTION DAY
74.19%	342	679	461	EARLY VOTE
				0752 SHEFFIELD
80.00%	256	511	320	Total
0.31%		2	320	PROVISIONAL
12.19%	39	78	320	ELECTION DAY
67.50%	216	431	320	EARLY VOTE
				0725 SAN MONTEGO
82.90%	4,634	9,234	5,590	Total
0.14%	8	16	5,590	PROVISIONAL
9.79%	547	1,094	5,590	ELECTION DAY
72.97%	4,079	8,124	5,590	EARLY VOTE
				0723 SAN MICHELLE
86.55%	2,677	5,340	3,093	Total
0.10%	w	6	3,093	PROVISIONAL
15.20%	470	941	3,093	ELECTION DAY
71.26%	2,204	4,393	3,093	EARLY VOTE
				0697 ROADMASTER
76.93%	2,627	5,245	3,415	Total
0.06%	2	4	3,415	PROVISIONAL
11.60%	396	793	3,415	ELECTION DAY
65.27%	2,229	4,448	3,415	EARLY VOTE
				0695 RIVERVIEW
92.95%	2,953	5,897	3,177	Total
0.06%	2	4	3,177	PROVISIONAL
6.11%	194	388	3,177	ELECTION DAY
86.78%	2,757	5,505	3,177	EARLY VOTE
				0683 REGAL
% Turnout	Voters Cast	Cards Cast	Registered Voters	Precinct

Page: 14 of 125

81.65%	2,661	5,308	3,259	Total
0.09%	ω	И	3,259	PROVISIONAL
10.37%	338	676	3,259	ELECTION DAY
71.19%	2,320	4,627	3,259	EARLY VOTE
				0863 VALENCIA GROVES
91.57%	1,608	3,207	1,756	Total
0.00%	0	0	1,756	PROVISIONAL
5.35%	94	188	1,756	ELECTION DAY
86.22%	1,514	3,019	1,756	EARLY VOTE
				0861 USERY PASS
100.00%	4	8	4	Total
0.00%	0	0	4	PROVISIONAL
50.00%	2	4	4	ELECTION DAY
50.00%	2	4	4	EARLY VOTE
				0848 TRES
83.59%	3,800	7,575	4,546	Total
0.04%	2	4	4,546	PROVISIONAL
10.93%	497	994	4,546	ELECTION DAY
72.61%	3,301	6,577	4,546	EARLY VOTE
				0840 TONTO
80.81%	1,731	3,457	2,142	Total
0.09%	2	4	2,142	PROVISIONAL
8.64%	185	370	2,142	ELECTION DAY
72.08%	1,544	3,083	2,142	EARLY VOTE
				0833 TIERRA ESTE
85.96%	5,044	10,053	5,868	Total
0.05%	ω	6	5,868	PROVISIONAL
7.52%	441	880	5,868	ELECTION DAY
78.39%	4,600	9,167	5,868	EARLY VOTE
				0810 SUNLAND VILLAGE
80.03%	3,848	7,665	4,808	Total
0.04%	2	4	4,808	PROVISIONAL
10.27%	494	988	4,808	ELECTION DAY
69.72%	3,352	6,673	4,808	EARLY VOTE
				0801 SUN TRAILS
% Turnout	Voters Cast	Cards Cast	Registered Voters	Precinct

Page: 15 of 125

Precinct	Registered Voters	Cards Cast	Voters Cast	% Turnout
0886 WATER WORKS				
EARLY VOTE	3,432	4,943	2,477	72.17%
ELECTION DAY	3,432	714	357	10.40%
PROVISIONAL	3,432	2		0.03%
Total	3,432	5,659	2,835	82.60%
0901 WESTWOOD				
EARLY VOTE	2,817	3,750	1,880	66.74%
ELECTION DAY	2,817	602	301	10.69%
PROVISIONAL	2,817	10	О	0.18%
Total	2,817	4,362	2,186	77.60%
0909 WIER				
EARLY VOTE	1,369	2,051	1,030	75.24%
ELECTION DAY	1,369	182	91	6.65%
PROVISIONAL	1,369	4	2	0.15%
Total	1,369	2,237	1,123	82.03%
0916 WILLIAMS FIELD				
EARLY VOTE	3,399	4,990	2,506	73.73%
ELECTION DAY	3,399	672	336	9.89%
PROVISIONAL	3,399	8	4	0.12%
Total	3,399	5,670	2,846	83.73%
0927 WOODGLEN				
EARLY VOTE	3,885	5,367	2,694	69.34%
ELECTION DAY	3,885	856	428	11.02%
PROVISIONAL	3,885	14	7	0.18%
Total	3,885	6,237	3,129	80.54%
Electionwide - Total	286,270	462,276	231,896	81.01%
County - Total	286,270	462,276	231,896	81.01%
EARLY VOTE	286,270	404,900	203,201	70.98%
ELECTION DAY	286,270	56,832	28,420	9.93%
PROVISIONAL	286,270	544	275	0.10%

Page: 16 of 125 11/16/2024 11:16:15 AM

Mesa-Mayor (Vote for 1) ****- Insufficient Turnout to Protect Voter Privacy

2	549	3,795	3,032	Total
***	* * *	3,795		PROVISIONAL
0	81	3,795	333	ELECTION DAY
2	467	3,795	2,698	EARLY VOTE
				0042 AUGUSTA RANCH
0	43	296	247	Total
* * *	* * *	296		PROVISIONAL
0	7	296	20	ELECTION DAY
0	35	296	226	EARLY VOTE
				0038 ASPEN
	372	4,054	3,431	Total
* * *	* * *	4,054		PROVISIONAL
0	68	4,054	326	ELECTION DAY
	304	4,054	3,104	EARLY VOTE
				0028 ARBOLEDA
2	602	5,028	4,439	Total
* * *	* * *	5,028	7	PROVISIONAL
0	85	5,028	378	ELECTION DAY
2	515	5,028	4,054	EARLY VOTE
				0026 APACHE WELLS
* * *	* * *	0		Total
0	0	0	0	PROVISIONAL
* * *	* * *	0		ELECTION DAY
0	0	0	0	EARLY VOTE
				0024 APACHE
				Electionwide
				County
Overvotes	Undervotes	Registered Voters	Times Cast	Precinct

То	PROVISIONAL	ELECTION DAY	EARLY VOTE	0042 AUGUSTA RANCH	То	PROVISIONAL	ELECTION DAY	EARLY VOTE	0038 ASPEN	То	PROVISIONAL	ELECTION DAY	EARLY VOTE	0028 ARBOLEDA	То	PROVISIONAL	ELECTION DAY	EARLY VOTE	0026 APACHE WELLS	То	PROVISIONAL	ELECTION DAY	EARLY VOTE	0024 APACHE	Electionwide	County	Precinct
Total	₽	Ä	Ħ		Total	₽	Ä	Ħ		Total	₽	Ä	Ħ		Total	₽	Ä	Ħ		Total	₽	Ą	Œ				
1,281	* * * *	157	1,124		115	* * *	9	106		1,607	* * * *	158	1,448		2,088	* * * *	194	1,891		* * *	0	* * * *	0				FREEMAN, MARK A. (NON)
51.63%	* * *	62.30%	50.43%		56.37%	* * * *	69.23%	55.50%		52.55%	* * * *	61.24%	51.73%		54.45%	* * *	66.21%	53.46%		* * * *		* * * *					(NON)
1,185	* * *	92	1,093		87	* * *	ω	84		1,442	* * *	99	1,343		1,734	* * *	98	1,634		* * *	0	* * *	0				SMITH, SCOTT (NON)
47.76%	* * *	36.51%	49.04%		42.65%	* * *	23.08%	43.98%		47.16%	* * *	38.37%	47.98%		45.22%	* * *	33.45%	46.20%		* * *		* * *					

Page: 17 of 125

Total	PROVISIONAL	ELECTION DAY	EARLY VOTE	0042 AUGUSTA RANCH	Total	PROVISIONAL	ELECTION DAY	EARLY VOTE	0038 ASPEN	Total	PROVISIONAL	ELECTION DAY	EARLY VOTE	0028 ARBOLEDA	Total	PROVISIONAL	ELECTION DAY	EARLY VOTE	0026 APACHE WELLS	Total	PROVISIONAL	ELECTION DAY	EARLY VOTE	0024 APACHE	Electionwide	County	Precinct
15	* * *	ω	12		2	* * *				9	* * *		8		13	* * *		12		* * *	0	* * *	0				Write-in
0.60%	* * * *	1.19%	0.54%		0.98%	* * *	7.69%	0.52%		0.29%	* * *	0.39%	0.29%		0.34%	* * *	0.34%	0.34%		* * *		* * * *					
2,481	* * *	252	2,229		204	* * *	13	191		3,058	* * *	258	2,799		3,835	* * *	293	3,537		* * *	0	* * *	0				Total Votes

		0,100	ر, ا ره	lotal
0	654	3 780	2 168	1
* * *	* * *	3,780	ω	PROVISIONAL
0	88	3,780	394	ELECTION DAY
0	565	3,780	2,771	EARLY VOTE
				0102 CANYON RIM
	309	3,038	2,644	Total
* * *	* * * *	3,038	ω	PROVISIONAL
0	42	3,038	269	ELECTION DAY
	267	3,038	2,372	EARLY VOTE
				0099 CANDLELIGHT
0	267	2,080	1,858	Total
* * *	* * *	2,080	2	PROVISIONAL
0	27	2,080	99	ELECTION DAY
0	239	2,080	1,757	EARLY VOTE
				0093 CALYPSO
_	323	2,756	1,883	Total
* * *	* * *	2,756	2	PROVISIONAL
0	58	2,756	267	ELECTION DAY
	264	2,756	1,614	EARLY VOTE
				0081 BUCKLEY
2	163	1,225	962	Total
0	0	1,225	0	PROVISIONAL
0	40	1,225	155	ELECTION DAY
2	123	1,225	807	EARLY VOTE
				0066 BLOOM
	603	4,616	3,697	Total
* * *	* * *	4,616	4	PROVISIONAL
0	78	4,616	405	ELECTION DAY
	523	4,616	3,288	EARLY VOTE
				0047 AZTEC SPRINGS
Overvotes	Undervotes	Registered Voters	Times Cast	Precinct

Total	PROVISIONAL	ELECTION DAY	EARLY VOTE	0102 CANYON RIM	Total	PROVISIONAL	ELECTION DAY	EARLY VOTE	0099 CANDLELIGHT	Total	PROVISIONAL	ELECTION DAY	EARLY VOTE	0093 CALYPSO	Total	PROVISIONAL	ELECTION DAY	EARLY VOTE	0081 BUCKLEY	Total	PROVISIONAL	ELECTION DAY	EARLY VOTE	0066 BLOOM	Total	PROVISIONAL	ELECTION DAY	EARLY VOTE	0047 AZTEC SPRINGS	Precinct
1,325	* * *	206	1,117		1,223	* * *	132	1,090		822	* * * *	49	772		840	* * *	131	708		466	0	68	398		1,680	***	200	1,479		FREEMAN, MARK A.
52.70%	* * *	67.32%	50.63%		52.40%	* * *	58.15%	51.81%		51.67%	* * *	68.06%	50.86%		53.88%	* * *	62.68%	52.48%		58.47%		59.13%	58.36%		54.32%	* * *	61.16%	53.51%		(NON)
1,170	* * *	100	1,070		1,106	* * *	93	1,011		765	* * *	23	742		698	* * *	76	622		328	0	47	281		1,387	* * *	126	1,260		SMITH, SCOTT (NON)
46.54%	* * *	32.68%	48.50%		47.39%	* * * *	40.97%	48.05%		48.08%	* * *	31.94%	48.88%		44.77%	* * * *	36.36%	46.11%		41.15%		40.87%	41.20%		44.84%	* * *	38.53%	45.59%		

Page: 19 of 125

2.514	0.76%	19	Total
* * * *	* * *	***	PROVISIONAL
306	0.00%	0	ELECTION DAY
2,206	0.86%	19	EARLY VOTE
			0102 CANYON RIM
2,334	0.21%	ر ا	Total
* * *	* * *	* * *	PROVISIONAL
227	0.88%	2	ELECTION DAY
2,104	0.14%	ω	EARLY VOTE
			0099 CANDLELIGHT
1,591	0.25%	4	Total
* * * *	* * * *	* * *	PROVISIONAL
72	0.00%	0	ELECTION DAY
1,518	0.26%	4	EARLY VOTE
			0093 CALYPSO
1,559	1.35%	21	Total
* * *	* * *	* * * * *	PROVISIONAL
209	0.96%	2	ELECTION DAY
1,349	1.41%	19	EARLY VOTE
			0081 BUCKLEY
797	0.38%	ω	Total
0		0	PROVISIONAL
115	0.00%	0	ELECTION DAY
682	0.44%	ω	EARLY VOTE
			0066 BLOOM
3,093	0.84%	26	Total
* * *	* * *	* * *	PROVISIONAL
327	0.31%		ELECTION DAY
2,764	0.90%	25	EARLY VOTE
			0047 AZTEC SPRINGS
Total Votes		Write-in	Precinct

_	114	808	614	Total
0	0	808	0	PROVISIONAL
0	20	808	82	ELECTION DAY
	94	808	532	EARLY VOTE
				0141 CLOVIS
0	131	1,352	930	Total
* * *	* * * * * * * * * * * * * * * * * * * *	1,352	2	PROVISIONAL
0	20	1,352	130	ELECTION DAY
0	111	1,352	798	EARLY VOTE
				0140 CLOVER
ω	748	4,895	4,048	Total
* * *	* * * *	4,895	ر ا	PROVISIONAL
0	106	4,895	405	ELECTION DAY
ω	642	4,895	3,638	EARLY VOTE
				0134 CITRUS GROVES
0	499	3,598	2,885	Total
* * *	* * * *	3,598	2	PROVISIONAL
0	79	3,598	328	ELECTION DAY
0	420	3,598	2,555	EARLY VOTE
				0133 CITRUS GARDENS
0	231	2,059	1,550	Total
* * *	* * * * *	2,059	9	PROVISIONAL
0	38	2,059	226	ELECTION DAY
0	191	2,059	1,315	EARLY VOTE
				0118 CENTENNIAL
2	517	3,107	2,552	Total
* * *	* * *	3,107	ω	PROVISIONAL
	92	3,107	306	ELECTION DAY
	425	3,107	2,243	EARLY VOTE
				0111 CARRIAGE LANE
Overvotes	Undervotes	Registered Voters	Times Cast	Precinct

Total	PROVISIONAL	ELECTION DAY	EARLY VOTE	0141 CLOVIS	Total	PROVISIONAL	ELECTION DAY	EARLY VOTE	0140 CLOVER	Total	PROVISIONAL	ELECTION DAY	EARLY VOTE	0134 CITRUS GROVES	Total	PROVISIONAL	ELECTION DAY	EARLY VOTE	0133 CITRUS GARDENS	Total	PROVISIONAL	ELECTION DAY	EARLY VOTE	0118 CENTENNIAL	Total	PROVISIONAL	ELECTION DAY	EARLY VOTE	0111 CARRIAGE LANE	Precinct
236	0	36	200		410	* * *	65	343		1,848	* * *	189	1,657		1,335	* * *	158	1,177		617	* * *	103	510		925	* * * *	121	804		FREEMAN, MARK A.
47.29%		58.06%	45.77%		51.31%	* * *	59.09%	49.93%		56.05%	* * *	63.21%	55.36%		55.95%	* * *	63.45%	55.13%		46.78%	* * *	54.79%	45.37%		45.50%	* * *	56.81%	44.25%		(NON)
261	0	26	235		384	* * *	44	340		1,416	* * *	109	1,304		1,030	* * *	88	940		692	* * *	84	605		1,093	* * *	91	999		SMITH, SCOTT (NON)
52.30%		41.94%	53.78%		48.06%	* * * *	40.00%	49.49%		42.95%	* * *	36.45%	43.57%		43.17%	* * *	35.34%	44.03%		52.46%	* * *	44.68%	53.83%		53.76%	* * *	42.72%	54.98%		

Page: 21 of 125

499	0.40%	2	Total
0		0	PROVISIONAL
62	0.00%	0	ELECTION DAY
437	0.46%	2	EARLY VOTE
			0141 CLOVIS
799	0.63%	5	Total
* * * *	* * * *	* * *	PROVISIONAL
110	0.91%		ELECTION DAY
687	0.58%	4	EARLY VOTE
			0140 CLOVER
3,297	1.00%	33	Total
* * *	* * * *	* * *	PROVISIONAL
299	0.33%		ELECTION DAY
2,993	1.07%	32	EARLY VOTE
			0134 CITRUS GROVES
2,386	0.88%	21	Total
* * *	* * * *	* * *	PROVISIONAL
249	1.20%	ω	ELECTION DAY
2,135	0.84%	18	EARLY VOTE
			0133 CITRUS GARDENS
1,319	0.76%	10	Total
* * *	* * *	* * *	PROVISIONAL
188	0.53%		ELECTION DAY
1,124	0.80%	9	EARLY VOTE
			0118 CENTENNIAL
2,033	0.74%	15	Total
* * *	* * * *	* * *	PROVISIONAL
213	0.47%		ELECTION DAY
1,817	0.77%	14	EARLY VOTE
			0111 CARRIAGE LANE
Total Votes		Write-in	Precinct
			11 11 11 11 11 11 11 11 11 11 11 11 11

				I OLG
0	500	3.574	2 991	Tatal
0	0	3,574	0	PROVISIONAL
0	83	3,574	334	ELECTION DAY
0	417	3,574	2,657	EARLY VOTE
				0205 DENALI
0	45	337	266	Total
0	0	337	0	PROVISIONAL
0	12	337	55	ELECTION DAY
0	33	337	211	EARLY VOTE
				0195 DALLAS
0	262	1,814	1,568	Total
* * * *	* * *	1,814	4	PROVISIONAL
0	48	1,814	168	ELECTION DAY
0	212	1,814	1,396	EARLY VOTE
				0186 CROCUS
	696	4,788	3,987	Total
* * *	* * * *	4,788	ω	PROVISIONAL
0	123	4,788	530	ELECTION DAY
	573	4,788	3,454	EARLY VOTE
				0185 CRISMON
0	323	3,188	2,619	Total
0	0	3,188	0	PROVISIONAL
0	62	3,188	327	ELECTION DAY
0	261	3,188	2,292	EARLY VOTE
				0177 COVINA
0	178	1,096	932	Total
0	0	1,096	0	PROVISIONAL
0	17	1,096	68	ELECTION DAY
0	161	1,096	864	EARLY VOTE
				0145 COLBY
Overvotes	Undervotes	Registered Voters	Times Cast	Precinct

Total	PROVISIONAL	ELECTION DAY	EARLY VOTE	0205 DENALI	Total	PROVISIONAL	ELECTION DAY	EARLY VOTE	0195 DALLAS	Total	PROVISIONAL	ELECTION DAY	EARLY VOTE	0186 CROCUS	Total	PROVISIONAL	ELECTION DAY	EARLY VOTE	0185 CRISMON	Total	PROVISIONAL	ELECTION DAY	EARLY VOTE	0177 COVINA	Total	PROVISIONAL	ELECTION DAY	EARLY VOTE	0145 COLBY	Precinct
1,251	0	139	1,112		116	0	26	90		726	* * *	87	639		1,655	* * *	234	1,419		1,259	0	146	1,113		407	0	34	373		FREEMAN, MARK
50.22%		55.38%	49.64%		52.49%		60.47%	50.56%		55.59%	* * * *	72.50%	53.97%		50.30%	* * *	57.49%	49.27%		54.83%		55.09%	54.80%		53.98%		66.67%	53.06%		(NON)
1,232	0	111	1,121		103	0	16	87		575	* * *	33	540		1,623	* * *	173	1,449		1,015	0	116	899		343	0	17	326		SMITH, SCOTT (NON)
49.46%		44.22%	50.04%		46.61%		37.21%	48.88%		44.03%	* * * *	27.50%	45.61%		49.33%	* * *	42.51%	50.31%		44.21%		43.77%	44.26%		45.49%		33.33%	46.37%		

Page: 23 of 125

2,491	0.32%	8	Total
0		0	PROVISIONAL
251	0.40%		ELECTION DAY
2,240	0.31%	7	EARLY VOTE
			0205 DENALI
221	0.90%	2	Total
0		0	PROVISIONAL
43	2.33%		ELECTION DAY
178	0.56%		EARLY VOTE
			0195 DALLAS
1,306	0.38%	5	Total
* * *	* * * *	* * *	PROVISIONAL
120	0.00%	0	ELECTION DAY
1,184	0.42%	5	EARLY VOTE
			0186 CROCUS
3,290	0.36%	12	Total
* * *	* * *	* * * * *	PROVISIONAL
407	0.00%	0	ELECTION DAY
2,880	0.42%	12	EARLY VOTE
			0185 CRISMON
2,296	0.96%	22	Total
0		0	PROVISIONAL
265	1.13%	ω	ELECTION DAY
2,031	0.94%	19	EARLY VOTE
			0177 COVINA
754	0.53%	4	Total
0		0	PROVISIONAL
51	0.00%	0	ELECTION DAY
703	0.57%	4	EARLY VOTE
			0145 COLBY
Total Votes		Write-in	Precinct
			_ agc oi

	[1,00	1,000	Total
2	214	7367	1 5 90	1
* * *	* * *	2,364	10	PROVISIONAL
	41	2,364	235	ELECTION DAY
	171	2,364	1,344	EARLY VOTE
				0257 ELLSWORTH PARK
2	532	3,440	2,800	Total
* * *	* * * * *	3,440	2	PROVISIONAL
0	89	3,440	404	ELECTION DAY
2	441	3,440	2,394	EARLY VOTE
				0249 EASTRIDGE
0	531	3,554	3,126	Total
* * *	* * *	3,554	2	PROVISIONAL
0	82	3,554	294	ELECTION DAY
0	449	3,554	2,830	EARLY VOTE
				0248 EASTMARK
0	381	2,748	2,138	Total
* * *	* * *	2,748	6	PROVISIONAL
0	65	2,748	270	ELECTION DAY
0	316	2,748	1,862	EARLY VOTE
				0241 DUKE
0	761	4,756	4,092	Total
* * *	* * * * *	4,756	ω	PROVISIONAL
0	102	4,756	426	ELECTION DAY
0	658	4,756	3,663	EARLY VOTE
				0230 DOBSON RANCH
0	547	3,906	3,256	Total
* * *	* * * *	3,906	ω	PROVISIONAL
0	65	3,906	349	ELECTION DAY
0	482	3,906	2,904	EARLY VOTE
				0211 DESERT HAVEN
Overvotes	Undervotes	Registered Voters	Times Cast	Precinct

Total	PROVISIONAL	ELECTION DAY	EARLY VOTE	0257 ELLSWORTH PARK	Total	PROVISIONAL	ELECTION DAY	EARLY VOTE	0249 EASTRIDGE	Total	PROVISIONAL	ELECTION DAY	EARLY VOTE	0248 EASTMARK	Total	PROVISIONAL	ELECTION DAY	EARLY VOTE	0241 DUKE	Total	PROVISIONAL	ELECTION DAY	EARLY VOTE	0230 DOBSON RANCH	Total	PROVISIONAL	ELECTION DAY	EARLY VOTE	0211 DESERT HAVEN	Precinct
703	* * *	94	605		1,278	* * *	193	1,085		1,250	* * *	113	1,137		897	* * *	122	774		1,404	* * *	173	1,230		1,471	* * *	192	1,278		FREEMAN, MARK A.
51.20%	* * *	48.70%	51.62%		56.40%	* * *	61.27%	55.61%		48.17%	* * *	53.30%	47.75%		51.05%	* * *	59.51%	50.06%		42.15%	* * *	53.40%	40.93%		54.30%	* * *	67.61%	52.77%		(NON)
653	* * *	94	555		966	* * *	120	846		1,336	* * *	98	1,236		846	* * *	83	758		1,899	* * *	150	1,748		1,231	* * *	91	1,138		SMITH, SCOTT (NON)
47.56%	* * * *	48.70%	47.35%		42.63%	* * *	38.10%	43.36%		51.48%	* * *	46.23%	51.91%		48.15%	* * *	40.49%	49.03%		57.01%	* * *	46.30%	58.17%		45.44%	* * *	32.04%	46.99%		

Page: 25 of 125

1,373	1.24%	17	Total
* * *	* * *	* * *	PROVISIONAL
193	2.59%	5	ELECTION DAY
1,172	1.02%	12	EARLY VOTE
			0257 ELLSWORTH PARK
2,266	0.97%	22	Total
* * *	* * *	* * *	PROVISIONAL
315	0.63%	2	ELECTION DAY
1,951	1.03%	20	EARLY VOTE
			0249 EASTRIDGE
2,595	0.35%	9	Total
* * * *	* * *	* * *	PROVISIONAL
212	0.47%		ELECTION DAY
2,381	0.34%	8	EARLY VOTE
			0248 EASTMARK
1,757	0.80%	14	Total
* * *	* * *	* * *	PROVISIONAL
205	0.00%	0	ELECTION DAY
1,546	0.91%	14	EARLY VOTE
			0241 DUKE
3,331	0.84%	28	Total
* * *	* * *	* * *	PROVISIONAL
324	0.31%	_	ELECTION DAY
3,005	0.90%	27	EARLY VOTE
			0230 DOBSON RANCH
2,709	0.26%	7	Total
* * *	* * *	* * *	PROVISIONAL
284	0.35%		ELECTION DAY
2,422	0.25%	6	EARLY VOTE
			0211 DESERT HAVEN
Total Votes		Write-in	Precinct

				-00
2	566	4,190	2.941	Total
* * *	* * * *	4,190	ω	PROVISIONAL
0	152	4,190	547	ELECTION DAY
2	413	4,190	2,391	EARLY VOTE
				0270 ESQUIRE
	354	2,170	1,710	Total
* * *	* * * *	2,170	ω	PROVISIONAL
0	77	2,170	268	ELECTION DAY
	277	2,170	1,439	EARLY VOTE
				0268 ESCONDIDO
	289	1,735	1,592	Total
* * *	* * * *	1,735		PROVISIONAL
0	46	1,735	205	ELECTION DAY
	242	1,735	1,386	EARLY VOTE
				0265 ESCALADE
0	358	3,239	2,792	Total
* * *	* * *	3,239	2	PROVISIONAL
0	61	3,239	308	ELECTION DAY
0	297	3,239	2,482	EARLY VOTE
				0264 ENTZ
0	546	3,408	2,897	Total
* * *	* * * *	3,408	ω	PROVISIONAL
0	80	3,408	290	ELECTION DAY
0	466	3,408	2,604	EARLY VOTE
				0263 ENID PARK
0	535	3,906	3,508	Total
0	0	3,906	0	PROVISIONAL
0	40	3,906	184	ELECTION DAY
0	495	3,906	3,324	EARLY VOTE
				0262 ENCLAVE
Overvotes	Undervotes	Registered Voters	Times Cast	Precinct

Total	PROVISIONAL	ELECTION DAY	EARLY VOTE	0270 ESQUIRE	Total	PROVISIONAL	ELECTION DAY	EARLY VOTE	0268 ESCONDIDO	Total	PROVISIONAL	ELECTION DAY	EARLY VOTE	0265 ESCALADE	Total	PROVISIONAL	ELECTION DAY	EARLY VOTE	0264 ENTZ	Total	PROVISIONAL	ELECTION DAY	EARLY VOTE	0263 ENID PARK	Total	PROVISIONAL	ELECTION DAY	EARLY VOTE	0262 ENCLAVE	Precinct
1,094	* * * *	210	883		737	* * * *	113	621		709	* * *	105	604		1,293	* * *	146	1,146		1,260	* * *	120	1,139		1,397	0	87	1,310		FREEMAN, MARK A.
46.10%	* * *	53.16%	44.69%		54.39%	* * *	59.16%	53.49%		54.45%	* * *	66.04%	52.84%		53.12%	* * *	59.11%	52.45%		53.59%	* * *	57.14%	53.27%		46.99%		60.42%	46.31%		(NON)
1,249	* * *	182	1,066		608	* * *	75	533		591	* * *	54	537		1,130	* * *	101	1,028		1,078	* * *	89	987		1,558	0	55	1,503		SMITH, SCOTT (NON)
52.63%	* * *	46.08%	53.95%		44.87%	* * * *	39.27%	45.91%		45.39%	* * * *	33.96%	46.98%		46.43%	* * *	40.89%	47.05%		45.85%	* * *	42.38%	46.16%		52.40%		38.19%	53.13%		

Page: 27 of 125

2,373	1.26%	30	Total
* * *	* * *	* * *	PROVISIONAL
395	0.76%	ω	ELECTION DAY
1,976	1.37%	27	EARLY VOTE
			0270 ESQUIRE
1,355	0.74%	10	Total
* * *	* * *	* * *	PROVISIONAL
191	1.57%	ω	ELECTION DAY
1,161	0.60%	7	EARLY VOTE
			0268 ESCONDIDO
1,302	0.15%	2	Total
* * *	* * *	* * *	PROVISIONAL
159	0.00%	0	ELECTION DAY
1,143	0.17%	2	EARLY VOTE
			0265 ESCALADE
2,434	0.45%	=	Total
***	* * *	* * *	PROVISIONAL
247	0.00%	0	ELECTION DAY
2,185	0.50%	=	EARLY VOTE
			0264 ENTZ
2,351	0.55%	13	Total
* * *	* * *	* * * *	PROVISIONAL
210	0.48%		ELECTION DAY
2,138	0.56%	12	EARLY VOTE
			0263 ENID PARK
2,973	0.61%	18	Total
0		0	PROVISIONAL
144	1.39%	2	ELECTION DAY
2,829	0.57%	16	EARLY VOTE
			0262 ENCLAVE
Total Votes		Write-in	Precinct

	0	0,00.		ıotai
_	305	3.097	2.655	Total
0	0	3,097	0	PROVISIONAL
0	49	3,097	275	ELECTION DAY
	256	3,097	2,380	EARLY VOTE
				0307 GENE AUTRY
2	384	2,978	2,580	Total
* * *	* * * *	2,978	ω	PROVISIONAL
0	59	2,978	241	ELECTION DAY
2	325	2,978	2,336	EARLY VOTE
				0303 GARY
0	353	2,847	2,405	Total
0	0	2,847	0	PROVISIONAL
0	54	2,847	284	ELECTION DAY
0	299	2,847	2,121	EARLY VOTE
				0295 FREMONT
0	539	4,293	3,706	Total
* * *	* * * *	4,293	ω	PROVISIONAL
0	71	4,293	403	ELECTION DAY
0	468	4,293	3,300	EARLY VOTE
				0280 FENIMORE
0	292	2,394	1,967	Total
* * *	* * * * *	2,394	_1	PROVISIONAL
0	39	2,394	218	ELECTION DAY
0	253	2,394	1,748	EARLY VOTE
				0279 FALCON HILL
	245	2,173	1,591	Total
* * *	* * * *	2,173	4	PROVISIONAL
0	50	2,173	238	ELECTION DAY
	195	2,173	1,349	EARLY VOTE
				0277 FAIRWAY
Overvotes	Undervotes	Registered Voters	Times Cast	Precinct

Total	PROVISIONAL	ELECTION DAY	EARLY VOTE	0307 GENE AUTRY	Total	PROVISIONAL	ELECTION DAY	EARLY VOTE	0303 GARY	Total	PROVISIONAL	ELECTION DAY	EARLY VOTE	0295 FREMONT	Total	PROVISIONAL	ELECTION DAY	EARLY VOTE	0280 FENIMORE	Total	PROVISIONAL	ELECTION DAY	EARLY VOTE	0279 FALCON HILL	Total	PROVISIONAL	ELECTION DAY	EARLY VOTE	0277 FAIRWAY	Precinct
1,342	0	141	1,201		1,060	* * *	109	949		1,139	0	144	995		1,842	* * *	222	1,619		956	* * * *	113	842		666	* * *	98	567		FREEMAN, MARK A.
57.13%		62.39%	56.57%		48.31%	* * *	59.89%	47.24%		55.51%		62.61%	54.61%		58.16%	* * *	66.87%	57.17%		57.07%	* * *	63.13%	56.32%		49.52%	* * *	52.13%	49.18%		(NON)
994	0	83	911		1,124	* * *	71	1,052		909	0	86	823		1,313	* * *	108	1,203		718	* * *	66	652		666	* * *	87	577		SMITH, SCOTT (NON)
42.32%		36.73%	42.91%		51.23%	* * *	39.01%	52.36%		44.30%		37.39%	45.17%		41.46%	* * *	32.53%	42.48%		42.87%	* * *	36.87%	43.61%		49.52%	* * * *	46.28%	50.04%		

Page: 29 of 125

2,349	0.55%	13	Total
0		0	PROVISIONAL
226	0.88%	2	ELECTION DAY
2,123	0.52%	=	EARLY VOTE
			0307 GENE AUTRY
2,194	0.46%	10	Total
* * *	* * *	* * *	PROVISIONAL
182	1.10%	2	ELECTION DAY
2,009	0.40%	8	EARLY VOTE
			0303 GARY
2,052	0.19%	4	Total
0		0	PROVISIONAL
230	0.00%	0	ELECTION DAY
1,822	0.22%	4	EARLY VOTE
			0295 FREMONT
3,167	0.38%	12	Total
* * *	* * *	* * *	PROVISIONAL
332	0.60%	2	ELECTION DAY
2,832	0.35%	10	EARLY VOTE
			0280 FENIMORE
1,675	0.06%		Total
* * *	* * * *	* * *	PROVISIONAL
179	0.00%	0	ELECTION DAY
1,495	0.07%		EARLY VOTE
			0279 FALCON HILL
1,345	0.97%	13	Total
* * *	* * *	* * *	PROVISIONAL
188	1.60%	ω	ELECTION DAY
1,153	0.78%	9	EARLY VOTE
			0277 FAIRWAY
Total Votes		Write-in	Precinct
			1 age: 52 of 152

	1		0,000	lotal
2	592	4 446	3 659	TO+2
* * *	* * *	4,446	9	PROVISIONAL
0	109	4,446	527	ELECTION DAY
2	481	4,446	3,123	EARLY VOTE
				0351 HARMONY PARK
2	389	3,514	2,186	Total
* * *	* * * *	3,514	2	PROVISIONAL
0	97	3,514	420	ELECTION DAY
2	291	3,514	1,764	EARLY VOTE
				0344 GUERRERO
0	567	4,804	4,049	Total
* * *	* * * *	4,804	_	PROVISIONAL
0	82	4,804	413	ELECTION DAY
0	485	4,804	3,635	EARLY VOTE
				0342 GROVES
2	694	5,631	4,629	Total
* * *	* * * * *	5,631	7	PROVISIONAL
0	121	5,631	587	ELECTION DAY
2	572	5,631	4,035	EARLY VOTE
				0336 GREENFIELD PARK
	774	5,269	3,944	Total
* * *	* * * *	5,269	7	PROVISIONAL
	168	5,269	611	ELECTION DAY
0	602	5,269	3,326	EARLY VOTE
				0325 GOLDEN HILLS
0	337	3,568	3,061	Total
* * *	* * * *	3,568	4	PROVISIONAL
0	50	3,568	260	ELECTION DAY
0	286	3,568	2,797	EARLY VOTE
				0321 GLENVIEW
Overvotes	Undervotes	Registered Voters	Times Cast	Precinct

70	PROVISIONAL	ELECTION DAY	EARLY VOTE	0351 HARMONY PARK	To	PROVISIONAL	ELECTION DAY	EARLY VOTE	0344 GUERRERO	To	PROVISIONAL	ELECTION DAY	EARLY VOTE	0342 GROVES	To	PROVISIONAL	ELECTION DAY	EARLY VOTE	0336 GREENFIELD PARK	To	PROVISIONAL	ELECTION DAY	EARLY VOTE	0325 GOLDEN HILLS	Тс	PROVISIONAL	ELECTION DAY	EARLY VOTE	0321 GLENVIEW	Precinct
Total	Ā	λAΥ	E		Total	¥	AY	E S		Total	₽	λAΥ	E		Total	¥	ΑY	E		Total	¥	λAΥ	E E		Total	¥	ΑY	E E		
1,642	* * *	251	1,388		823	* * *	154	669		1,733	* * *	193	1,539		2,093	* * *	279	1,809		1,855	* * *	284	1,569		1,335	* * *	120	1,214		FREEMAN, MARK A. (NON)
53.57%	* * *	60.05%	52.58%		45.85%	* * *	47.68%	45.48%		49.77%	* * *	58.31%	48.86%		53.22%	* * *	59.87%	52.27%		58.54%	* * *	64.25%	57.60%		49.01%	* * *	57.14%	48.35%		(NON)
1,400	* * *	163	1,233		950	* * *	166	783		1,734	* * *	136	1,598		1,811	* * *	183	1,627		1,278	* * * *	148	1,130		1,383	* * *	90	1,291		SMITH, SCOTT (NON)
45.68%	* * *	39.00%	46.70%		52.92%	* * *	51.39%	53.23%		49.80%	* * *	41.09%	50.73%		46.05%	* * *	39.27%	47.01%		40.33%	* * *	33.48%	41.48%		50.77%	* * *	42.86%	51.41%		

Page: 31 of 125

3,065	0.75%	23	Total
* * *	* * *	* * *	PROVISIONAL
418	0.96%	4	ELECTION DAY
2,640	0.72%	19	EARLY VOTE
			0351 HARMONY PARK
1,795	1.23%	22	Total
* * * *	* * *	* * *	PROVISIONAL
323	0.93%	ω	ELECTION DAY
1,471	1.29%	19	EARLY VOTE
			0344 GUERRERO
3,482	0.43%	15	Total
* * *	* * *	* * *	PROVISIONAL
331	0.60%	2	ELECTION DAY
3,150	0.41%	13	EARLY VOTE
			0342 GROVES
3,933	0.74%	29	Total
* * * *	* * *	* * *	PROVISIONAL
466	0.86%	4	ELECTION DAY
3,461	0.72%	25	EARLY VOTE
			0336 GREENFIELD PARK
3,169	1.14%	36	Total
* * *	* * *	* * * *	PROVISIONAL
442	2.26%	10	ELECTION DAY
2,724	0.92%	25	EARLY VOTE
			0325 GOLDEN HILLS
2,724	0.22%	6	Total
* * * *	* * * *	* * *	PROVISIONAL
210	0.00%	0	ELECTION DAY
2,511	0.24%	6	EARLY VOTE
			0321 GLENVIEW
Total Votes		Write-in	Precinct
			1 agc. 51 01 125

	602	4,210	2,982	Total
* * *	* * *	4,210	10	PROVISIONAL
0	152	4,210	616	ELECTION DAY
	447	4,210	2,356	EARLY VOTE
				0394 INDIAN SPRINGS
0	314	2,945	2,159	Total
* * *	* * *	2,945	5	PROVISIONAL
0	77	2,945	395	ELECTION DAY
0	236	2,945	1,759	EARLY VOTE
				0375 HOHOKAM PARK
	480	3,493	3,143	Total
* * *	* * * *	3,493		PROVISIONAL
0	40	3,493	192	ELECTION DAY
	439	3,493	2,950	EARLY VOTE
				0364 HERMOSA VISTA
0	502	3,903	2,619	Total
* * *	* * * *	3,903	w	PROVISIONAL
0	95	3,903	477	ELECTION DAY
0	407	3,903	2,139	EARLY VOTE
				0362 HERITAGE
0	0	0	0	Total
0	0	0	0	PROVISIONAL
0	0	0	0	ELECTION DAY
0	0	0	0	EARLY VOTE
				0359 HAWES
0	200	1,185	858	Total
* * *	* * * *	1,185	w	PROVISIONAL
0	48	1,185	168	ELECTION DAY
0	149	1,185	687	EARLY VOTE
				0353 HARRIS
Overvotes	Undervotes	Registered Voters	Times Cast	Precinct

Total	PROVISIONAL	ELECTION DAY	EARLY VOTE	0394 INDIAN SPRINGS	Total	PROVISIONAL	ELECTION DAY	EARLY VOTE	0375 HOHOKAM PARK	Total	PROVISIONAL	ELECTION DAY	EARLY VOTE	0364 HERMOSA VISTA	Total	PROVISIONAL	ELECTION DAY	EARLY VOTE	0362 HERITAGE	Total	PROVISIONAL	ELECTION DAY	EARLY VOTE	0359 HAWES	Total	PROVISIONAL	ELECTION DAY	EARLY VOTE	0353 HARRIS	Precinct
1,266	* * *	269	993		1,073	* * *	196	874		1,229	* * *	88	1,141		1,142	* * *	216	923		0	0	0	0		353	* * *	74	279		FREEMAN, MARK A.
53.22%	* * *	57.97%	52.04%		58.16%	* * *	61.64%	57.39%		46.17%	* * *	57.89%	45.46%		53.94%	* * *	56.54%	53.29%							53.65%	* * *	61.67%	51.86%		(NON)
1,074	* * *	191	880		761	* * *	120	640		1,419	* * *	64	1,355		961	* * *	166	795		0	0	0	0		299	* * *	45	254		SMITH, SCOTT (NON)
45.15%	* * *	41.16%	46.12%		41.25%	* * * *	37.74%	42.02%		53.31%	* * *	42.11%	53.98%		45.39%	* * *	43.46%	45.90%							45.44%	* * *	37.50%	47.21%		

Page: 33 of 125

2,379	1.64%	39	Total
* * *	* * *	* * *	PROVISIONAL
464	0.86%	4	ELECTION DAY
1,908	1.83%	35	EARLY VOTE
			0394 INDIAN SPRINGS
1,845	0.60%	11	Total
* * *	* * *	* * *	PROVISIONAL
318	0.63%	2	ELECTION DAY
1,523	0.59%	9	EARLY VOTE
			0375 HOHOKAM PARK
2,662	0.53%	14	Total
* * *	* * *	* * *	PROVISIONAL
152	0.00%	0	ELECTION DAY
2,510	0.56%	14	EARLY VOTE
			0364 HERMOSA VISTA
2,117	0.66%	14	Total
* * *	* * *	* * *	PROVISIONAL
382	0.00%	0	ELECTION DAY
1,732	0.81%	14	EARLY VOTE
			0362 HERITAGE
0		0	Total
0		0	PROVISIONAL
0		0	ELECTION DAY
0		0	EARLY VOTE
			0359 HAWES
658	0.91%	6	Total
* * * *	* * *	* * *	PROVISIONAL
120	0.83%		ELECTION DAY
538	0.93%	ъ	EARLY VOTE
			0353 HARRIS
Total Votes		Write-in	Precinct
			rage: 33 of 123

0	335	2,803	2,407	Total
* * *	* * * *	2,803	2	PROVISIONAL
0	45	2,803	220	ELECTION DAY
0	290	2,803	2,185	EARLY VOTE
				0464 LONGBOW
2	480	3,384	2,825	Total
* * *	* * * *	3,384	_	PROVISIONAL
	73	3,384	299	ELECTION DAY
	407	3,384	2,525	EARLY VOTE
				0456 LOBO
0	169	2,396	2,036	Total
* * *	* * * *	2,396	ω	PROVISIONAL
0	28	2,396	250	ELECTION DAY
0	140	2,396	1,783	EARLY VOTE
				0445 LEHI
	322	2,337	1,963	Total
* * *	* * *	2,337		PROVISIONAL
0	61	2,337	233	ELECTION DAY
	260	2,337	1,729	EARLY VOTE
				0444 LEGACY
	511	3,677	3,312	Total
* * *	* * * *	3,677	2	PROVISIONAL
0	29	3,677	151	ELECTION DAY
	481	3,677	3,159	EARLY VOTE
				0438 LAS SENDAS
	527	4,622	3,054	Total
0	2	4,622	=	PROVISIONAL
	125	4,622	581	ELECTION DAY
0	400	4,622	2,462	EARLY VOTE
				0422 KLEINMAN
Overvotes	Undervotes	Registered Voters	Times Cast	Precinct
				•

Total 1,059	PROVISIONAL ****	ELECTION DAY 107	EARLY VOTE 952	0464 LONGBOW	Total 1,224	PROVISIONAL *****	* - * -	ELECTION DAY 115	EARLY VOTE 1,108	0456 LOBO	Total 1,275	PROVISIONAL ****	ELECTION DAY 144	EARLY VOTE 1,129	0445 LEHI	Total 913	PROVISIONAL ****	ELECTION DAY 105	EARLY VOTE 808	0444 LEGACY	Total 1,438	PROVISIONAL ****	ELECTION DAY 78	EARLY VOTE 1,360	0438 LAS SENDAS	Total 1,223	PROVISIONAL 3	ELECTION DAY 235	EARLY VOTE 985	0422 KLEINMAN	Precinct FREEMAN A. (NON)
59 51.11%	***	07 61.14%	52 50.24%		24 52.24%			15 51.11%	08 52.34%		75 68.29%	**	44 64.86%	29 68.72%		13 55.67%	***	05 61.05%	08 55.04%		38 51.36%	**	78 63.93%	50.80%		23 48.42%	3 33.33%	35 51.65%	85 47.77%		
1,004	* * * *	67	935		1,105			110	995		590	* * *	78	512		715	* * *	66	649		1,342	* * *	4	1,297		1,275	رن ن	217	1,053		SMITH, SC (NON)
48.46%	* * * *	38.29%	49.34%		47.16%	***	* 0	48.89%	47.00%		31.60%	* * * *	35.14%	31.16%		43.60%	* * *	38.37%	44.21%		47.93%	* * *	36.07%	48.45%		50.48%	55.56%	47.69%	51.07%		(,

Page: 35 of 125

2,072	0.43%	9	Total
***	* * *	* * *	PROVISIONAL
175	0.57%	_	ELECTION DAY
1,895	0.42%	œ	EARLY VOTE
			0464 LONGBOW
2,343	0.60%	14	Total
* * *	* * *	* * *	PROVISIONAL
225	0.00%	0	ELECTION DAY
2,117	0.66%	14	EARLY VOTE
			0456 LOBO
1,867	0.11%	2	Total
* * *	* * *	* * *	PROVISIONAL
222	0.00%	0	ELECTION DAY
1,643	0.12%	2	EARLY VOTE
			0445 LEHI
1,640	0.73%	12	Total
* * *	* * * *	* * *	PROVISIONAL
172	0.58%		ELECTION DAY
1,468	0.75%	<u>-</u>	EARLY VOTE
			0444 LEGACY
2,800	0.71%	20	Total
* * *	* * *	* * *	PROVISIONAL
122	0.00%	0	ELECTION DAY
2,677	0.75%	20	EARLY VOTE
			0438 LAS SENDAS
2,526	1.11%	28	Total
9	11.11%		PROVISIONAL
455	0.66%	ω	ELECTION DAY
2,062	1.16%	24	EARLY VOTE
			0422 KLEINMAN
Total Votes		Write-in	Precinct
			rage. 33 of 123

0	457	3,435	2,809	Total
* * *	* * * *	3,435	2	PROVISIONAL
0	94	3,435	433	ELECTION DAY
0	362	3,435	2,374	EARLY VOTE
				0512 MESA VISTA
0	263	2,776	1,792	Total
* * *	* * * * *	2,776		PROVISIONAL
0	62	2,776	338	ELECTION DAY
0	200	2,776	1,453	EARLY VOTE
				0511 MESA LINDA
0	164	1,426	1,145	Total
0	0	1,426	0	PROVISIONAL
0	23	1,426	139	ELECTION DAY
0	141	1,426	1,006	EARLY VOTE
				0510 MESA GRAND
0	131	1,460	1,006	Total
* * *	* * * *	1,460	ω	PROVISIONAL
0	35	1,460	177	ELECTION DAY
0	96	1,460	826	EARLY VOTE
				0500 MCAFEE PLACE
0	351	2,989	2,467	Total
* * *	* * * * * *	2,989	2	PROVISIONAL
0	60	2,989	286	ELECTION DAY
0	291	2,989	2,179	EARLY VOTE
				0468 LOS ALAMOS
0	229	1,373	1,002	Total
* * *	* * * *	1,373	5	PROVISIONAL
0	63	1,373	203	ELECTION DAY
0	166	1,373	794	EARLY VOTE
				0466 LONGMORE
Overvotes	Undervotes	Registered Voters	Times Cast	Precinct

*** 484	57.04% **** 55.31%
FREEMAN, MAR 350 350 74 1,004 1,143 1,143 1,143	(NON) 55.73% 52.86% 52.86% 53.18% 61.50% ****

Page: 37 of 125

2,352	0.55%	13	Total
* * *	* * *	* * *	PROVISIONAL
339	0.59%	2	ELECTION DAY
2,012	0.55%	<u>-1</u>	EARLY VOTE
			0512 MESA VISTA
1,529	0.65%	10	Total
* * *	* * *	* * *	PROVISIONAL
276	1.45%	4	ELECTION DAY
1,253	0.48%	6	EARLY VOTE
			0511 MESA LINDA
981	0.51%	ъ	Total
0		0	PROVISIONAL
116	0.00%	0	ELECTION DAY
865	0.58%	ъ	EARLY VOTE
			0510 MESA GRAND
875	0.57%	5	Total
* * *	* * *	* * *	PROVISIONAL
142	0.70%		ELECTION DAY
730	0.55%	4	EARLY VOTE
			0500 MCAFEE PLACE
2,116	0.38%	8	Total
* * *	* * *	* * *	PROVISIONAL
226	0.88%	2	ELECTION DAY
1,888	0.32%	6	EARLY VOTE
			0468 LOS ALAMOS
773	0.78%	6	Total
* * *	* * *	* * *	PROVISIONAL
140	0.71%		ELECTION DAY
628	0.80%	ъ	EARLY VOTE
			0466 LONGMORE
Total Votes		Write-in	Precinct
			Page: 37 OI 123

Pag
P
38
으
125

0	542	2,915	2,526	Total
* * *	* * * * *	2,915	3	PROVISIONAL
0	100	2,915	370	ELECTION DAY
0	440	2,915	2,153	EARLY VOTE
				0597 OVAL
	455	3,428	2,608	Total
* * *	* * * *	3,428	6	PROVISIONAL
0	99	3,428	430	ELECTION DAY
	353	3,428	2,172	EARLY VOTE
				0585 OLD WEST
	279	1,833	1,452	Total
* * *	* * * *	1,833		PROVISIONAL
	59	1,833	245	ELECTION DAY
0	220	1,833	1,206	EARLY VOTE
				0583 OASIS
0	136	1,236	768	Total
* * *	* * * * * *	1,236		PROVISIONAL
0	32	1,236	176	ELECTION DAY
0	104	1,236	591	EARLY VOTE
				0578 OAK PARK
0	0	0	0	Total
0	0	0	0	PROVISIONAL
0	0	0	0	ELECTION DAY
0	0	0	0	EARLY VOTE
				0568 NVP 21
0	0	0	0	Total
0	0	0	0	PROVISIONAL
0	0	0	0	ELECTION DAY
0	0	0	0	EARLY VOTE
				0561 NVP 15
Overvotes	Undervotes	Registered Voters	Times Cast	Precinct
				2000

Total	PROVISIONAL	ELECTION DAY	EARLY VOTE	0597 OVAL	Total	PROVISIONAL	ELECTION DAY	EARLY VOTE	0585 OLD WEST	Total	PROVISIONAL	ELECTION DAY	EARLY VOTE	0583 OASIS	Total	PROVISIONAL	ELECTION DAY	EARLY VOTE	0578 OAK PARK	Total	PROVISIONAL	ELECTION DAY	EARLY VOTE	0568 NVP 21	Total	PROVISIONAL	ELECTION DAY	EARLY VOTE	0561 NVP 15	Precinct
967	* * *	154	813		1,111	* * *	173	938		648	* * *	114	534		313	* * *	79	234		0	0	0	0		0	0	0	0		FREEMAN, MARK A.
48.74%	* * * *	57.04%	47.46%		51.63%	* * *	52.27%	51.60%		55.29%	* * *	61.62%	54.16%		49.53%	* * *	54.86%	48.05%												(NON)
1,002	* * *	116	885		1,026	* * *	155	868		511	* * *	68	442		311	* * *	63	247		0	0	0	0		0	0	0	0		SMITH, SCOTT (NON)
50.50%	* * *	42.96%	51.66%		47.68%	* * *	46.83%	47.74%		43.60%	* * *	36.76%	44.83%		49.21%	* * *	43.75%	50.72%												

Page: 39 of 125

1,984	0.76%	15	Total
* * * *	* * *	* * *	PROVISIONAL
270	0.00%	0	ELECTION DAY
1,713	0.88%	15	EARLY VOTE
			0597 OVAL
2,152	0.70%	15	Total
* * *	* * *	* * *	PROVISIONAL
331	0.91%	ω	ELECTION DAY
1,818	0.66%	12	EARLY VOTE
			0585 OLD WEST
1,172	1.11%	13	Total
* * *	* * *	* * *	PROVISIONAL
185	1.62%	ω	ELECTION DAY
986	1.01%	10	EARLY VOTE
			0583 OASIS
632	1.27%	8	Total
* * *	* * *	* * *	PROVISIONAL
144	1.39%	2	ELECTION DAY
487	1.23%	6	EARLY VOTE
			0578 OAK PARK
0		0	Total
0		0	PROVISIONAL
0		0	ELECTION DAY
0		0	EARLY VOTE
			0568 NVP 21
0		0	Total
0		0	PROVISIONAL
0		0	ELECTION DAY
0		0	EARLY VOTE
			0561 NVP 15
Total Votes		Write-in	Precinct
			Lage: 28 01 TC2

	170	,110	,	lotal
0	126	1 448	906	7-1-1
* * *	* * * *	1,448	2	PROVISIONAL
0	32	1,448	150	ELECTION DAY
0	93	1,448	754	EARLY VOTE
				0632 PENNY LANE
	428	2,385	2,119	Total
* * *	* * * *	2,385	2	PROVISIONAL
0	67	2,385	267	ELECTION DAY
	361	2,385	1,850	EARLY VOTE
				0621 PARKWOOD
0	501	3,259	2,615	Total
* * *	* * * *	3,259	3	PROVISIONAL
0	105	3,259	429	ELECTION DAY
0	395	3,259	2,183	EARLY VOTE
				0605 PALM SHADOWS
	190	1,708	1,249	Total
* * *	* * *	1,708	w	PROVISIONAL
0	48	1,708	218	ELECTION DAY
	140	1,708	1,028	EARLY VOTE
				0603 PALM HARBOR
0	47	483	317	Total
0	0	483	0	PROVISIONAL
0	∞	483	61	ELECTION DAY
0	39	483	256	EARLY VOTE
				0602 PALM GARDENS
0	325	2,685	2,287	Total
* * *	* * * *	2,685		PROVISIONAL
0	38	2,685	227	ELECTION DAY
0	287	2,685	2,059	EARLY VOTE
				0598 PAINTED MOUNTAIN
Overvotes	Undervotes	Registered Voters	Times Cast	Precinct

Total	PROVISIONAL	ELECTION DAY	EARLY VOTE	0632 PENNY LANE	Total	PROVISIONAL	ELECTION DAY	EARLY VOTE	0621 PARKWOOD	Total	PROVISIONAL	ELECTION DAY	EARLY VOTE	0605 PALM SHADOWS	Total	PROVISIONAL	ELECTION DAY	EARLY VOTE	0603 PALM HARBOR	Total	PROVISIONAL	ELECTION DAY	EARLY VOTE	0602 PALM GARDENS	Total	PROVISIONAL	ELECTION DAY	EARLY VOTE	0598 PAINTED MOUNTAIN	Precinct
426	* * *	71	354		846	* * *	134	710		1,226	* * *	202	1,024		671	* * *	116	554		121	0	25	96		971	* * *	103	867		FREEMAN, MARK A.
54.62%	* * *	60.17%	53.56%		50.06%	* * *	67.00%	47.72%		57.99%	* * *	62.35%	57.27%		63.42%	* * *	68.24%	62.46%		44.81%		47.17%	44.24%		49.49%	* * *	54.50%	48.93%		(NON)
342	* * *	47	295		835	* * *	66	769		874	* * *	119	753		377	* * *	52	325		147	0	28	119		982	* * *	83	899		SMITH, SCOTT (NON)
43.85%	* * *	39.83%	44.63%		49.41%	* * * *	33.00%	51.68%		41.34%	* * *	36.73%	42.11%		35.63%	* * * *	30.59%	36.64%		54.44%		52.83%	54.84%		50.05%	* * *	43.92%	50.73%		

Page: 41 of 125

780	1.54%	12	Total
* * *	* * *	* * *	PROVISIONAL
118	0.00%	0	ELECTION DAY
661	1.82%	12	EARLY VOTE
			0632 PENNY LANE
1,690	0.53%	9	Total
* * *	* * *	* * *	PROVISIONAL
200	0.00%	0	ELECTION DAY
1,488	0.60%	9	EARLY VOTE
			0621 PARKWOOD
2,114	0.66%	14	Total
* * *	* * *	* * *	PROVISIONAL
324	0.93%	ω	ELECTION DAY
1,788	0.62%	<u>-1</u>	EARLY VOTE
			0605 PALM SHADOWS
1,058	0.95%	10	Total
* * *	* * * *	* * *	PROVISIONAL
170	1.18%	2	ELECTION DAY
887	0.90%	œ	EARLY VOTE
			0603 PALM HARBOR
270	0.74%	2	Total
0		0	PROVISIONAL
53	0.00%	0	ELECTION DAY
217	0.92%	2	EARLY VOTE
			0602 PALM GARDENS
1,962	0.46%	9	Total
* * *	* * *	* * *	PROVISIONAL
189	1.59%	ω	ELECTION DAY
1,772	0.34%	6	EARLY VOTE
			0598 PAINTED MOUNTAIN
Total Votes		Write-in	Precinct
			1 agc: 11 01 120

	467	3 177	2 953	Total
		0 (,		
* * *	* * *	3 177	2	PROVISIONAL
0	53	3,177	194	ELECTION DAY
	414	3,177	2,757	EARLY VOTE
				0683 REGAL
2	158	1,671	1,112	Total
* * *	* * *	1,671	6	PROVISIONAL
0	36	1,671	218	ELECTION DAY
2	121	1,671	888	EARLY VOTE
				0680 REED PARK
2	516	4,132	3,722	Total
* * *	* * *	4,132	_	PROVISIONAL
0	70	4,132	301	ELECTION DAY
2	445	4,132	3,420	EARLY VOTE
				0676 RED MOUNTAIN
	495	2,890	2,448	Total
* * *	* * * *	2,890	_	PROVISIONAL
	53	2,890	235	ELECTION DAY
0	441	2,890	2,212	EARLY VOTE
				0658 PORTOBELLO
0	252	2,713	2,001	Total
* * *	* * *	2,713		PROVISIONAL
0	61	2,713	273	ELECTION DAY
0	191	2,713	1,727	EARLY VOTE
				0656 PORTER
0	796	5,919	4,592	Total
0	ω	5,919	1	PROVISIONAL
0	11111	5,919	535	ELECTION DAY
0	682	5,919	4,046	EARLY VOTE
				0640 PILGRIM
Overvotes	Undervotes	Registered Voters	Times Cast	Precinct

Total	PROVISIONAL	ELECTION DAY	EARLY VOTE	0683 REGAL	Total	PROVISIONAL	ELECTION DAY	EARLY VOTE	0680 REED PARK	Total	PROVISIONAL	ELECTION DAY	EARLY VOTE	0676 RED MOUNTAIN	Total	PROVISIONAL	ELECTION DAY	EARLY VOTE	0658 PORTOBELLO	Total	PROVISIONAL	ELECTION DAY	EARLY VOTE	0656 PORTER	Total	PROVISIONAL	ELECTION DAY	EARLY VOTE	0640 PILGRIM	Precinct
1,064	* * * *	70	994		432	* * *	86	344		1,393	* * *	119	1,274		1,027	* * *	119	908		1,026	* * *	129	897		2,081	5	255	1,821		FREEMAN, MA
42.82%	* * *	49.65%	42.44%		45.38%	* * * *	47.25%	44.97%		43.48%	* * * *	51.52%	42.85%		52.61%	* * * *	65.75%	51.27%		58.66%	* * *	60.85%	58.40%		54.82%	62.50%	60.14%	54.13%		(NON)
1,413	* * *	69	1,342		515	* * *	95	417		1,791	* * *	111	1,680		917	* * *	62	855		717	* * *	82	634		1,686	ω	166	1,517		SMITH, SCOTT (NON)
56.86%	* * *	48.94%	57.30%		54.10%	* * * *	52.20%	54.51%		55.90%	* * * *	48.05%	56.51%		46.98%	* * * *	34.25%	48.28%		40.99%	* * *	38.68%	41.28%		44.42%	37.50%	39.15%	45.10%		

Page: 43 of 125

2,485	0.32%	8	Total
* * *	* * *	* * *	PROVISIONAL
141	1.42%	2	ELECTION DAY
2,342	0.26%	6	EARLY VOTE
			0683 REGAL
952	0.53%	ъ	Total
* * * *	* * * *	* * *	PROVISIONAL
182	0.55%		ELECTION DAY
765	0.52%	4	EARLY VOTE
			0680 REED PARK
3,204	0.62%	20	Total
* * *	* * * *	* * *	PROVISIONAL
231	0.43%		ELECTION DAY
2,973	0.64%	19	EARLY VOTE
			0676 RED MOUNTAIN
1,952	0.41%	8	Total
* * * *	* * * *	* * *	PROVISIONAL
181	0.00%	0	ELECTION DAY
1,771	0.45%	8	EARLY VOTE
			0658 PORTOBELLO
1,749	0.34%	6	Total
* * *	* * *	* * *	PROVISIONAL
212	0.47%		ELECTION DAY
1,536	0.33%	ъ	EARLY VOTE
			0656 PORTER
3,796	0.76%	29	Total
œ	0.00%	0	PROVISIONAL
424	0.71%	ω	ELECTION DAY
3,364	0.77%	26	EARLY VOTE
			0640 PILGRIM
Total Votes		Write-in	Precinct
			age. To of 125

	((ıotai
0	∞	96	67	Total
0	0	96	0	PROVISIONAL
* * *	* * *	96	7	ELECTION DAY
0	5	96	60	EARLY VOTE
				0792 STRADA
0	67	461	389	Total
0	0	461	0	PROVISIONAL
0	10	461	47	ELECTION DAY
0	57	461	342	EARLY VOTE
				0752 SHEFFIELD
0	58	320	256	Total
* * *	* * * *	320		PROVISIONAL
0	9	320	39	ELECTION DAY
0	49	320	216	EARLY VOTE
				0725 SAN MONTEGO
5	881	5,590	4,634	Total
* * *	* * * *	5,590	8	PROVISIONAL
0	142	5,590	547	ELECTION DAY
5	736	5,590	4,079	EARLY VOTE
				0723 SAN MICHELLE
2	565	3,093	2,677	Total
* * *	* * * * *	3,093	ω	PROVISIONAL
0	121	3,093	470	ELECTION DAY
2	441	3,093	2,204	EARLY VOTE
				0697 ROADMASTER
2	520	3,415	2,627	Total
* * *	* * * * *	3,415	2	PROVISIONAL
0	98	3,415	396	ELECTION DAY
2	422	3,415	2,229	EARLY VOTE
				0695 RIVERVIEW
Overvotes	Undervotes	Registered Voters	Times Cast	Precinct

47.46%
27 49.09%
162 50.31%
23 62.16%
39 48.77%
99 50 00% **********************************
56.
81 48.50%
1,968 52.51%

253 62.47%
1,711 51.26%
1,086 51.47%

210 60.17%
876 49.74%
1,144 54.35%

187 62.75%
956 52.96%
A. (NON)

Page: 45 of 125

59	3 39%	>	Total
0		0	PROVISIONAL
* * *	* * *	* * *	ELECTION DAY
55	3.64%	2	EARLY VOTE
			0792 STRADA
322	0.93%	ω	Total
0		0	PROVISIONAL
37	0.00%	0	ELECTION DAY
285	1.05%	ω	EARLY VOTE
			0752 SHEFFIELD
198	0.51%		Total
* * *	* * *	* * *	PROVISIONAL
30	0.00%	0	ELECTION DAY
167	0.60%		EARLY VOTE
			0725 SAN MONTEGO
3,748	0.83%	31	Total
* * *	* * * *	* * *	PROVISIONAL
405	0.49%	2	ELECTION DAY
3,338	0.87%	29	EARLY VOTE
			0723 SAN MICHELLE
2,110	0.38%	8	Total
* * *	* * * *	* * *	PROVISIONAL
349	0.29%		ELECTION DAY
1,761	0.40%	7	EARLY VOTE
			0697 ROADMASTER
2,105	0.95%	20	Total
* * *	* * * *	* * * * *	PROVISIONAL
298	0.67%	2	ELECTION DAY
1,805	1.00%	18	EARLY VOTE
			0695 RIVERVIEW
Total Votes		Write-in	Precinct
			1 agc. 13 O. 120

	1			100
	252	1,756	1.608	Total
0	0	1,756	0	PROVISIONAL
0	19	1,756	94	ELECTION DAY
	233	1,756	1,514	EARLY VOTE
				0861 USERY PASS
* * *	* * * * * *	4	4	Total
0	0	4	0	PROVISIONAL
* * *	* * * *	4	2	ELECTION DAY
* * *	* * * *	4	2	EARLY VOTE
				0848 TRES
	544	4,546	3,800	Total
* * *	* * * *	4,546	2	PROVISIONAL
0	93	4,546	497	ELECTION DAY
	451	4,546	3,301	EARLY VOTE
				0840 TONTO
	197	2,142	1,731	Total
* * *	* * * *	2,142	2	PROVISIONAL
0	32	2,142	185	ELECTION DAY
	165	2,142	1,544	EARLY VOTE
				0833 TIERRA ESTE
2	845	5,868	5,044	Total
* * *	* * * *	5,868	ω	PROVISIONAL
0	90	5,868	441	ELECTION DAY
2	754	5,868	4,600	EARLY VOTE
				0810 SUNLAND VILLAGE
0	588	4,808	3,848	Total
* * *	* * * * *	4,808	2	PROVISIONAL
0	100	4,808	494	ELECTION DAY
0	487	4,808	3,352	EARLY VOTE
				0801 SUN TRAILS
Overvotes	Undervotes	Registered Voters	Times Cast	Precinct

Total	PROVISIONAL	ELECTION DAY	EARLY VOTE	0861 USERY PASS	Total	PROVISIONAL	ELECTION DAY	EARLY VOTE	0848 TRES	Total	PROVISIONAL	ELECTION DAY	EARLY VOTE	0840 TONTO	Total	PROVISIONAL	ELECTION DAY	EARLY VOTE	0833 TIERRA ESTE	Total	PROVISIONAL	ELECTION DAY	EARLY VOTE	0810 SUNLAND VILLAGE	Total	PROVISIONAL	ELECTION DAY	EARLY VOTE	0801 SUN TRAILS	Precinct
666	0	42	624		* * *	0	* * *	* * *		1,909	* * *	251	1,657		828	* * *	89	737		2,333	* * *	227	2,104		1,788	* * *	273	1,514		FREEMAN, MARK A.
49.15%		56.00%	48.75%		* * *		* * *	* * *		58.65%	* * *	62.13%	58.16%		54.01%	* * *	58.17%	53.48%		55.59%	* * *	64.67%	54.73%		54.85%	* * *	69.29%	52.84%		(NON)
686	0	33	653		* * *	0	* * *	* * *		1,328	* * *	149	1,178		700	* * *	64	636		1,834	* * *	121	1,713		1,449	* * *	120	1,329		SMITH, SCOTT (NON)
50.63%		44.00%	51.02%		* * * *		* * *	* * * *		40.80%	* * *	36.88%	41.35%		45.66%	* * * *	41.83%	46.15%		43.70%	* * * *	34.47%	44.56%		44.45%	* * *	30.46%	46.39%		

Page: 47 of 125

1,355	0.22%	3	Total
0		0	PROVISIONAL
75	0.00%	0	ELECTION DAY
1,280	0.23%	ω	EARLY VOTE
			0861 USERY PASS
* * * *	* * * *	* * *	Total
0		0	PROVISIONAL
* * *	* * * *	* * *	ELECTION DAY
* * * *	* * * * *	* * * *	EARLY VOTE
			0848 TRES
3,255	0.55%	18	Total
* * *	* * * *	* * *	PROVISIONAL
404	0.99%	4	ELECTION DAY
2,849	0.49%	14	EARLY VOTE
			0840 TONTO
1,533	0.33%	ъ	Total
* * *	* * * *	* * * *	PROVISIONAL
153	0.00%	0	ELECTION DAY
1,378	0.36%	5	EARLY VOTE
			0833 TIERRA ESTE
4,197	0.71%	30	Total
* * *	* * *	* * *	PROVISIONAL
351	0.85%	3	ELECTION DAY
3,844	0.70%	27	EARLY VOTE
			0810 SUNLAND VILLAGE
3,260	0.71%	23	Total
* * * *	* * * *	* * *	PROVISIONAL
394	0.25%		ELECTION DAY
2,865	0.77%	22	EARLY VOTE
			0801 SUN TRAILS
Total Votes		Write-in	Precinct

71	38,070	286,270	231,896	Electionwide - Total
0	609	3,885	3,129	Total
* * *	* * * * *	3,885	7	PROVISIONAL
0	120	3,885	428	ELECTION DAY
0	485	3,885	2,694	EARLY VOTE
				0927 WOODGLEN
ω	558	3,399	2,846	Total
* * *	* * * *	3,399	4	PROVISIONAL
ω	88	3,399	336	ELECTION DAY
0	469	3,399	2,506	EARLY VOTE
				0916 WILLIAMS FIELD
0	193	1,369	1,123	Total
* * *	* * * * *	1,369	2	PROVISIONAL
0	22	1,369	91	ELECTION DAY
0	170	1,369	1,030	EARLY VOTE
				0909 WIER
0	283	2,817	2,186	Total
* * *	* * * *	2,817	5	PROVISIONAL
0	45	2,817	301	ELECTION DAY
0	235	2,817	1,880	EARLY VOTE
				0901 WESTWOOD
1	557	3,432	2,835	Total
* * *	* * *	3,432		PROVISIONAL
1	94	3,432	357	ELECTION DAY
0	462	3,432	2,477	EARLY VOTE
				0886 WATER WORKS
0	377	3,259	2,661	Total
* * *	* * * *	3,259	ω	PROVISIONAL
0	65	3,259	338	ELECTION DAY
0	310	3,259	2,320	EARLY VOTE
				0863 VALENCIA GROVES
Overvotes	Undervotes	Registered Voters	Times Cast	Precinct

County - Total	Electionwide - Total	Total	PROVISIONAL	ELECTION DAY	EARLY VOTE	0927 WOODGLEN	Total	PROVISIONAL	ELECTION DAY	EARLY VOTE	0916 WILLIAMS FIELD	Total	PROVISIONAL	ELECTION DAY	EARLY VOTE	0909 WIER	Total	PROVISIONAL	ELECTION DAY	EARLY VOTE	0901 WESTWOOD	Total	PROVISIONAL	ELECTION DAY	EARLY VOTE	0886 WATER WORKS	Total	PROVISIONAL	ELECTION DAY	EARLY VOTE	0863 VALENCIA GROVES	Precinct
101,808	101,808	1,189	* * *	162	1,026		1,353	* * *	157	1,193		493	* * *	34	458		1,099	* * * *	154	943		1,025	* * *	156	869		1,226	* * *	161	1,065		FREEMAN, MARK A.
52.54%	52.54%	47.18%	* * *	52.60%	46.45%		59.21%	* * *	64.08%	58.57%		53.01%	* * *	49.28%	53.26%		57.75%	* * *	60.16%	57.33%		45.02%	* * *	59.54%	43.13%		53.68%	* * *	58.97%	52.99%		(NON)
90,704	90,704	1,308	* * *	142	1,165		910	* * * *	82	828		433	* * *	35	398		795	* * *	102	693		1,238	* * * *	104	1,134		1,051	* * * *	112	938		SMITH, SCOTT (NON)
46.81%	46.81%	51.90%	* * *	46.10%	52.74%		39.82%	* * * *	33.47%	40.65%		46.56%	* * * *	50.72%	46.28%		41.78%	* * * *	39.84%	42.13%		54.37%	* * * *	39.69%	56.28%		46.02%	* * * *	41.03%	46.67%		

Page: 49 of 125

193,755	0.64%	1,243	County - Total
193,755	0.64%	1,243	Electionwide - Total
2,520	0.91%	23	Total
* * *	* * *	* * *	PROVISIONAL
308	1.30%	4	ELECTION DAY
2,209	0.81%	18	EARLY VOTE
			0927 WOODGLEN
2,285	0.96%	22	Total
* * *	* * *	* * *	PROVISIONAL
245	2.45%	6	ELECTION DAY
2,037	0.79%	16	EARLY VOTE
			0916 WILLIAMS FIELD
930	0.43%	4	Total
* * *	* * *	* * *	PROVISIONAL
69	0.00%	0	ELECTION DAY
860	0.47%	4	EARLY VOTE
			0909 WIER
1,903	0.47%	9	Total
* * *	* * * *	* * *	PROVISIONAL
256	0.00%	0	ELECTION DAY
1,645	0.55%	9	EARLY VOTE
			0901 WESTWOOD
2,277	0.61%	14	Total
* * *	* * *	* * *	PROVISIONAL
262	0.76%	2	ELECTION DAY
2,015	0.60%	12	EARLY VOTE
			0886 WATER WORKS
2,284	0.31%	7	Total
* * *	* * *	* * *	PROVISIONAL
273	0.00%	0	ELECTION DAY
2,010	0.35%	7	EARLY VOTE
			0863 VALENCIA GROVES
Total Votes		Write-in	Precinct

Page: 50 of 125 11/16/2024 11:16:15 AM

Mesa Dist 1-Councilmember (Vote for 1) ****- Insufficient Turnout to Protect Voter Privacy

0	183	678	519	Total
***	***	678	ω	PROVISIONAL
0	32	678	72	ELECTION DAY
0	150	678	444	EARLY VOTE
				0241 DUKE
0	765	3,188	2,619	Total
0	0	3,188	0	PROVISIONAL
0	126	3,188	327	ELECTION DAY
0	639	3,188	2,292	EARLY VOTE
				0177 COVINA
0	166	817	614	Total
* * *	* * *	817		PROVISIONAL
0	20	817	68	ELECTION DAY
0	146	817	545	EARLY VOTE
				0140 CLOVER
0	787	3,038	2,644	Total
**	***	3,038	3	PROVISIONAL
0	97	3,038	269	ELECTION DAY
0	690	3,038	2,372	EARLY VOTE
				0099 CANDLELIGHT
1	940	4,054	3,431	Total
* * *	* * *	4,054	_	PROVISIONAL
0	118	4,054	326	ELECTION DAY
_	822	4,054	3,104	EARLY VOTE
				0028 ARBOLEDA
				Electionwide
				County
Overvotes	Undervotes	Registered Voters	Times Cast	Precinct

60.71%	204	38.10%	128	Total
	* * *	* * *	* * *	PROVISIONAL
47.50%	19	52.50%	21	ELECTION DAY
62.24%	183	36.39%	107	EARLY VOTE
				0241 DUKE
45.58%	845	53.72%	996	Total
	0		0	PROVISIONAL
46.27%	93	52.24%	105	ELECTION DAY
45.49%	752	53.90%	891	EARLY VOTE
				0177 COVINA
54.69%	245	44.64%	200	Total
	* * *	* * *	* * * *	PROVISIONAL
50.00%	24	47.92%	23	ELECTION DAY
55.14%	220	44.36%	177	EARLY VOTE
				0140 CLOVER
45.45%	844	53.96%	1,002	Total
	* * *	* * *	* * *	PROVISIONAL
36.05%	62	62.21%	107	ELECTION DAY
46.49%	782	53.03%	892	EARLY VOTE
				0099 CANDLELIGHT
43.45%	1,082	56.14%	1,398	Total
	* * *	* * *	* * *	PROVISIONAL
33.65%	70	65.87%	137	ELECTION DAY
44.37%	1,012	55.24%	1,260	EARLY VOTE
				0028 ARBOLEDA
				Electionwide
				County
,	WILLIAMS, RON (NON)		ADAMS, RICH (NON)	Precinct

Page: 51 of 125

1.19%	4	Total
* * *	* * *	PROVISIONAL
0.00%	0	ELECTION DAY
1.36%	4	EARLY VOTE
		0241 DUKE
0.70%	13	Total
	0	PROVISIONAL
1.49%	ω	ELECTION DAY
0.60%	10	EARLY VOTE
		0177 COVINA
0.67%	ω	Total
* * *	* * *	PROVISIONAL
2.08%		ELECTION DAY
0.50%	2	EARLY VOTE
		0140 CLOVER
0.59%	=======================================	Total
* * *	* * *	PROVISIONAL
1.74%	ω	ELECTION DAY
0.48%	8	EARLY VOTE
		0099 CANDLELIGHT
0.40%	10	Total
* * *	* * *	PROVISIONAL
0.48%		ELECTION DAY
0.39%	9	EARLY VOTE
		0028 ARBOLEDA
		Electionwide
		County
	Write-in	Precinct

_	792	2,989	2,467	Total
* * *	* * *	2,989	2	PROVISIONAL
0	124	2,989	286	ELECTION DAY
	668	2,989	2,179	EARLY VOTE
				0468 LOS ALAMOS
0	294	899	793	Total
* * * *	* * * *	899		PROVISIONAL
0	27	899	63	ELECTION DAY
0	267	899	729	EARLY VOTE
				0464 LONGBOW
	612	2,396	2,036	Total
* * *	* * * *	2,396	ω	PROVISIONAL
0	92	2,396	250	ELECTION DAY
	518	2,396	1,783	EARLY VOTE
				0445 LEHI
2	611	2,945	2,159	Total
* * * *	* * * *	2,945	5	PROVISIONAL
	131	2,945	395	ELECTION DAY
	479	2,945	1,759	EARLY VOTE
				0375 HOHOKAM PARK
0	1,417	4,804	4,049	Total
* * *	* * * *	4,804		PROVISIONAL
0	165	4,804	413	ELECTION DAY
0	1,252	4,804	3,635	EARLY VOTE
				0342 GROVES
	944	3,568	3,061	Total
* * *	* * * *	3,568	4	PROVISIONAL
0	107	3,568	260	ELECTION DAY
	836	3,568	2,797	EARLY VOTE
				0321 GLENVIEW
Overvotes	Undervotes	Registered Voters	Times Cast	Precinct

	55 20%	924	Total
	* * *	* * *	PROVISIONAL
	53.09%	86	ELECTION DAY
	55.50%	838	EARLY VOTE
			0468 LOS ALAMOS
195	60.92%	304	Total
* * *	* * *	* * *	PROVISIONAL
	66.67%	24	ELECTION DAY
183	60.39%	279	EARLY VOTE
			0464 LONGBOW
547	61.35%	873	Total
* * *	* * *	* * *	PROVISIONAL
	62.66%	99	ELECTION DAY
489	61.16%	773	EARLY VOTE
			0445 LEHI
819	46.38%	717	Total
**	* * *	* * *	PROVISIONAL
134	47.91%	126	ELECTION DAY
683	46.05%	589	EARLY VOTE
			0375 HOHOKAM PARK
1,330	49.20%	1,295	Total
* * *	* * *	* * *	PROVISIONAL
116	52.42%	130	ELECTION DAY
1,213	48.89%	1,165	EARLY VOTE
			0342 GROVES
968	54.16%	1,146	Total
* * *	* * *	* * *	PROVISIONAL
	54.90%	84	ELECTION DAY
897	54.13%	1,061	EARLY VOTE
			0321 GLENVIEW
WILLIAMS, RON		ADAMS, RICH (NON)	Precinct

Page: 53 of 125

1,674	0.36%	6	Total
* * *	* * *	* * *	PROVISIONAL
162	0.62%		ELECTION DAY
1,510	0.33%	5	EARLY VOTE
			0468 LOS ALAMOS
499	0.00%	0	Total
* * *	* * *	* * *	PROVISIONAL
36	0.00%	0	ELECTION DAY
462	0.00%	0	EARLY VOTE
			0464 LONGBOW
1,423	0.21%	ω	Total
* * *	* * *	* * *	PROVISIONAL
158	0.63%		ELECTION DAY
1,264	0.16%	2	EARLY VOTE
			0445 LEHI
1,546	0.65%	10	Total
* * *	* * *	* * *	PROVISIONAL
263	1.14%	ω	ELECTION DAY
1,279	0.55%	7	EARLY VOTE
			0375 HOHOKAM PARK
2,632	0.27%	7	Total
* * *	* * * *	* * *	PROVISIONAL
248	0.81%	2	ELECTION DAY
2,383	0.21%	5	EARLY VOTE
			0342 GROVES
2,116	0.09%	2	Total
* * *	* * *	* * *	PROVISIONAL
153	0.00%	0	ELECTION DAY
1,960	0.10%	2	EARLY VOTE
			0321 GLENVIEW
Total Votes		Write-in	Precinct
			Page: 33 Of 123

0	562	2,713	2,001	Total
* * *	* * * *	2,713	_1	PROVISIONAL
0	99	2,713	273	ELECTION DAY
0	463	2,713	1,727	EARLY VOTE
				0656 PORTER
0	912	4,266	3,204	Total
0	ω	4,266	=======================================	PROVISIONAL
0	147	4,266	444	ELECTION DAY
0	762	4,266	2,749	EARLY VOTE
				0640 PILGRIM
2	385	1,708	1,249	Total
* * *	* * * *	1,708	ω	PROVISIONAL
0	80	1,708	218	ELECTION DAY
2	302	1,708	1,028	EARLY VOTE
				0603 PALM HARBOR
0	83	483	317	Total
0	0	483	0	PROVISIONAL
0	20	483	61	ELECTION DAY
0	63	483	256	EARLY VOTE
				0602 PALM GARDENS
	158	951	584	Total
0	0	951	0	PROVISIONAL
0	29	951	125	ELECTION DAY
	129	951	459	EARLY VOTE
				0578 OAK PARK
	903	3,435	2,809	Total
* * *	* * *	3,435	2	PROVISIONAL
	168	3,435	433	ELECTION DAY
0	734	3,435	2,374	EARLY VOTE
				0512 MESA VISTA
Overvotes	Undervotes	Registered Voters	Times Cast	Precinct

				0656 PORTER					0640 PILGRIM					0603 PALM					0602 PALN					0578 OAK PARK					0512 MESA	Precinct
Total	PROVISIONAL	ELECTION DAY	EARLY VOTE	ΓER	Total	PROVISIONAL	ELECTION DAY	EARLY VOTE	RIM	Total	PROVISIONAL	ELECTION DAY	EARLY VOTE	/ HARBOR	Total	PROVISIONAL	ELECTION DAY	EARLY VOTE	PALM GARDENS	Total	PROVISIONAL	ELECTION DAY	EARLY VOTE	PARK	Total	PROVISIONAL	ELECTION DAY	EARLY VOTE	A VISTA	
	4										4															*				ADAMS, RIC
692	* * *	87	604		1,104	ω	173	928		415	* * *	70	345		98	0	22	76		166	0	40	126		853	* * *	127	725		(NON)
48.09%	* * *	50.00%	47.78%		48.17%	37.50%	58.25%	46.70%		48.14%	* * * *	50.72%	47.65%		41.88%		53.66%	39.38%		39.06%		41.67%	38.30%		44.78%	* * *	48.11%	44.21%		
740	* * * *	84	656		1,175	5	122	1,048		442	* * *	65	377		135	0	19	116		255	0	54	201		1,042	* * *	137	905		WILLIAMS,
51.42%	* * * *	48.28%	51.90%		51.27%	62.50%	41.08%	52.74%		51.28%	* * * *	47.10%	52.07%		57.69%		46.34%	60.10%		60.00%		56.25%	61.09%		54.70%	* * * *	51.89%	55.18%		

Page: 55 of 125

1,439	0.49%	7	Total
* * *	* * *	* * *	PROVISIONAL
174	1.72%	ω	ELECTION DAY
1,264	0.32%	4	EARLY VOTE
			0656 PORTER
2,292	0.57%	13	Total
8	0.00%	0	PROVISIONAL
297	0.67%	2	ELECTION DAY
1,987	0.55%	=======================================	EARLY VOTE
			0640 PILGRIM
862	0.58%	ъ	Total
* * *	* * *	* * *	PROVISIONAL
138	2.17%	ω	ELECTION DAY
724	0.28%	2	EARLY VOTE
			0603 PALM HARBOR
234	0.43%		Total
0		0	PROVISIONAL
41	0.00%	0	ELECTION DAY
193	0.52%		EARLY VOTE
			0602 PALM GARDENS
425	0.94%	4	Total
0		0	PROVISIONAL
96	2.08%	2	ELECTION DAY
329	0.61%	2	EARLY VOTE
			0578 OAK PARK
1,905	0.52%	10	Total
* * *	* * * *	* * *	PROVISIONAL
264	0.00%	0	ELECTION DAY
1,640	0.61%	10	EARLY VOTE
			0512 MESA VISTA
Total Votes		Write-in	Precinct
			- 290.

400 Undervotes ***** 10,977	County - Total 36,291 45,078	Electionwide - Total 36,291 45,078	Total 4 4	PROVISIONAL 0 4	ELECTION DAY 2 4	EARLY VOTE 2 4	0848 TRES	Total 1,731 2,142	PROVISIONAL 2 2,142	ELECTION DAY 185 2,142	EARLY VOTE 1,544 2,142	0833 TIERRA ESTE	Times Cast Registered Voters
	10,977	10,977	* * *	0	* * *	* * *		459	* * *	59	400		Undervotes

County - Total	Electionwide - Total	Total	PROVISIONAL	ELECTION DAY	EARLY VOTE	0848 TRES	Total	PROVISIONAL	ELECTION DAY	EARLY VOTE	0833 TIERRA ESTE	Precinct
12,971	12,971	* * *	0	* * *	* * *		660	* * *	72	587		ADAMS, RICH (NON)
51.26%	51.26%	* * * *		* * *	* * *		51.89%	* * *	57.14%	51.31%		
12,211	12,211	* * * *	0	* * *	* * *		599	* * *	53	545		WILLIAMS, RON (NON)
48.26%	48.26%	* * *		* * *	* * *		47.09%	* * *	42.06%	47.64%		

Page: 57 of 125

25,304	0.48%	122	County - Total
25,304	0.48%	122	Electionwide - Total
***	* * *	* * *	Total
		0	PROVISIONAL
* * *	* * *	* * *	ELECTION DAY
***	* * *	* * *	EARLY VOTE
			0848 TRES
1,272	1.02%	13	Total
***	* * *	* * *	PROVISIONAL
126	0.79%		ELECTION DAY
1,144	1.05%	12	EARLY VOTE
			0833 TIERRA ESTE
Total Votes		Write-in	Precinct

Page: 58 of 125 11/16/2024 11:16:15 AM

Mesa-QUESTION 1 (Vote for 1) **** - Insufficient Turnout to Protect Voter Privacy

	0	400	3,795	3,032	Total
	* * *	* * *	3,795		PROVISIONAL
	0	60	3,795	333	ELECTION DAY
	0	339	3,795	2,698	EARLY VOTE
0042 AUGUST					0042 AUGUSTA RANCH
	0	30	296	247	Total
	* * *	* * * *	296		PROVISIONAL
	0	ω	296	20	ELECTION DAY
	0	26	296	226	EARLY VOTE
0038 ASPEN					0038 ASPEN
		299	4,054	3,431	Total
	* * * *	* * * * * *	4,054		PROVISIONAL
	0	47	4,054	326	ELECTION DAY
		252	4,054	3,104	EARLY VOTE
0028 ARBOLE					0028 ARBOLEDA
	0	466	5,028	4,439	Total
	* * *	* * * * * *	5,028	7	PROVISIONAL
	0	57	5,028	378	ELECTION DAY
	0	406	5,028	4,054	EARLY VOTE
0026 APACHE					0026 APACHE WELLS
	* * * *	* * * *	0		Total
	0	0	0	0	PROVISIONAL
	* * *	* * *	0		ELECTION DAY
	0	0	0	0	EARLY VOTE
0024 APACHE					0024 APACHE
Electi					Electionwide
Co					County
Precinct	Overvotes	Undervotes	Registered Voters	Times Cast	Precinct

		ш		0042 AUGUSTA RANCH			ш		0038 ASPEN			ш		0028 ARBOLEDA			m		0026 APACHE WELLS			ш		0024 APACHE	Electionwide	County	Precinct
Total	PROVISIONAL	ELECTION DAY	EARLY VOTE	RANCH	Total	PROVISIONAL	ELECTION DAY	EARLY VOTE		Total	PROVISIONAL	ELECTION DAY	EARLY VOTE	IF.	Total	PROVISIONAL	ELECTION DAY	EARLY VOTE	VELLS	Total	PROVISIONAL	ELECTION DAY	EARLY VOTE		าwide	nty	
1,883	* * *	176	1,707		149	* * *	=======================================	138		1,926	* * *	166	1,760		2,482	* * *	180	2,299		* * * *	0	* * *	0				YES (NON)
71.54%	* * *	64.47%	72.36%		68.66%	* * * *	64.71%	69.00%		61.51%	* * * *	59.50%	61.73%		62.47%	* * *	56.07%	63.02%		* * *		* * * *					(1217)
749	* * *	97	652		68	* * *	6	62		1,205	* * *	113	1,091		1,491	* * *	141	1,349		* * *	0	* * *	0				NO (NON)
28.46%	* * *	35.53%	27.64%		31.34%	* * * *	35.29%	31.00%		38.49%	* * * *	40.50%	38.27%		37.53%	* * * *	43.93%	36.98%		* * *		* * * *					
2,632	* * *	273	2,359		217	* * *	17	200		3,131	* * *	279	2,851		3,973	* * *	321	3,648		* * *	0	* * *	0				Total Votes

-	427	2 700	2 1 7 0	
* * *	* * *	3,780	ω	PROVISIONAL
0	73	3,780	394	ELECTION DAY
0	363	3,780	2,771	EARLY VOTE
				0102 CANYON RIM
_	248	3,038	2,644	Total
* * *	* * * *	3,038	ω	PROVISIONAL
0	34	3,038	269	ELECTION DAY
	213	3,038	2,372	EARLY VOTE
				0099 CANDLELIGHT
0	173	2,080	1,858	Total
* * *	* * *	2,080	2	PROVISIONAL
0	19	2,080	99	ELECTION DAY
0	153	2,080	1,757	EARLY VOTE
				0093 CALYPSO
0	213	2,756	1,883	Total
* * *	* * * *	2,756	2	PROVISIONAL
0	39	2,756	267	ELECTION DAY
0	173	2,756	1,614	EARLY VOTE
				0081 BUCKLEY
0	114	1,225	962	Total
0	0	1,225	0	PROVISIONAL
0	27	1,225	155	ELECTION DAY
0	87	1,225	807	EARLY VOTE
				0066 BLOOM
0	363	4,616	3,697	Total
* * * *	* * *	4,616	4	PROVISIONAL
0	66	4,616	405	ELECTION DAY
0	296	4,616	3,288	EARLY VOTE
				0047 AZTEC SPRINGS
Overvotes	Undervotes	Registered Voters	Times Cast	Precinct

* * *	* * *	* * *	* * * *	* * *	PROVISIONAL
321	37.07%	119	62.93%	202	ELECTION DAY
2,408	27.57%	664	72.43%	1,744	EARLY VOTE
					0102 CANYON RIM
2,395	36.53%	875	63.47%	1,520	Total
* * *	* * * *	* * *	* * * *	* * *	PROVISIONAL
235	49.79%	117	50.21%	118	ELECTION DAY
2,158	35.03%	756	64.97%	1,402	EARLY VOTE
					0099 CANDLELIGHT
1,685	32.34%	545	67.66%	1,140	Total
* * *	* * * *	* * *	* * *	* * *	PROVISIONAL
80	47.50%	38	52.50%	42	ELECTION DAY
1,604	31.55%	506	68.45%	1,098	EARLY VOTE
					0093 CALYPSO
1,670	24.73%	413	75.27%	1,257	Total
* * *	* * * *	* * *	* * * *	* * *	PROVISIONAL
228	34.21%	78	65.79%	150	ELECTION DAY
1,441	23.18%	334	76.82%	1,107	EARLY VOTE
					0081 BUCKLEY
848	33.02%	280	66.98%	568	Total
0		0		0	PROVISIONAL
128	43.75%	56	56.25%	72	ELECTION DAY
720	31.11%	224	68.89%	496	EARLY VOTE
					0066 BLOOM
3,334	31.13%	1,038	68.87%	2,296	Total
* * *	* * * *	* * *	* * * *	* * *	PROVISIONAL
339	36.58%	124	63.42%	215	ELECTION DAY
2,992	30.51%	913	69.49%	2,079	EARLY VOTE
					0047 AZTEC SPRINGS
Total Votes		NO (NON)		YES (NON)	Precinct

P
a
Q
Œ
0
0
0
7
\vdash
2
ū

_	2	αUα	5	
	3 0	808		PROVISIONAL
	5 5	000	0 00	
0	12	808	83	ELECTION DAY
0	69	808	532	EARLY VOTE
				0141 CLOVIS
0	105	1,352	930	Total
* * *	* * *	1,352	2	PROVISIONAL
0	21	1,352	130	ELECTION DAY
0	83	1,352	798	EARLY VOTE
				0140 CLOVER
0	437	4,895	4,048	Total
* * *	* * *	4,895	5	PROVISIONAL
0	67	4,895	405	ELECTION DAY
0	369	4,895	3,638	EARLY VOTE
				0134 CITRUS GROVES
0	339	3,598	2,885	Total
* * *	* * *	3,598	2	PROVISIONAL
0	59	3,598	328	ELECTION DAY
0	280	3,598	2,555	EARLY VOTE
				0133 CITRUS GARDENS
0	152	2,059	1,550	Total
* * *	* * * *	2,059	9	PROVISIONAL
0	24	2,059	226	ELECTION DAY
0	127	2,059	1,315	EARLY VOTE
				0118 CENTENNIAL
0	324	3,107	2,552	Total
* * *	* * *	3,107	ω	PROVISIONAL
0	57	3,107	306	ELECTION DAY
0	267	3,107	2,243	EARLY VOTE
				0111 CARRIAGE LANE
Overvotes	Undervotes	Registered Voters	Times Cast	Precinct

	PROVISIONAL	ELECTION DAY	EARLY VOTE	0141 CLOVIS		PROVISIONAL	ELECTION DAY	EARLY VOTE	0140 CLOVER		PROVISIONAL	ELECTION DAY	EARLY VOTE	0134 CITRUS GROVES		PROVISIONAL	ELECTION DAY	EARLY VOTE	0133 CITRUS GARDENS		PROVISIONAL	ELECTION DAY	EARLY VOTE	0118 CENTENNIAL		PROVISIONAL	ELECTION DAY	EARLY VOTE	0111 CARRIAGE LANE	Precinct
Total	NAL	DAY	/OTE		Total	NAL	DAY	JTO/		Total	AN	DAY	/OTE		Total	NAL	DAY	JTO/		Total	NAL	DAY	/OTE		Total	NAL	DAY	/OTE		
351	0	38	313		599	* * *	75	524		2,595	* * *	234	2,359		1,752	* * *	160	1,590		1,028	* * *	133	891		1,642	* * *	169	1,471		YES (NON)
65.98%		55.07%	67.60%		72.61%	* * *	68.81%	73.29%		71.86%	* * *	69.23%	72.16%		68.81%	* * *	59.48%	69.89%		73.53%	* * *	65.84%	75.00%		73.70%	* * *	67.87%	74.44%		
181	0	31	150		226	* * *	34	191		1,016	* * *	104	910		794	* * *	109	685		370	* * * *	69	297		586	* * *	80	505		NO (NON)
34.02%		44.93%	32.40%		27.39%	* * *	31.19%	26.71%		28.14%	* * *	30.77%	27.84%		31.19%	* * *	40.52%	30.11%		26.47%	* * *	34.16%	25.00%		26.30%	* * *	32.13%	25.56%		
532	0	69	463		825	* * *	109	715		3,611	* * *	338	3,269		2,546	* * *	269	2,275		1,398	* * *	202	1,188		2,228	***	249	1,976		Total Votes

	0	0,0.	1,00	lotal
0	353	3 574	2 991	T-+-1
0	0	3,574	0	PROVISIONAL
0	47	3,574	334	ELECTION DAY
0	306	3,574	2,657	EARLY VOTE
				0205 DENALI
0	35	337	266	Total
0	0	337	0	PROVISIONAL
0	ъ	337	55	ELECTION DAY
0	30	337	211	EARLY VOTE
				0195 DALLAS
0	159	1,814	1,568	Total
* * *	* * * *	1,814	4	PROVISIONAL
0	38	1,814	168	ELECTION DAY
0	119	1,814	1,396	EARLY VOTE
				0186 CROCUS
	445	4,788	3,987	Total
* * *	* * * *	4,788	ω	PROVISIONAL
	71	4,788	530	ELECTION DAY
0	373	4,788	3,454	EARLY VOTE
				0185 CRISMON
2	261	3,188	2,619	Total
0	0	3,188	0	PROVISIONAL
0	42	3,188	327	ELECTION DAY
2	219	3,188	2,292	EARLY VOTE
				0177 COVINA
0	93	1,096	932	Total
0	0	1,096	0	PROVISIONAL
0	10	1,096	68	ELECTION DAY
0	83	1,096	864	EARLY VOTE
				0145 COLBY
Overvotes	Undervotes	Registered Voters	Times Cast	Precinct

0		0		0	PROVISIONAL
287	35.54%	102	64.46%	185	ELECTION DAY
2,351	31.60%	743	68.40%	1,608	EARLY VOTE
					0205 DENALI
231	37.23%	86	62.77%	145	Total
0		0		0	PROVISIONAL
50	30.00%	15	70.00%	35	ELECTION DAY
181	39.23%	71	60.77%	110	EARLY VOTE
					0195 DALLAS
1,409	33.14%	467	66.86%	942	Total
* * *	* * *	* * *	* * *	* * *	PROVISIONAL
130	50.00%	65	50.00%	65	ELECTION DAY
1,277	31.48%	402	68.52%	875	EARLY VOTE
					0186 CROCUS
3,541	23.81%	843	76.19%	2,698	Total
* * *	* * *	* * *	* * *	* * *	PROVISIONAL
458	28.82%	132	71.18%	326	ELECTION DAY
3,081	23.08%	711	76.92%	2,370	EARLY VOTE
					0185 CRISMON
2,356	34.51%	813	65.49%	1,543	Total
0		0		0	PROVISIONAL
285	39.30%	112	60.70%	173	ELECTION DAY
2,071	33.85%	701	66.15%	1,370	EARLY VOTE
					0177 COVINA
839	26.82%	225	73.18%	614	Total
0		0		0	PROVISIONAL
58	48.28%	28	51.72%	30	ELECTION DAY
781	25.22%	197	74.78%	584	EARLY VOTE
					0145 COLBY
Total Votes		NO (NON)		YES (NON)	Precinct

>	1 77	776	1 0	
* * *	* * * *	2,364	10	PROVISIONAL
0	31	2,364	235	ELECTION DAY
0	144	2,364	1,344	EARLY VOTE
				0257 ELLSWORTH PARK
0	369	3,440	2,800	Total
* * *	* * * *	3,440	2	PROVISIONAL
0	63	3,440	404	ELECTION DAY
0	305	3,440	2,394	EARLY VOTE
				0249 EASTRIDGE
0	393	3,554	3,126	Total
* * *	* * * *	3,554	2	PROVISIONAL
0	58	3,554	294	ELECTION DAY
0	335	3,554	2,830	EARLY VOTE
				0248 EASTMARK
0	273	2,748	2,138	Total
* * *	* * * *	2,748	6	PROVISIONAL
0	50	2,748	270	ELECTION DAY
0	222	2,748	1,862	EARLY VOTE
				0241 DUKE
2	492	4,756	4,092	Total
* * *	* * * *	4,756	ω	PROVISIONAL
0	81	4,756	426	ELECTION DAY
2	410	4,756	3,663	EARLY VOTE
				0230 DOBSON RANCH
0	382	3,906	3,256	Total
* * *	* * *	3,906	ω	PROVISIONAL
0	48	3,906	349	ELECTION DAY
0	334	3,906	2,904	EARLY VOTE
				0211 DESERT HAVEN
Overvotes	Undervotes	Registered Voters	Times Cast	Precinct

* * *					
	* * *	* * *	* * *	* * *	PROVISIONAL
204	36.27%	74	63.73%	130	ELECTION DAY
1,200	31.42%	377	68.58%	823	EARLY VOTE
					0257 ELLSWORTH PARK
2,431	31.84%	774	68.16%	1,657	Total
* * *	* * *	* * *	* * *	* * *	PROVISIONAL
341	35.48%	121	64.52%	220	ELECTION DAY
2,089	31.26%	653	68.74%	1,436	EARLY VOTE
					0249 EASTRIDGE
2,733	24.19%	661	75.81%	2,072	Total
* * *	* * *	* * *	* * *	* * *	PROVISIONAL
236	25.42%	60	74.58%	176	ELECTION DAY
2,495	24.09%	601	75.91%	1,894	EARLY VOTE
					0248 EASTMARK
1,865	22.20%	414	77.80%	1,451	Total
* * *	* * *	* * *	* * *	* * *	PROVISIONAL
220	31.36%	69	68.64%	151	ELECTION DAY
1,640	20.91%	343	79.09%	1,297	EARLY VOTE
					0241 DUKE
3,598	26.49%	953	73.51%	2,645	Total
* * *	* * * *	* * *	* * *	* * *	PROVISIONAL
345	35.65%	123	64.35%	222	ELECTION DAY
3,251	25.50%	829	74.50%	2,422	EARLY VOTE
					0230 DOBSON RANCH
2,874	26.93%	774	73.07%	2,100	Total
* * *	* * *	* * *	* * *	* * *	PROVISIONAL
301	32.56%	98	67.44%	203	ELECTION DAY
2,570	26.26%	675	73.74%	1,895	EARLY VOTE
					0211 DESERT HAVEN
Total Votes		NO (NON)		YES (NON)	Precinct

Page
63
of 1
25

_	215	1 100	2041	
* * *	* * * *	4,190	ω	PROVISIONAL
_	99	4,190	547	ELECTION DAY
0	216	4,190	2,391	EARLY VOTE
				0270 ESQUIRE
0	225	2,170	1,710	Total
* * *	* * * *	2,170	ω	PROVISIONAL
0	52	2,170	268	ELECTION DAY
0	173	2,170	1,439	EARLY VOTE
				0268 ESCONDIDO
0	178	1,735	1,592	Total
* * *	* * * *	1,735		PROVISIONAL
0	37	1,735	205	ELECTION DAY
0	140	1,735	1,386	EARLY VOTE
				0265 ESCALADE
2	286	3,239	2,792	Total
* * *	* * * *	3,239	2	PROVISIONAL
_	56	3,239	308	ELECTION DAY
_	230	3,239	2,482	EARLY VOTE
				0264 ENTZ
_	340	3,408	2,897	Total
* * *	* * * *	3,408	ω	PROVISIONAL
0	48	3,408	290	ELECTION DAY
	291	3,408	2,604	EARLY VOTE
				0263 ENID PARK
	345	3,906	3,508	Total
0	0	3,906	0	PROVISIONAL
	33	3,906	184	ELECTION DAY
0	312	3,906	3,324	EARLY VOTE
				0262 ENCLAVE
Overvotes	Undervotes	Registered Voters	Times Cast	Precinct

* * *	* * *	* * *	* * *	* * *	PROVISIONAL
447	30.43%	136	69.57%	311	ELECTION DAY
2,175	21.01%	457	78.99%	1,718	EARLY VOTE
					0270 ESQUIRE
1,485	25.05%	372	74.95%	1,113	Total
* * *	* * *	* * *	* * * *	* * *	PROVISIONAL
216	31.48%	68	68.52%	148	ELECTION DAY
1,266	24.01%	304	75.99%	962	EARLY VOTE
					0268 ESCONDIDO
1,414	27.72%	392	72.28%	1,022	Total
* * *	* * *	* * *	* * * *	* * *	PROVISIONAL
168	30.95%	52	69.05%	116	ELECTION DAY
1,246	27.29%	340	72.71%	906	EARLY VOTE
					0265 ESCALADE
2,504	44.97%	1,126	55.03%	1,378	Total
* * *	* * *	* * *	* * * *	* * *	PROVISIONAL
251	44.22%	111	55.78%	140	ELECTION DAY
2,251	45.00%	1,013	55.00%	1,238	EARLY VOTE
					0264 ENTZ
2,556	30.63%	783	69.37%	1,773	Total
* * *	* * *	* * *	* * * *	* * *	PROVISIONAL
242	36.36%	88	63.64%	154	ELECTION DAY
2,312	30.02%	694	69.98%	1,618	EARLY VOTE
					0263 ENID PARK
3,162	29.85%	944	70.15%	2,218	Total
0		0		0	PROVISIONAL
150	35.33%	53	64.67%	97	ELECTION DAY
3,012	29.58%	891	70.42%	2,121	EARLY VOTE
					0262 ENCLAVE
Total Votes		NO (NON)		YES (NON)	Precinct

₽
a
g
æ
9
4
9
_
1
ОT

0	248	3,097	2,655	Total
0	0	3,097	0	PROVISIONAL
0	40	3,097	275	ELECTION DAY
0	208	3,097	2,380	EARLY VOTE
				0307 GENE AUTRY
0	263	2,978	2,580	Total
* * *	* * * *	2,978	ω	PROVISIONAL
0	35	2,978	241	ELECTION DAY
0	228	2,978	2,336	EARLY VOTE
				0303 GARY
0	241	2,847	2,405	Total
0	0	2,847	0	PROVISIONAL
0	37	2,847	284	ELECTION DAY
0	204	2,847	2,121	EARLY VOTE
				0295 FREMONT
_	359	4,293	3,706	Total
* * *	* * * *	4,293	ω	PROVISIONAL
0	54	4,293	403	ELECTION DAY
	305	4,293	3,300	EARLY VOTE
				0280 FENIMORE
_	189	2,394	1,967	Total
* * * *	* * * * * *	2,394		PROVISIONAL
0	37	2,394	218	ELECTION DAY
	152	2,394	1,748	EARLY VOTE
				0279 FALCON HILL
	177	2,173	1,591	Total
* * *	* * * *	2,173	4	PROVISIONAL
_	44	2,173	238	ELECTION DAY
0	132	2,173	1,349	EARLY VOTE
				0277 FAIRWAY
Overvotes	Undervotes	Registered Voters	Times Cast	Precinct

43.04%	1,036	56.96%	1,371	PROVISIONAL
1 38.72%	91	61.28%	144	ELECTION DAY
5 43.51%	945	56.49%	1,227	EARLY VOTE
				0307 GENE AUTRY
32.71%	758	67.29%	1,559	Total
	* * *	* * * *	* * *	PROVISIONAL
47.09%	97	52.91%	109	ELECTION DAY
31.26%	659	68.74%	1,449	EARLY VOTE
				0303 GARY
40.76%	882	59.24%	1,282	Total
_	0		0	PROVISIONAL
50.61%	125	49.39%	122	ELECTION DAY
39.49%	757	60.51%	1,160	EARLY VOTE
				0295 FREMONT
3 41.63%	1,393	58.37%	1,953	Total
*	* * *	* * *	* * *	PROVISIONAL
5 53.01%	185	46.99%	164	ELECTION DAY
8 40.35%	1,208	59.65%	1,786	EARLY VOTE
				0280 FENIMORE
39.56%	703	60.44%	1,074	Total
_^	* * *	* * *	* * *	PROVISIONAL
40.88%	74	59.12%	107	ELECTION DAY
39.37%	628	60.63%	967	EARLY VOTE
				0279 FALCON HILL
25.48%	360	74.52%	1,053	Total
	* * *	* * *	* * *	PROVISIONAL
34.72%	67	65.28%	126	ELECTION DAY
24.08%	293	75.92%	924	EARLY VOTE
				0277 FAIRWAY
(NON)	NO		YES (NON)	Precinct

9
P
65
으
\vdash
2
ÚЛ

* * *	22			
	++++	4,446	9	PROVISIONAL
D	89	4,446	527	ELECTION DAY
0	353	4,446	3,123	EARLY VOTE
				0351 HARMONY PARK
0	295	3,514	2,186	Total
* * *	* * * *	3,514	2	PROVISIONAL
0	67	3,514	420	ELECTION DAY
0	228	3,514	1,764	EARLY VOTE
				0344 GUERRERO
	417	4,804	4,049	Total
* * *	* * * *	4,804		PROVISIONAL
0	52	4,804	413	ELECTION DAY
_	365	4,804	3,635	EARLY VOTE
				0342 GROVES
	488	5,631	4,629	Total
* * * *	* * *	5,631	7	PROVISIONAL
0	95	5,631	587	ELECTION DAY
	392	5,631	4,035	EARLY VOTE
				0336 GREENFIELD PARK
	506	5,269	3,944	Total
* * *	* * * *	5,269	7	PROVISIONAL
0	113	5,269	611	ELECTION DAY
	389	5,269	3,326	EARLY VOTE
				0325 GOLDEN HILLS
	341	3,568	3,061	Total
* * *	* * *	3,568	4	PROVISIONAL
0	57	3,568	260	ELECTION DAY
_	283	3,568	2,797	EARLY VOTE
				0321 GLENVIEW
Overvotes	Undervotes	Registered Voters	Times Cast	Precinct

* * *	* * *	* * *	* * *	* * *	PROVISIONAL
438	36.07%	158	63.93%	280	ELECTION DAY
2,770	29.13%	807	70.87%	1,963	EARLY VOTE
					0351 HARMONY PARK
1,891	25.91%	490	74.09%	1,401	Total
* * *	* * *	* * *	* * * *	* * *	PROVISIONAL
353	33.99%	120	66.01%	233	ELECTION DAY
1,536	24.09%	370	75.91%	1,166	EARLY VOTE
					0344 GUERRERO
3,631	32.44%	1,178	67.56%	2,453	Total
* * *	* * *	* * *	* * * *	* * *	PROVISIONAL
361	36.29%	131	63.71%	230	ELECTION DAY
3,269	32.00%	1,046	68.00%	2,223	EARLY VOTE
					0342 GROVES
4,140	35.19%	1,457	64.81%	2,683	Total
* * *	* * *	* * *	* * * *	* * * *	PROVISIONAL
492	36.79%	181	63.21%	311	ELECTION DAY
3,642	34.98%	1,274	65.02%	2,368	EARLY VOTE
					0336 GREENFIELD PARK
3,437	29.79%	1,024	70.21%	2,413	Total
* * *	* * *	* * *	* * * *	* * *	PROVISIONAL
498	33.73%	168	66.27%	330	ELECTION DAY
2,936	29.09%	854	70.91%	2,082	EARLY VOTE
					0325 GOLDEN HILLS
2,719	31.78%	864	68.22%	1,855	Total
***	* * *	* * *	* * * *	* * *	PROVISIONAL
203	41.38%	84	58.62%	119	ELECTION DAY
2,513	31.00%	779	69.00%	1,734	EARLY VOTE
					0321 GLENVIEW
Total Votes		NO (NON)		YES (NON)	Precinct

വ്
9
Œ
0
Θ.
0,
0
4
\vdash
\sim
ίū

C	410	4,210	2,982	lotal
		4,210	2 2	
* * *	* * * * *	4 210	10	PROVISIONAL
0	115	4,210	616	ELECTION DAY
0	293	4,210	2,356	EARLY VOTE
				0394 INDIAN SPRINGS
0	235	2,945	2,159	Total
* * *	* * * *	2,945	5	PROVISIONAL
0	54	2,945	395	ELECTION DAY
0	180	2,945	1,759	EARLY VOTE
				0375 HOHOKAM PARK
	330	3,493	3,143	Total
* * *	* * * *	3,493		PROVISIONAL
0	21	3,493	192	ELECTION DAY
	308	3,493	2,950	EARLY VOTE
				0364 HERMOSA VISTA
	337	3,903	2,619	Total
* * *	* * * *	3,903	ω	PROVISIONAL
0	69	3,903	477	ELECTION DAY
	268	3,903	2,139	EARLY VOTE
				0362 HERITAGE
0	0	0	0	Total
0	0	0	0	PROVISIONAL
0	0	0	0	ELECTION DAY
0	0	0	0	EARLY VOTE
				0359 HAWES
	119	1,185	858	Total
* * *	* * * * * *	1,185	ω	PROVISIONAL
0	35	1,185	168	ELECTION DAY
	81	1,185	687	EARLY VOTE
				0353 HARRIS
Overvotes	Undervotes	Registered Voters	Times Cast	Precinct

2,572	20.72%	533	79.28%	2,039	Total
* * *	* * *	* * *	* * *	* * * *	PROVISIONAL
501	26.95%	135	73.05%	366	ELECTION DAY
2,063	19.15%	395	80.85%	1,668	EARLY VOTE
					0394 INDIAN SPRINGS
1,924	27.49%	529	72.51%	1,395	Total
* * *	* * *	* * *	* * *	* * *	PROVISIONAL
341	31.38%	107	68.62%	234	ELECTION DAY
1,579	26.60%	420	73.40%	1,159	EARLY VOTE
					0375 HOHOKAM PARK
2,812	30.05%	845	69.95%	1,967	Total
* * *	* * *	* * *	* * *	* * *	PROVISIONAL
171	39.77%	68	60.23%	103	ELECTION DAY
2,641	29.42%	777	70.58%	1,864	EARLY VOTE
					0364 HERMOSA VISTA
2,281	26.09%	595	73.91%	1,686	Total
* * *	* * * *	* * * *	* * *	* * *	PROVISIONAL
408	26.47%	108	73.53%	300	ELECTION DAY
1,870	25.94%	485	74.06%	1,385	EARLY VOTE
					0362 HERITAGE
0		0		0	Total
0		0		0	PROVISIONAL
0		0		0	ELECTION DAY
0		0		0	EARLY VOTE
					0359 HAWES
738	27.78%	205	72.22%	533	Total
* * *	* * *	* * *	* * *	* * *	PROVISIONAL
133	30.08%	40	69.92%	93	ELECTION DAY
605	27.27%	165	72.73%	440	EARLY VOTE
					0353 HARRIS
Total Votes		NO (NON)		YES (NON)	Precinct

0	250	2 002	2 407	
* * *	* * *	2,803	2	PROVISIONAL
0	36	2,803	220	ELECTION DAY
0	221	2,803	2,185	EARLY VOTE
				0464 LONGBOW
0	355	3,384	2,825	Total
* * *	* * * *	3,384		PROVISIONAL
0	54	3,384	299	ELECTION DAY
0	301	3,384	2,525	EARLY VOTE
				0456 LOBO
0	177	2,396	2,036	Total
* * *	* * * *	2,396	ω	PROVISIONAL
0	39	2,396	250	ELECTION DAY
0	138	2,396	1,783	EARLY VOTE
				0445 LEHI
	218	2,337	1,963	Total
* * *	* * *	2,337		PROVISIONAL
0	42	2,337	233	ELECTION DAY
	175	2,337	1,729	EARLY VOTE
				0444 LEGACY
0	315	3,677	3,312	Total
* * *	* * * *	3,677	2	PROVISIONAL
0	18	3,677	151	ELECTION DAY
0	297	3,677	3,159	EARLY VOTE
				0438 LAS SENDAS
0	373	4,622	3,054	Total
0		4,622		PROVISIONAL
0	93	4,622	581	ELECTION DAY
0	279	4,622	2,462	EARLY VOTE
				0422 KLEINMAN
Overvotes	Undervotes	Registered Voters	Times Cast	Precinct

* * *	* * * *	* * *	* * *	* * *	PROVISIONAL
184	44.57%	82	55.43%	102	ELECTION DAY
1,964	37.07%	728	62.93%	1,236	EARLY VOTE
					0464 LONGBOW
2,470	34.45%	851	65.55%	1,619	Total
* * *	* * * *	* * *	* * * *	* * *	PROVISIONAL
245	34.29%	84	65.71%	161	ELECTION DAY
2,224	34.49%	767	65.51%	1,457	EARLY VOTE
					0456 LOBO
1,859	43.79%	814	56.21%	1,045	Total
* * *	* * *	* * *	* * * *	* * *	PROVISIONAL
211	51.66%	109	48.34%	102	ELECTION DAY
1,645	42.86%	705	57.14%	940	EARLY VOTE
					0445 LEHI
1,744	34.46%	601	65.54%	1,143	Total
* * *	* * * *	* * *	* * * *	* * *	PROVISIONAL
191	37.17%	71	62.83%	120	ELECTION DAY
1,553	34.13%	530	65.87%	1,023	EARLY VOTE
					0444 LEGACY
2,997	40.34%	1,209	59.66%	1,788	Total
* * *	* * * *	* * *	* * * *	* * *	PROVISIONAL
133	51.13%	68	48.87%	65	ELECTION DAY
2,862	39.87%	1,141	60.13%	1,721	EARLY VOTE
					0438 LAS SENDAS
2,681	24.58%	659	75.42%	2,022	Total
10	10.00%		90.00%	9	PROVISIONAL
488	32.17%	157	67.83%	331	ELECTION DAY
2,183	22.95%	501	77.05%	1,682	EARLY VOTE
					0422 KLEINMAN
Total Votes		NO (NON)		YES (NON)	Precinct

	(()	_,	10.61
0	375	3,435	2.809	Total
* * *	* * *	3,435	2	PROVISIONAL
0	79	3,435	433	ELECTION DAY
0	295	3,435	2,374	EARLY VOTE
				0512 MESA VISTA
0	196	2,776	1,792	Total
* * *	* * * *	2,776		PROVISIONAL
0	4	2,776	338	ELECTION DAY
0	152	2,776	1,453	EARLY VOTE
				0511 MESA LINDA
0	109	1,426	1,145	Total
0	0	1,426	0	PROVISIONAL
0	15	1,426	139	ELECTION DAY
0	94	1,426	1,006	EARLY VOTE
				0510 MESA GRAND
0	118	1,460	1,006	Total
* * *	* * *	1,460	ω	PROVISIONAL
0	32	1,460	177	ELECTION DAY
0	85	1,460	826	EARLY VOTE
				0500 MCAFEE PLACE
2	281	2,989	2,467	Total
* * *	* * * *	2,989	2	PROVISIONAL
0	52	2,989	286	ELECTION DAY
2	229	2,989	2,179	EARLY VOTE
				0468 LOS ALAMOS
0	141	1,373	1,002	Total
* * *	* * *	1,373	5	PROVISIONAL
0	41	1,373	203	ELECTION DAY
0	100	1,373	794	EARLY VOTE
				0466 LONGMORE
Overvotes	Undervotes	Registered Voters	Times Cast	Precinct

* * *	* * *	* * *	* * *	* * *	PROVISIONAL
354	33.05%	117	66.95%	237	ELECTION DAY
2,079	25.88%	538	74.12%	1,541	EARLY VOTE
					0512 MESA VISTA
1,596	32.46%	518	67.54%	1,078	Total
* * *	* * *	* * *	* * *	* * *	PROVISIONAL
294	35.71%	105	64.29%	189	ELECTION DAY
1,301	31.67%	412	68.33%	889	EARLY VOTE
					0511 MESA LINDA
1,036	32.82%	340	67.18%	696	Total
0		0		0	PROVISIONAL
124	37.10%	46	62.90%	78	ELECTION DAY
912	32.24%	294	67.76%	618	EARLY VOTE
					0510 MESA GRAND
888	28.49%	253	71.51%	635	Total
* * *	* * *	* * *	* * *	* * *	PROVISIONAL
145	30.34%	4	69.66%	101	ELECTION DAY
741	27.94%	207	72.06%	534	EARLY VOTE
					0500 MCAFEE PLACE
2,184	34.39%	751	65.61%	1,433	Total
* * *	* * * *	* * *	* * * *	* * *	PROVISIONAL
234	42.74%	100	57.26%	134	ELECTION DAY
1,948	33.42%	651	66.58%	1,297	EARLY VOTE
					0468 LOS ALAMOS
861	23.00%	198	77.00%	663	Total
* * *	* * *	* * *	* * *	* * *	PROVISIONAL
162	33.33%	54	66.67%	108	ELECTION DAY
694	20.32%	141	79.68%	553	EARLY VOTE
					0466 LONGMORE
Total Votes		NO (NON)		YES (NON)	Precinct

a
g
Φ.
69
앜
\vdash
2
5

* * *	* * *	2,915	ω	PROVISIONAL
0	71	2,915	370	ELECTION DAY
0	254	2,915	2,153	EARLY VOTE
				0597 OVAL
	348	3,428	2,608	Total
* * *	* * * *	3,428	6	PROVISIONAL
	81	3,428	430	ELECTION DAY
0	264	3,428	2,172	EARLY VOTE
				0585 OLD WEST
0	165	1,833	1,452	Total
* * *	* * *	1,833		PROVISIONAL
0	38	1,833	245	ELECTION DAY
0	127	1,833	1,206	EARLY VOTE
				0583 OASIS
	98	1,236	768	Total
* * *	* * * *	1,236	_	PROVISIONAL
0	24	1,236	176	ELECTION DAY
	74	1,236	591	EARLY VOTE
				0578 OAK PARK
0	0	0	0	Total
0	0	0	0	PROVISIONAL
0	0	0	0	ELECTION DAY
0	0	0	0	EARLY VOTE
				0568 NVP 21
0	0	0	0	Total
0	0	0	0	PROVISIONAL
0	0	0	0	ELECTION DAY
0	0	0	0	EARLY VOTE
				0561 NVP 15
Overvotes	Undervotes	Registered Voters	Times Cast	Precinct

299					1
299	* * *	* * *	* * *	* * *	PROVISIONAL
	27.42%	82	72.58%	217	ELECTION DAY
1,899	23.06%	438	76.94%	1,461	EARLY VOTE
					0597 OVAL
2,259	25.32%	572	74.68%	1,687	Total
* * *	* * *	* * *	* * * *	* * *	PROVISIONAL
348	32.18%	112	67.82%	236	ELECTION DAY
1,908	24.06%	459	75.94%	1,449	EARLY VOTE
					0585 OLD WEST
1,287	31.47%	405	68.53%	882	Total
* * *	* * *	* * *	* * *	* * *	PROVISIONAL
207	38.65%	80	61.35%	127	ELECTION DAY
1,079	30.12%	325	69.88%	754	EARLY VOTE
					0583 OASIS
669	25.41%	170	74.59%	499	Total
* * *	* * * *	* * *	* * * *	* * *	PROVISIONAL
152	36.84%	56	63.16%	96	ELECTION DAY
516	22.09%	114	77.91%	402	EARLY VOTE
					0578 OAK PARK
		0		0	Total
		0		0	PROVISIONAL
		0		0	ELECTION DAY
		0		0	EARLY VOTE
					0568 NVP 21
		0		0	Total
		0		0	PROVISIONAL
		0		0	ELECTION DAY
		0		0	EARLY VOTE
					0561 NVP 15
Total Votes		NO (NON)		YES (NON)	Precinct

∇
Ω
9
P
7
0
_
9
_
12
UП

0	100	1 448	200	T-1-
* * * *	* * * *	1,448	2	PROVISIONAL
0	25	1,448	150	ELECTION DAY
0	75	1,448	754	EARLY VOTE
				0632 PENNY LANE
0	305	2,385	2,119	Total
* * * *	* * *	2,385	2	PROVISIONAL
0	47	2,385	267	ELECTION DAY
0	258	2,385	1,850	EARLY VOTE
				0621 PARKWOOD
	321	3,259	2,615	Total
* * *	* * *	3,259	ω	PROVISIONAL
	66	3,259	429	ELECTION DAY
0	255	3,259	2,183	EARLY VOTE
				0605 PALM SHADOWS
_	152	1,708	1,249	Total
* * *	* * *	1,708	ω	PROVISIONAL
0	35	1,708	218	ELECTION DAY
	115	1,708	1,028	EARLY VOTE
				0603 PALM HARBOR
0	31	483	317	Total
0	0	483	0	PROVISIONAL
0	7	483	61	ELECTION DAY
0	24	483	256	EARLY VOTE
				0602 PALM GARDENS
0	219	2,685	2,287	Total
* * * *	* * *	2,685		PROVISIONAL
0	32	2,685	227	ELECTION DAY
0	187	2,685	2,059	EARLY VOTE
				0598 PAINTED MOUNTAIN
Overvotes	Undervotes	Registered Voters	Times Cast	Precinct

α
9
Ф
7
\vdash
0
_
\vdash
2
([

		2 177	2072	
* * *	* * * *	3,177	2	PROVISIONAL
0	35	3,177	194	ELECTION DAY
0	237	3,177	2,757	EARLY VOTE
				0683 REGAL
	100	1,671	1,112	Total
* * * *	* * *	1,671	6	PROVISIONAL
	22	1,671	218	ELECTION DAY
0	77	1,671	888	EARLY VOTE
				0680 REED PARK
ω	352	4,132	3,722	Total
* * *	* * * *	4,132		PROVISIONAL
0	49	4,132	301	ELECTION DAY
ω	302	4,132	3,420	EARLY VOTE
				0676 RED MOUNTAIN
0	339	2,890	2,448	Total
* * *	* * * *	2,890		PROVISIONAL
0	46	2,890	235	ELECTION DAY
0	292	2,890	2,212	EARLY VOTE
				0658 PORTOBELLO
0	199	2,713	2,001	Total
* * *	* * * *	2,713		PROVISIONAL
0	36	2,713	273	ELECTION DAY
0	163	2,713	1,727	EARLY VOTE
				0656 PORTER
0	515	5,919	4,592	Total
0	ω	5,919	1	PROVISIONAL
0	75	5,919	535	ELECTION DAY
0	437	5,919	4,046	EARLY VOTE
				0640 PILGRIM
Overvotes	Undervotes	Registered Voters	Times Cast	Precinct

* * *	* * *	* * *	* * *	* * *	PROVISIONAL
159	25.79%	41	74.21%	118	ELECTION DAY
2,520	27.38%	690	72.62%	1,830	EARLY VOTE
					0683 REGAL
1,011	29.38%	297	70.62%	714	Total
* * *	* * *	* * *	* * * *	* * *	PROVISIONAL
195	33.85%	66	66.15%	129	ELECTION DAY
811	28.24%	229	71.76%	582	EARLY VOTE
					0680 REED PARK
3,367	30.74%	1,035	69.26%	2,332	Total
* * *	* * *	* * *	* * *	* * *	PROVISIONAL
252	40.48%	102	59.52%	150	ELECTION DAY
3,115	29.95%	933	70.05%	2,182	EARLY VOTE
					0676 RED MOUNTAIN
2,109	25.70%	542	74.30%	1,567	Total
* * *	* * *	* * *	* * *	* * *	PROVISIONAL
189	25.93%	49	74.07%	140	ELECTION DAY
1,920	25.68%	493	74.32%	1,427	EARLY VOTE
					0658 PORTOBELLO
1,802	31.96%	576	68.04%	1,226	Total
* * *	* * * *	* * *	* * *	* * *	PROVISIONAL
237	43.04%	102	56.96%	135	ELECTION DAY
1,564	30.24%	473	69.76%	1,091	EARLY VOTE
					0656 PORTER
4,077	27.45%	1,119	72.55%	2,958	Total
8	37.50%	ω	62.50%	5	PROVISIONAL
460	31.74%	146	68.26%	314	ELECTION DAY
3,609	26.88%	970	73.12%	2,639	EARLY VOTE
					0640 PILGRIM
Total Votes		NO (NON)		YES (NON)	Precinct

9
P
7
2
0
4
\vdash
2
(JT

	5	96	67	T_1+
0	0	96	0	PROVISIONAL
* * *	* * * *	96	7	ELECTION DAY
0	7	96	60	EARLY VOTE
				0792 STRADA
0	4	461	389	Total
0	0	461	0	PROVISIONAL
0	10	461	47	ELECTION DAY
0	34	461	342	EARLY VOTE
				0752 SHEFFIELD
0	34	320	256	Total
* * *	* * * *	320		PROVISIONAL
0	4	320	39	ELECTION DAY
0	30	320	216	EARLY VOTE
				0725 SAN MONTEGO
	588	5,590	4,634	Total
* * *	* * *	5,590	8	PROVISIONAL
0	91	5,590	547	ELECTION DAY
_	495	5,590	4,079	EARLY VOTE
				0723 SAN MICHELLE
4	398	3,093	2,677	Total
* * *	* * * *	3,093	ω	PROVISIONAL
	88	3,093	470	ELECTION DAY
ω	308	3,093	2,204	EARLY VOTE
				0697 ROADMASTER
_	295	3,415	2,627	Total
* * *	* * *	3,415	2	PROVISIONAL
0	66	3,415	396	ELECTION DAY
	229	3,415	2,229	EARLY VOTE
				0695 RIVERVIEW
Overvotes	Undervotes	Registered Voters	Times Cast	Precinct

1	PROVISIONAL	ELECTION DAY	EARLY VOTE	0792 STRADA		PROVISIONAL	ELECTION DAY	EARLY VOTE	0752 SHEFFIELD	Т	PROVISIONAL	ELECTION DAY	EARLY VOTE	0725 SAN MONTEGO	T	PROVISIONAL	ELECTION DAY	EARLY VOTE	0723 SAN MICHELLE	T	PROVISIONAL	ELECTION DAY	EARLY VOTE	0697 ROADMASTER	T	PROVISIONAL	ELECTION DAY	EARLY VOTE	0695 RIVERVIEW	Precinct
Total	A A A	ΟAΥ	OTE		Total	YAL	DAY	OTE		Total	ΑÞ	ΟAΥ	OTE		Total	Y A L	ΟAΥ	OTE		Total	¥	ΟAΥ	OTE		Total	Y A L	DAY	OTE		
47	0	* * *	43		293	0	28	265		161	* * *	27	133		2,833	* * *	317	2,511		1,762	* * *	282	1,479		1,815	* * *	237	1,576		YES (NON)
81.03%		* * *	81.13%		84.93%		75.68%	86.04%		72.52%	* * *	77.14%	71.51%		70.04%	* * *	69.52%	70.08%		77.45%	* * *	74.02%	78.13%		77.86%	* * *	71.82%	78.84%		
=	0	* * *	10		52	0	9	43		61	* * *	8	53		1,212	* * * *	139	1,072		513	* * *	99	414		516	* * * *	93	423		NO (NON)
18.97%		* * *	18.87%		15.07%		24.32%	13.96%		27.48%	* * *	22.86%	28.49%		29.96%	* * *	30.48%	29.92%		22.55%	* * *	25.98%	21.87%		22.14%	* * *	28.18%	21.16%		
58	0	* * *	53		345	0	37	308		222	* * * *	35	186		4,045	* * * *	456	3,583		2,275	* * *	381	1,893		2,331	* * * *	330	1,999		Total Votes

α
g
Œ
\sim
$\vec{\omega}$
0
Д,
\vdash
2
5

>	2	1 756	1 600	
0	0	1,756	0	PROVISIONAL
0	1	1,756	94	ELECTION DAY
0	123	1,756	1,514	EARLY VOTE
				0861 USERY PASS
* * *	* * * *	4	4	Total
0	0	4	0	PROVISIONAL
* * *	* * *	4	2	ELECTION DAY
* * *	* * *	4	2	EARLY VOTE
				0848 TRES
0	413	4,546	3,800	Total
* * *	* * *	4,546	2	PROVISIONAL
0	64	4,546	497	ELECTION DAY
0	349	4,546	3,301	EARLY VOTE
				0840 TONTO
0	140	2,142	1,731	Total
* * *	* * * *	2,142	2	PROVISIONAL
0	25	2,142	185	ELECTION DAY
0	115	2,142	1,544	EARLY VOTE
				0833 TIERRA ESTE
0	579	5,868	5,044	Total
* * *	* * * *	5,868	ω	PROVISIONAL
0	66	5,868	441	ELECTION DAY
0	513	5,868	4,600	EARLY VOTE
				0810 SUNLAND VILLAGE
0	451	4,808	3,848	Total
* * *	* * *	4,808	2	PROVISIONAL
0	68	4,808	494	ELECTION DAY
0	382	4,808	3,352	EARLY VOTE
				0801 SUN TRAILS
Overvotes	Undervotes	Registered Voters	Times Cast	Precinct

.,					
1 474	35 55%	524	64 45%	050	Total
0		0		0	PROVISIONAL
83	48.19%	40	51.81%	43	ELECTION DAY
1,391	34.80%	484	65.20%	907	EARLY VOTE
					0861 USERY PASS
* * *	* * *	* * *	* * *	* * *	Total
0		0		0	PROVISIONAL
* * *	* * *	* * *	* * *	* * *	ELECTION DAY
***	* * *	* * *	* * *	* * *	EARLY VOTE
					0848 TRES
3,387	37.35%	1,265	62.65%	2,122	Total
* * *	* * * *	* * *	* * *	* * *	PROVISIONAL
433	36.26%	157	63.74%	276	ELECTION DAY
2,952	37.53%	1,108	62.47%	1,844	EARLY VOTE
					0840 TONTO
1,591	36.27%	577	63.73%	1,014	Total
* * *	* * *	* * *	* * *	* * *	PROVISIONAL
160	41.25%	66	58.75%	94	ELECTION DAY
1,429	35.69%	510	64.31%	919	EARLY VOTE
					0833 TIERRA ESTE
4,465	32.81%	1,465	67.19%	3,000	Total
* * *	* * * *	* * *	* * * *	* * *	PROVISIONAL
375	37.07%	139	62.93%	236	ELECTION DAY
4,087	32.42%	1,325	67.58%	2,762	EARLY VOTE
					0810 SUNLAND VILLAGE
3,397	32.26%	1,096	67.74%	2,301	Total
* * *	* * *	* * * *	* * *	* * *	PROVISIONAL
426	38.50%	164	61.50%	262	ELECTION DAY
2,970	31.35%	931	68.65%	2,039	EARLY VOTE
					0801 SUN TRAILS
Total Votes		NO (NON)		YES (NON)	Precinct

_
a
ge
1.
74
앜
12
Οī

40	36 36E	786 770	2000	
40	26,265	286,270	231,896	Electionwide - Total
0	355	3,885	3,129	Total
* * *	* * *	3,885	7	PROVISIONAL
0	81	3,885	428	ELECTION DAY
0	272	3,885	2,694	EARLY VOTE
				0927 WOODGLEN
	377	3,399	2,846	Total
* * *	* * *	3,399	4	PROVISIONAL
0	61	3,399	336	ELECTION DAY
	316	3,399	2,506	EARLY VOTE
				0916 WILLIAMS FIELD
0	121	1,369	1,123	Total
* * *	* * *	1,369	2	PROVISIONAL
0	14	1,369	91	ELECTION DAY
0	106	1,369	1,030	EARLY VOTE
				0909 WIER
0	228	2,817	2,186	Total
* * *	* * * *	2,817	Сī	PROVISIONAL
0	45	2,817	301	ELECTION DAY
0	183	2,817	1,880	EARLY VOTE
				0901 WESTWOOD
0	354	3,432	2,835	Total
* * *	* * *	3,432		PROVISIONAL
0	65	3,432	357	ELECTION DAY
0	289	3,432	2,477	EARLY VOTE
				0886 WATER WORKS
0	283	3,259	2,661	Total
* * *	* * * *	3,259	ω	PROVISIONAL
0	57	3,259	338	ELECTION DAY
0	224	3,259	2,320	EARLY VOTE
				0863 VALENCIA GROVES
Overvotes	Undervotes	Registered Voters	Times Cast	Precinct

30.73%	63,170	69.27%	142,421	County - Total
30.73%	63,170	69.27%	142,421	Electionwide - Total
23.22%	644	76.78%	2,130	Total
* * *	* * *	* * * *	* * * *	PROVISIONAL
26.51%	92	73.49%	255	ELECTION DAY
22.75%	551	77.25%	1,871	EARLY VOTE
				0927 WOODGLEN
34.85%	860	65.15%	1,608	Total
* * *	* * * *	* * * *	* * * *	PROVISIONAL
40.73%	112	59.27%	163	ELECTION DAY
34.13%	747	65.87%	1,442	EARLY VOTE
				0916 WILLIAMS FIELD
26.95%	270	73.05%	732	Total
* * *	* * *	* * *	* * *	PROVISIONAL
36.36%	28	63.64%	49	ELECTION DAY
26.08%	241	73.92%	683	EARLY VOTE
				0909 WIER
25.94%	508	74.06%	1,450	Total
* * *	* * *	* * * *	* * *	PROVISIONAL
26.95%	69	73.05%	187	ELECTION DAY
25.87%	439	74.13%	1,258	EARLY VOTE
				0901 WESTWOOD
26.84%	666	73.16%	1,815	Total
* * *	* * * *	* * *	* * *	PROVISIONAL
31.51%	92	68.49%	200	ELECTION DAY
26.23%	574	73.77%	1,614	EARLY VOTE
				0886 WATER WORKS
34.86%	829	65.14%	1,549	Total
* * *	* * * *	* * * *	* * *	PROVISIONAL
41.28%	116	58.72%	165	ELECTION DAY
34.02%	713	65.98%	1,383	EARLY VOTE
				0863 VALENCIA GROVES
	NO (NON)		YES (NON)	Precinct

Page: 75 of 125 11/16/2024 11:16:15 AM

Mesa-QUESTION 2 (Vote for 1) ****- Insufficient Turnout to Protect Voter Privacy

26.52%	726	73.48%	2,012	Total
* * *	* * *	* * *	* * *	PROVISIONAL
25.52%	73	74.48%	213	ELECTION DAY
26.64%	653	73.36%	1,798	EARLY VOTE
				0042 AUGUSTA RANCH
24.20%	53	75.80%	166	Total
* * * *	* * *	* * * *	* * *	PROVISIONAL
29.41%	5	70.59%	12	ELECTION DAY
23.76%	48	76.24%	154	EARLY VOTE
				0038 ASPEN
37.37%	1,194	62.63%	2,001	Total
* * * *	* * *	* * *	* * *	PROVISIONAL
31.27%	91	68.73%	200	ELECTION DAY
37.96%	1,102	62.04%	1,801	EARLY VOTE
				0028 ARBOLEDA
33.43%	1,355	66.57%	2,698	Total
* * * *	* * *	* * *	* * *	PROVISIONAL
35.15%	116	64.85%	214	ELECTION DAY
33.28%	1,237	66.72%	2,480	EARLY VOTE
				0026 APACHE WELLS
* * * *	* * *	* * * *	* * *	Total
	0		0	PROVISIONAL
* * * *	* * *	* * *	* * *	ELECTION DAY
	0		0	EARLY VOTE
				0024 APACHE
				Electionwide
				County
(NON)	BOND APPROVAL,	(NON)	BOND APPROVAL, YES	Precinct
		NO (NON) **** 1102 91 1116 **** 53 653 73 73	BOND APPROVAL, 1,102 66.72% 1,237 64.85% 1,102 66.57% 1,355 62.04% 1,102 68.73% 91 **** 62.63% 1,194 76.24% 48 70.59% 5 **** 75.80% 53 73.36% 653 73.36% 726	YES (NON) O O O O O O O O O O O O O O O O O O O

ΩĬ
Ō
$\overline{\mathbb{G}}$
S 1
6
01
0
<u>_</u>
N 1
12

1	348	3,780	3,168	Total
* * *	* * *	3,780	ω	PROVISIONAL
	56	3,780	394	ELECTION DAY
0	292	3,780	2,771	EARLY VOTE
				0102 CANYON RIM
0	224	3,038	2,644	Total
* * *	* * * *	3,038	ω	PROVISIONAL
0	28	3,038	269	ELECTION DAY
0	195	3,038	2,372	EARLY VOTE
				0099 CANDLELIGHT
0	153	2,080	1,858	Total
* * *	* * *	2,080	2	PROVISIONAL
0	19	2,080	99	ELECTION DAY
0	134	2,080	1,757	EARLY VOTE
				0093 CALYPSO
0	187	2,756	1,883	Total
* * *	* * * * *	2,756	2	PROVISIONAL
0	37	2,756	267	ELECTION DAY
0	149	2,756	1,614	EARLY VOTE
				0081 BUCKLEY
0	107	1,225	962	Total
0	0	1,225	0	PROVISIONAL
0	25	1,225	155	ELECTION DAY
0	82	1,225	807	EARLY VOTE
				0066 BLOOM
0	323	4,616	3,697	Total
* * *	* * * * *	4,616	4	PROVISIONAL
0	54	4,616	405	ELECTION DAY
0	268	4,616	3,288	EARLY VOTE
				0047 AZTEC SPRINGS
Overvotes	Undervotes	Registered Voters	Times Cast	Precinct

				0					0					0					0					0					0	T
Total	PROVISIONAL	ELECTION DAY	EARLY VOTE	0102 CANYON RIM	Total	PROVISIONAL	ELECTION DAY	EARLY VOTE	0099 CANDLELIGHT	Total	PROVISIONAL	ELECTION DAY	EARLY VOTE	0093 CALYPSO	Total	PROVISIONAL	ELECTION DAY	EARLY VOTE	0081 BUCKLEY	Total	PROVISIONAL	ELECTION DAY	EARLY VOTE	0066 BLOOM	Total	PROVISIONAL	ELECTION DAY	EARLY VOTE	0047 AZTEC SPRINGS	Precinct
2,084	* * * *	249	1,832		1,558	* * *	148	1,410		1,240	* * *	47	1,193		1,306	* * *	169	1,137		605	0	97	508		2,433	* * *	236	2,195		BOND APPROVAL
73.93%	* * *	73.89%	73.90%		64.38%	* * *	61.41%	64.77%		72.73%	* * *	58.75%	73.51%		77.00%	* * *	73.48%	77.61%		70.76%		74.62%	70.07%		72.11%	* * *	67.24%	72.68%		(NON)
735	* * *	88	647		862	* * *	93	767		465	* * *	33	430		390	***	61	328		250	0	33	217		941	* * *	115	825		BOND APPROVAL
26.07%	* * *	26.11%	26.10%		35.62%	* * *	38.59%	35.23%		27.27%	* * *	41.25%	26.49%		23.00%	* * *	26.52%	22.39%		29.24%		25.38%	29.93%		27.89%	* * *	32.76%	27.32%		(NON)
2,819	* * * *	337	2,479		2,420	* * *	241	2,177		1,705	* * *	80	1,623		1,696	* * * *	230	1,465		855	0	130	725		3,374	* * *	351	3,020		Total Votes

		000	1	lotal
0	71	808	614	1
0	0	808	0	PROVISIONAL
0	12	808	82	ELECTION DAY
0	59	808	532	EARLY VOTE
				0141 CLOVIS
	88	1,352	930	Total
* * *	* * * *	1,352	2	PROVISIONAL
0	15	1,352	130	ELECTION DAY
	72	1,352	798	EARLY VOTE
				0140 CLOVER
2	357	4,895	4,048	Total
* * *	* * * *	4,895	ъ	PROVISIONAL
0	61	4,895	405	ELECTION DAY
2	295	4,895	3,638	EARLY VOTE
				0134 CITRUS GROVES
	304	3,598	2,885	Total
* * *	* * * * *	3,598	2	PROVISIONAL
0	61	3,598	328	ELECTION DAY
	243	3,598	2,555	EARLY VOTE
				0133 CITRUS GARDENS
0	132	2,059	1,550	Total
* * *	* * * *	2,059	9	PROVISIONAL
0	18	2,059	226	ELECTION DAY
0	113	2,059	1,315	EARLY VOTE
				0118 CENTENNIAL
0	279	3,107	2,552	Total
* * *	* * * *	3,107	w	PROVISIONAL
0	45	3,107	306	ELECTION DAY
0	234	3,107	2,243	EARLY VOTE
				0111 CARRIAGE LANE
Overvotes	Undervotes	Registered Voters	Times Cast	Precinct

	0		0	PROVISIONAL
35.71%	25	64.29%	45	ELECTION DAY
31.08%	147	68.92%	326	EARLY VOTE
				0141 CLOVIS
27.82%	234	72.18%	607	Total
* * *	* * *	* * *	* * *	PROVISIONAL
33.04%	38	66.96%	77	ELECTION DAY
26.90%	195	73.10%	530	EARLY VOTE
				0140 CLOVER
22.93%	846	77.07%	2,843	Total
* * * *	* * *	* * *	* * *	PROVISIONAL
27.33%	94	72.67%	250	ELECTION DAY
22.48%	751	77.52%	2,590	EARLY VOTE
				0134 CITRUS GROVES
26.05%	672	73.95%	1,908	Total
* * *	* * *	* * *	* * *	PROVISIONAL
33.33%	89	66.67%	178	ELECTION DAY
25.23%	583	74.77%	1,728	EARLY VOTE
				0133 CITRUS GARDENS
26.59%	377	73.41%	1,041	Total
* * * *	* * *	* * *	* * *	PROVISIONAL
28.85%	60	71.15%	148	ELECTION DAY
26.12%	314	73.88%	888	EARLY VOTE
				0118 CENTENNIAL
24.77%	563	75.23%	1,710	Total
* * *	* * *	* * *	* * * *	PROVISIONAL
31.80%	83	68.20%	178	ELECTION DAY
23.89%	480	76.11%	1,529	EARLY VOTE
				0111 CARRIAGE LANE
(NON)	BOND APPROVAL,	(NON)	BOND APPROVAL, YES	Precinct
		NO (NON) 14	76.11% 480 68.20% 83 **** 563 73.88% 314 71.15% 60 **** 583 74.77% 583 66.67% 89 **** 77.07% 846 77.07% 846 68.92% 147	YES (N) YES (N) YES (N) YES (N) APPROVAL, ARROW ARRO

α
9
P
\sim
∞
0
\vdash
2
5

0	0	3,574	0	PROVISIONAL
0	35	3,574	334	ELECTION DAY
2	252	3,574	2,657	EARLY VOTE
				0205 DENALI
0	27	337	266	Total
0	0	337	0	PROVISIONAL
0	ω	337	55	ELECTION DAY
0	24	337	211	EARLY VOTE
				0195 DALLAS
0	138	1,814	1,568	Total
* * *	* * *	1,814	4	PROVISIONAL
0	35	1,814	168	ELECTION DAY
0	102	1,814	1,396	EARLY VOTE
				0186 CROCUS
2	395	4,788	3,987	Total
***	* * *	4,788	ω	PROVISIONAL
0	62	4,788	530	ELECTION DAY
2	332	4,788	3,454	EARLY VOTE
				0185 CRISMON
_	226	3,188	2,619	Total
0	0	3,188	0	PROVISIONAL
0	38	3,188	327	ELECTION DAY
	188	3,188	2,292	EARLY VOTE
				0177 COVINA
0	83	1,096	932	Total
0	0	1,096	0	PROVISIONAL
0	10	1,096	68	ELECTION DAY
0	73	1,096	864	EARLY VOTE
				0145 COLBY
Overvotes	Undervotes	Registered Voters	Times Cast	Precinct

			0	PROVISIONAL
94		68.56%	205	ELECTION DAY
725		69.83%	1,678	EARLY VOTE
				0205 DENALI
65		72.80%	174	Total
0			0	PROVISIONAL
14		73.08%	38	ELECTION DAY
51		72.73%	136	EARLY VOTE
				0195 DALLAS
448		68.67%	982	Total
* * *		* * * *	* * * *	PROVISIONAL
62		53.38%	71	ELECTION DAY
386		70.17%	908	EARLY VOTE
				0186 CROCUS
864		75.93%	2,726	Total
* * *		***	***	PROVISIONAL
113		75.85%	355	ELECTION DAY
751		75.93%	2,369	EARLY VOTE
				0185 CRISMON
780		67.39%	1,612	Total
0			0	PROVISIONAL
96		66.78%	193	ELECTION DAY
684		67.48%	1,419	EARLY VOTE
				0177 COVINA
210		75.27%	639	Total
0			0	PROVISIONAL
24		58.62%	34	ELECTION DAY
186		76.49%	605	EARLY VOTE
				0145 COLBY
NO	BOND APPROVAL,	(NON)	BOND APPROVAL, YES	Precinct

₽
a
9
æ
7
9
0
<u></u>
_
12
5

_	173	2,364	1,589	Total
* * *	* * * * *	2,364	10	PROVISIONAL
0	27	2,364	235	ELECTION DAY
	144	2,364	1,344	EARLY VOTE
				0257 ELLSWORTH PARK
0	303	3,440	2,800	Total
* * *	* * * *	3,440	2	PROVISIONAL
0	59	3,440	404	ELECTION DAY
0	242	3,440	2,394	EARLY VOTE
				0249 EASTRIDGE
0	317	3,554	3,126	Total
* * *	* * *	3,554	2	PROVISIONAL
0	48	3,554	294	ELECTION DAY
0	269	3,554	2,830	EARLY VOTE
				0248 EASTMARK
	244	2,748	2,138	Total
* * *	* * * * *	2,748	6	PROVISIONAL
0	40	2,748	270	ELECTION DAY
	203	2,748	1,862	EARLY VOTE
				0241 DUKE
	433	4,756	4,092	Total
* * *	* * * *	4,756	ω	PROVISIONAL
0	65	4,756	426	ELECTION DAY
	367	4,756	3,663	EARLY VOTE
				0230 DOBSON RANCH
0	321	3,906	3,256	Total
* * *	* * * *	3,906	ω	PROVISIONAL
0	40	3,906	349	ELECTION DAY
0	281	3,906	2,904	EARLY VOTE
				0211 DESERT HAVEN
Overvotes	Undervotes	Registered Voters	Times Cast	Precinct

	* * *	* - * 1	PROVISIONAL
393	67.22%	140	ELECTION DAY
			0257 ELLSWORTH PARK
692	72.29%	1,805	Total
* * *	***	* * *	PROVISIONAL
100	71.01%	245	ELECTION DAY
592	72.49%	1,560	EARLY VOTE
			0249 EASTRIDGE
646	77.00%	2,163	Total
* * *	* * *	* * * *	PROVISIONAL
52	78.86%	194	ELECTION DAY
594	76.81%	1,967	EARLY VOTE
			0248 EASTMARK
412	78.24%	1,481	Total
* * *	* * *	* * *	PROVISIONAL
68	70.43%	162	ELECTION DAY
340	79.49%	1,318	EARLY VOTE
			0241 DUKE
927	74.66%	2,731	Total
* * *	* * *	* * *	PROVISIONAL
99	72.58%	262	ELECTION DAY
827	74.90%	2,468	EARLY VOTE
			0230 DOBSON RANCH
730	75.13%	2,205	Total
* * *	* * *	* * *	PROVISIONAL
77	75.08%	232	ELECTION DAY
653	75.10%	1,970	EARLY VOTE
			0211 DESERT HAVEN
BOND APPROVAL, NO	(NON)	BOND APPROVAL, YES	Precinct

α
9
Ф
80
of
\vdash
2
5

* * *	* * *	4,190	ω	PROVISIONAL
0	91	4,190	547	ELECTION DAY
	207	4,190	2,391	EARLY VOTE
				0270 ESQUIRE
0	195	2,170	1,710	Total
* * *	* * *	2,170	ω	PROVISIONAL
0	42	2,170	268	ELECTION DAY
0	153	2,170	1,439	EARLY VOTE
				0268 ESCONDIDO
0	149	1,735	1,592	Total
* * *	* * *	1,735		PROVISIONAL
0	26	1,735	205	ELECTION DAY
0	122	1,735	1,386	EARLY VOTE
				0265 ESCALADE
2	238	3,239	2,792	Total
* * * *	* * *	3,239	2	PROVISIONAL
	47	3,239	308	ELECTION DAY
	191	3,239	2,482	EARLY VOTE
				0264 ENTZ
0	288	3,408	2,897	Total
* * *	* * * *	3,408	ω	PROVISIONAL
0	45	3,408	290	ELECTION DAY
0	242	3,408	2,604	EARLY VOTE
				0263 ENID PARK
2	282	3,906	3,508	Total
0	0	3,906	0	PROVISIONAL
0	34	3,906	184	ELECTION DAY
2	248	3,906	3,324	EARLY VOTE
				0262 ENCLAVE
Overvotes	Undervotes	Registered Voters	Times Cast	Precinct

2,642	23.16%	612	76.84%	2,030	Total
* * *	* * *	* * *	* * * *	* * *	PROVISIONAL
456	25.44%	116	74.56%	340	ELECTION DAY
2,183	22.68%	495	77.32%	1,688	EARLY VOTE
					0270 ESQUIRE
1,515	20.66%	313	79.34%	1,202	Total
* * *	* * *	* * *	* * *	* * *	PROVISIONAL
226	24.34%	55	75.66%	171	ELECTION DAY
1,286	20.06%	258	79.94%	1,028	EARLY VOTE
					0268 ESCONDIDO
1,443	24.39%	352	75.61%	1,091	Total
* * *	* * *	* * *	* * *	* * *	PROVISIONAL
179	20.67%	37	79.33%	142	ELECTION DAY
1,264	24.92%	315	75.08%	949	EARLY VOTE
					0265 ESCALADE
2,552	43.57%	1,112	56.43%	1,440	Total
* * *	* * *	* * *	* * *	* * *	PROVISIONAL
260	40.38%	105	59.62%	155	ELECTION DAY
2,290	43.93%	1,006	56.07%	1,284	EARLY VOTE
					0264 ENTZ
2,609	29.13%	760	70.87%	1,849	Total
* * *	* * * *	* * * *	* * * *	* * * *	PROVISIONAL
245	27.76%	68	72.24%	177	ELECTION DAY
2,362	29.30%	692	70.70%	1,670	EARLY VOTE
					0263 ENID PARK
3,224	24.81%	800	75.19%	2,424	Total
0		0		0	PROVISIONAL
150	19.33%	29	80.67%	121	ELECTION DAY
3,074	25.08%	771	74.92%	2,303	EARLY VOTE
					0262 ENCLAVE
Total Votes	(NON)	BOND APPROVAL,	(NON)	BOND APPROVAL, YES	Precinct

				I Otal
0	203	3,097	2,655	Total
0	0	3,097	0	PROVISIONAL
0	33	3,097	275	ELECTION DAY
0	170	3,097	2,380	EARLY VOTE
				0307 GENE AUTRY
0	222	2,978	2,580	Total
* * *	* * * *	2,978	ω	PROVISIONAL
0	35	2,978	241	ELECTION DAY
0	187	2,978	2,336	EARLY VOTE
				0303 GARY
0	189	2,847	2,405	Total
0	0	2,847	0	PROVISIONAL
0	24	2,847	284	ELECTION DAY
0	165	2,847	2,121	EARLY VOTE
				0295 FREMONT
	329	4,293	3,706	Total
* * *	* * * *	4,293	ω	PROVISIONAL
0	51	4,293	403	ELECTION DAY
	278	4,293	3,300	EARLY VOTE
				0280 FENIMORE
ω	163	2,394	1,967	Total
* * *	* * * *	2,394		PROVISIONAL
0	30	2,394	218	ELECTION DAY
ω	133	2,394	1,748	EARLY VOTE
				0279 FALCON HILL
0	151	2,173	1,591	Total
* * *	* * * * *	2,173	4	PROVISIONAL
0	40	2,173	238	ELECTION DAY
0	110	2,173	1,349	EARLY VOTE
				0277 FAIRWAY
Overvotes	Undervotes	Registered Voters	Times Cast	Precinct

41.56%	1,019	58.44%	1,433	Total
	0		0	PROVISIONAL
34.30%	83	65.70%	159	ELECTION DAY
42.35%	936	57.65%	1,274	EARLY VOTE
				0307 GENE AUTRY
29.26%	690	70.74%	1,668	Total
* * *	* * *	* * * *	* * *	PROVISIONAL
37.86%	78	62.14%	128	ELECTION DAY
28.43%	611	71.57%	1,538	EARLY VOTE
				0303 GARY
33.53%	743	66.47%	1,473	Total
	0		0	PROVISIONAL
37.69%	98	62.31%	162	ELECTION DAY
32.98%	645	67.02%	1,311	EARLY VOTE
				0295 FREMONT
37.74%	1,274	62.26%	2,102	Total
* * *	* * *	* * * *	* * * *	PROVISIONAL
44.03%	155	55.97%	197	ELECTION DAY
37.01%	1,118	62.99%	1,903	EARLY VOTE
				0280 FENIMORE
37.48%	675	62.52%	1,126	Total
* * *	* * *	* * * *	* * *	PROVISIONAL
31.38%	59	68.62%	129	ELECTION DAY
38.15%	615	61.85%	997	EARLY VOTE
				0279 FALCON HILL
24.17%	348	75.83%	1,092	Total
***	* * *	* * * *	* * *	PROVISIONAL
24.75%	49	75.25%	149	ELECTION DAY
24.13%	299	75.87%	940	EARLY VOTE
				0277 FAIRWAY
(NON)	BOND APPROVAL,	(NON)	BOND APPROVAL, YES	Precinct

Pag
æ
82
읔
12
LΠ

	COL	1,1	رزرزر	lotal
2	282	7 1 16	3 650	T>+>
* * *	* * *	4,446	9	PROVISIONAL
0	80	4,446	527	ELECTION DAY
2	304	4,446	3,123	EARLY VOTE
				0351 HARMONY PARK
0	260	3,514	2,186	Total
* * *	* * * *	3,514	2	PROVISIONAL
0	61	3,514	420	ELECTION DAY
0	199	3,514	1,764	EARLY VOTE
				0344 GUERRERO
2	345	4,804	4,049	Total
* * *	* * *	4,804	_	PROVISIONAL
	4	4,804	413	ELECTION DAY
	301	4,804	3,635	EARLY VOTE
				0342 GROVES
0	400	5,631	4,629	Total
* * * *	* * * *	5,631	7	PROVISIONAL
0	74	5,631	587	ELECTION DAY
0	326	5,631	4,035	EARLY VOTE
				0336 GREENFIELD PARK
2	454	5,269	3,944	Total
* * *	* * * *	5,269	7	PROVISIONAL
0	106	5,269	611	ELECTION DAY
2	344	5,269	3,326	EARLY VOTE
				0325 GOLDEN HILLS
	289	3,568	3,061	Total
* * *	* * *	3,568	4	PROVISIONAL
0	48	3,568	260	ELECTION DAY
	241	3,568	2,797	EARLY VOTE
				0321 GLENVIEW
Overvotes	Undervotes	Registered Voters	Times Cast	Precinct

3,272	27.08%	886	72.92%	2,386	Total
* * *	* * *	* * * *	* * *	* * *	PROVISIONAL
447	27.29%	122	72.71%	325	ELECTION DAY
2,817	26.98%	760	73.02%	2,057	EARLY VOTE
					0351 HARMONY PARK
1,926	23.73%	457	76.27%	1,469	Total
* * *	* * *	* * *	* * *	* * *	PROVISIONAL
359	27.30%	98	72.70%	261	ELECTION DAY
1,565	22.94%	359	77.06%	1,206	EARLY VOTE
					0344 GUERRERO
3,702	33.36%	1,235	66.64%	2,467	Total
* * *	* * *	* * *	* * *	* * * *	PROVISIONAL
368	32.07%	118	67.93%	250	ELECTION DAY
3,333	33.48%	1,116	66.52%	2,217	EARLY VOTE
					0342 GROVES
4,229	33.77%	1,428	66.23%	2,801	Total
***	* * *	* * *	* * * *	* * * *	PROVISIONAL
513	25.73%	132	74.27%	381	ELECTION DAY
3,709	34.89%	1,294	65.11%	2,415	EARLY VOTE
					0336 GREENFIELD PARK
3,488	28.30%	987	71.70%	2,501	Total
* * *	* * * *	* * *	* * *	* * *	PROVISIONAL
505	30.89%	156	69.11%	349	ELECTION DAY
2,980	27.85%	830	72.15%	2,150	EARLY VOTE
					0325 GOLDEN HILLS
2,771	32.55%	902	67.45%	1,869	Total
* * *	* * *	* * *	* * *	* * *	PROVISIONAL
212	36.79%	78	63.21%	134	ELECTION DAY
2,555	32.17%	822	67.83%	1,733	EARLY VOTE
					0321 GLENVIEW
Total Votes	(NON)	BOND APPROVAL,	(NON)	BOND APPROVAL, YES	Precinct

g
æ
α
(1)
-
0
4
\vdash
N)
ί'n

		A 310	2 002	
* * *	* * * *	4,210	10	PROVISIONAL
_	110	4,210	616	ELECTION DAY
	255	4,210	2,356	EARLY VOTE
				0394 INDIAN SPRINGS
	188	2,945	2,159	Total
* * *	* * * *	2,945	Vī	PROVISIONAL
0	43	2,945	395	ELECTION DAY
	144	2,945	1,759	EARLY VOTE
				0375 HOHOKAM PARK
	263	3,493	3,143	Total
* * *	* * * *	3,493		PROVISIONAL
0	15	3,493	192	ELECTION DAY
	248	3,493	2,950	EARLY VOTE
				0364 HERMOSA VISTA
	306	3,903	2,619	Total
* * * *	* * *	3,903	ω	PROVISIONAL
0	ස	3,903	477	ELECTION DAY
_	243	3,903	2,139	EARLY VOTE
				0362 HERITAGE
0	0	0	0	Total
0	0	0	0	PROVISIONAL
0	0	0	0	ELECTION DAY
0	0	0	0	EARLY VOTE
				0359 HAWES
0	106	1,185	858	Total
***	* * *	1,185	ω	PROVISIONAL
0	31	1,185	168	ELECTION DAY
0	72	1,185	687	EARLY VOTE
				0353 HARRIS
Overvotes	Undervotes	Registered Voters	Times Cast	Precinct

																														-
Total	PROVISIONAL	ELECTION DAY	EARLY VOTE	0394 INDIAN SPRINGS	Total	PROVISIONAL	ELECTION DAY	EARLY VOTE	0375 HOHOKAM PARK	Total	PROVISIONAL	ELECTION DAY	EARLY VOTE	0364 HERMOSA VISTA	Total	PROVISIONAL	ELECTION DAY	EARLY VOTE	0362 HERITAGE	Total	PROVISIONAL	ELECTION DAY	EARLY VOTE	0359 HAWES	Total	PROVISIONAL	ELECTION DAY	EARLY VOTE	0353 HARRIS	Precinct
2,076	* * *	376	1,695		1,439	* * *	249	1,188		2,035	* * *	118	1,916		1,712	* * *	317	1,393		0	0	0	0		565	* * *	107	458		BOND APPROVAL, YES
79.45%	* * * *	74.46%	80.71%		73.05%	* * *	70.74%	73.61%		70.68%	* * *	66.67%	70.94%		74.05%	* * *	76.57%	73.51%							75.13%	* * *	78.10%	74.47%		(NON)
537	* * *	129	405		531	* * *	103	426		844	* * *	59	785		600	* * *	97	502		0	0	0	0		187	* * *	30	157		BOND APPROVAL, NO
20.55%	* * *	25.54%	19.29%		26.95%	* * * *	29.26%	26.39%		29.32%	* * *	33.33%	29.06%		25.95%	* * *	23.43%	26.49%							24.87%	* * *	21.90%	25.53%		(NON)
2,613	* * *	505	2,100		1,970	* * *	352	1,614		2,879	* * *	177	2,701		2,312	* * *	414	1,895		0	0	0	0		752	* * * *	137	615		Total Votes

	·	1,000	1,1,1	lotal
0	212	2 803	2 / 107	1
* * *	* * *	2,803	2	PROVISIONAL
0	24	2,803	220	ELECTION DAY
0	187	2,803	2,185	EARLY VOTE
				0464 LONGBOW
0	270	3,384	2,825	Total
* * *	* * * * *	3,384		PROVISIONAL
0	48	3,384	299	ELECTION DAY
0	222	3,384	2,525	EARLY VOTE
				0456 LOBO
	150	2,396	2,036	Total
* * *	* * * *	2,396	ω	PROVISIONAL
0	33	2,396	250	ELECTION DAY
	117	2,396	1,783	EARLY VOTE
				0445 LEHI
2	195	2,337	1,963	Total
* * *	* * * * * *	2,337	_	PROVISIONAL
	37	2,337	233	ELECTION DAY
	158	2,337	1,729	EARLY VOTE
				0444 LEGACY
	276	3,677	3,312	Total
* * * *	* * * * *	3,677	2	PROVISIONAL
0	17	3,677	151	ELECTION DAY
	259	3,677	3,159	EARLY VOTE
				0438 LAS SENDAS
0	323	4,622	3,054	Total
0	0	4,622	11	PROVISIONAL
0	72	4,622	581	ELECTION DAY
0	251	4,622	2,462	EARLY VOTE
				0422 KLEINMAN
Overvotes	Undervotes	Registered Voters	Times Cast	Precinct

				046					0456					0445					044					0438					0422	Precinct
Total	PROVISIONAL	ELECTION DAY	EARLY VOTE	0464 LONGBOW	Total	PROVISIONAL	ELECTION DAY	EARLY VOTE	0456 LOBO	Total	PROVISIONAL	ELECTION DAY	EARLY VOTE	5 LEHI	Total	PROVISIONAL	ELECTION DAY	EARLY VOTE	0444 LEGACY	Total	PROVISIONAL	ELECTION DAY	EARLY VOTE	0438 LAS SENDAS	Total	PROVISIONAL	ELECTION DAY	EARLY VOTE	0422 KLEINMAN	inct
1,393	* * * *	119	1,273		1,759	* * *	189	1,569		1,115	* * * *	121	991		1,195	* * *	124	1,070		1,844	* * *	76	1,766		2,047	9	369	1,669		BOND APPROVA
63.46%	* * *	60.71%	63.71%		68.85%	* * *	75.30%	68.13%		59.15%	* * *	55.76%	59.52%		67.67%	* * *	63.59%	68.15%		60.76%	* * *	56.72%	60.92%		74.95%	81.82%	72.50%	75.49%		(NON)
802	* * *	77	725		796	* * * *	62	734		770	* * * *	96	674		571	* * *	71	500		1,191	* * *	58	1,133		684	2	140	542		BOND APPROVA
36.54%	* * *	39.29%	36.29%		31.15%	* * *	24.70%	31.87%		40.85%	* * *	44.24%	40.48%		32.33%	* * *	36.41%	31.85%		39.24%	* * *	43.28%	39.08%		25.05%	18.18%	27.50%	24.51%		(NON)
2,195	**	196	1,998		2,555	* * *	251	2,303		1,885	* * * *	217	1,665		1,766	* * *	195	1,570		3,035	* * *	134	2,899		2,731	1	509	2,211		Total Votes

			1,000	lotal
2	311	3,435	2 809	Tatal
* * *	* * *	3,435	2	PROVISIONAL
	66	3,435	433	ELECTION DAY
	244	3,435	2,374	EARLY VOTE
				0512 MESA VISTA
0	171	2,776	1,792	Total
* * *	* * * *	2,776		PROVISIONAL
0	35	2,776	338	ELECTION DAY
0	136	2,776	1,453	EARLY VOTE
				0511 MESA LINDA
0	99	1,426	1,145	Total
0	0	1,426	0	PROVISIONAL
0	12	1,426	139	ELECTION DAY
0	87	1,426	1,006	EARLY VOTE
				0510 MESA GRAND
0	101	1,460	1,006	Total
* * *	* * * *	1,460	ω	PROVISIONAL
0	28	1,460	177	ELECTION DAY
0	73	1,460	826	EARLY VOTE
				0500 MCAFEE PLACE
0	243	2,989	2,467	Total
* * * *	* * * *	2,989	2	PROVISIONAL
0	47	2,989	286	ELECTION DAY
0	196	2,989	2,179	EARLY VOTE
				0468 LOS ALAMOS
0	135	1,373	1,002	Total
* * *	* * * *	1,373	5	PROVISIONAL
0	36	1,373	203	ELECTION DAY
0	99	1,373	794	EARLY VOTE
				0466 LONGMORE
Overvotes	Undervotes	Registered Voters	Times Cast	Precinct

				1
* * *	* * *	* * *	* * *	PROVISIONAL
26.23%	96	73.77%	270	ELECTION DAY
25.97%	553	74.03%	1,576	EARLY VOTE
				0512 MESA VISTA
30.48%	494	69.52%	1,127	Total
* * *	* * *	* * *	* * *	PROVISIONAL
33.00%	100	67.00%	203	ELECTION DAY
29.92%	394	70.08%	923	EARLY VOTE
				0511 MESA LINDA
30.59%	320	69.41%	726	Total
	0		0	PROVISIONAL
28.35%	36	71.65%	91	ELECTION DAY
30.90%	284	69.10%	635	EARLY VOTE
				0510 MESA GRAND
27.73%	251	72.27%	654	Total
* * *	* * *	* * *	* * *	PROVISIONAL
22.15%	33	77.85%	116	ELECTION DAY
28.69%	216	71.31%	537	EARLY VOTE
				0500 MCAFEE PLACE
33.63%	748	66.37%	1,476	Total
* * *	* * *	* * *	* * *	PROVISIONAL
35.98%	86	64.02%	153	ELECTION DAY
33.38%	662	66.62%	1,321	EARLY VOTE
				0468 LOS ALAMOS
19.84%	172	80.16%	695	Total
* * *	* * *	* * *	* * *	PROVISIONAL
24.55%	41	75.45%	126	ELECTION DAY
18.71%	130	81.29%	565	EARLY VOTE
				0466 LONGMORE
(NON)	NO	(NON)	YES	Precinct
		(NON)	81.29% 130 81.29% 130 75.45% 411 ***** ***** 80.16% 172 66.62% 662 64.02% 86 ***** 77.85% 33 ***** 216 77.85% 33 ***** 251 69.10% 284 71.65% 36 69.10% 320 69.41% 320 69.41% 320 69.41% 320 69.52% 494 67.00% 100 ***** ***** 69.52% 494 69.52% 494 69.52% 494	(NON) 81.29% 81.29% 81.29% 80.16% 75.45% 411 ***** 66.62% 66.62% 66.62% 66.37% 71.31% 71.31% 71.31% 72.27% 216 77.227% 251 70.08% 333 ***** 71.65% 340 69.10% ***** 72.27% 284 71.65% 33 ***** 72.27% 284 71.65% 33 74.03% 553 74.03% 553 73.77% 96 *****

α
9
Ф
86
으
\vdash
2
5

* * *	* * *	2,915	ω	PROVISIONAL
0	50	2,915	370	ELECTION DAY
	220	2,915	2,153	EARLY VOTE
				0597 OVAL
2	292	3,428	2,608	Total
* * *	* * *	3,428	6	PROVISIONAL
_	66	3,428	430	ELECTION DAY
	223	3,428	2,172	EARLY VOTE
				0585 OLD WEST
0	137	1,833	1,452	Total
* * *	* * *	1,833		PROVISIONAL
0	27	1,833	245	ELECTION DAY
0	110	1,833	1,206	EARLY VOTE
				0583 OASIS
_	80	1,236	768	Total
* * *	* * *	1,236	_	PROVISIONAL
0	18	1,236	176	ELECTION DAY
	62	1,236	591	EARLY VOTE
				0578 OAK PARK
0	0	0	0	Total
0	0	0	0	PROVISIONAL
0	0	0	0	ELECTION DAY
0	0	0	0	EARLY VOTE
				0568 NVP 21
0	0	0	0	Total
0	0	0	0	PROVISIONAL
0	0	0	0	ELECTION DAY
0	0	0	0	EARLY VOTE
				0561 NVP 15
Overvotes	Undervotes	Registered Voters	Times Cast	Precinct

	23.67% 26.17% **** 24.07% 21.58% 21.56% ****	417	*** ***	* * * *	PROVISIONAL
	23.6 26.1 24.0 21.5	417	/0.44/0		
	23.6 26.1 24.0 21.5	417	70 / /0/	251	ELECTION DAY
	23.6 26.1 24.0	,	78.42%	1,515	EARLY VOTE
	23.6 26.1 24.0	, ,			0597 OVAL
	23.6 26.1	557	75.93%	1,757	Total
	23.6 26.1	* * *	* * *	* * *	PROVISIONAL
	23.6	95	73.83%	268	ELECTION DAY
		461	76.33%	1,487	EARLY VOTE
					0585 OLD WEST
	27.83%	366	72.17%	949	Total
	J.	* * *	* * *	* * *	PROVISIONAL
	29.36%	64	70.64%	154	ELECTION DAY
	27.46%	301	72.54%	795	EARLY VOTE
					0583 OASIS
	22.42%	154	77.58%	533	Total
		* * *	* * *	* * *	PROVISIONAL
	26.58%	42	73.42%	116	ELECTION DAY
	21.21%	112	78.79%	416	EARLY VOTE
					0578 OAK PARK
0		0		0	Total
0		0		0	PROVISIONAL
0		0		0	ELECTION DAY
0		0		0	EARLY VOTE
					0568 NVP 21
0		0		0	Total
0		0		0	PROVISIONAL
0		0		0	ELECTION DAY
0		0		0	EARLY VOTE
					0561 NVP 15
Total Votes	(NON)	BOND APPROVAL,	(NON)	BOND APPROVAL, YES	Precinct

_	97	1,448	906	Total
* * *	* * *	1,448	2	PROVISIONAL
	22	1,448	150	ELECTION DAY
0	75	1,448	754	EARLY VOTE
				0632 PENNY LANE
0	253	2,385	2,119	Total
* * *	* * * * *	2,385	2	PROVISIONAL
0	41	2,385	267	ELECTION DAY
0	212	2,385	1,850	EARLY VOTE
				0621 PARKWOOD
	277	3,259	2,615	Total
* * *	* * * *	3,259	ω	PROVISIONAL
	53	3,259	429	ELECTION DAY
0	224	3,259	2,183	EARLY VOTE
				0605 PALM SHADOWS
2	133	1,708	1,249	Total
* * *	* * * *	1,708	ω	PROVISIONAL
0	30	1,708	218	ELECTION DAY
2	101	1,708	1,028	EARLY VOTE
				0603 PALM HARBOR
0	23	483	317	Total
0	0	483	0	PROVISIONAL
0	4	483	61	ELECTION DAY
0	19	483	256	EARLY VOTE
				0602 PALM GARDENS
	189	2,685	2,287	Total
* * *	* * * *	2,685		PROVISIONAL
0	31	2,685	227	ELECTION DAY
	158	2,685	2,059	EARLY VOTE
				0598 PAINTED MOUNTAIN
Overvotes	Undervotes	Registered Voters	Times Cast	Precinct

808	25.12%	203	74.88%	605	Total
* * * *	* * * *	* * *	* * *	* * * *	PROVISIONAL
127	29.13%	37	70.87%	90	ELECTION DAY
679	24.15%	164	75.85%	515	EARLY VOTE
					0632 PENNY LANE
1,866	24.81%	463	75.19%	1,403	Total
* * *	* * * *	* * *	* * *	* * *	PROVISIONAL
226	20.35%	46	79.65%	180	ELECTION DAY
1,638	25.40%	416	74.60%	1,222	EARLY VOTE
					0621 PARKWOOD
2,337	29.44%	688	70.56%	1,649	Total
* * *	* * * *	* * *	* * *	* * *	PROVISIONAL
375	24.27%	91	75.73%	284	ELECTION DAY
1,959	30.42%	596	69.58%	1,363	EARLY VOTE
					0605 PALM SHADOWS
1,114	28.10%	313	71.90%	801	Total
* * *	* * * *	* * *	* * *	* * *	PROVISIONAL
188	29.79%	56	70.21%	132	ELECTION DAY
925	27.78%	257	72.22%	668	EARLY VOTE
					0603 PALM HARBOR
294	26.19%	77	73.81%	217	Total
		0		0	PROVISIONAL
	24.56%	14	75.44%	43	ELECTION DAY
237	26.58%	63	73.42%	174	EARLY VOTE
					0602 PALM GARDENS
2,097	28.99%	608	71.01%	1,489	Total
***	* * * *	* * *	* * *	* * *	PROVISIONAL
196	40.82%	80	59.18%	116	ELECTION DAY
1,900	27.79%	528	72.21%	1,372	EARLY VOTE
					0598 PAINTED MOUNTAIN
	(NON)	BOND APPROVAL,	(NON)	BOND APPROVAL, YES	Precinct

P
മ
g
æ
∞
∞
0
_
\vdash
2
5

_	240	3,177	2,953	Total
* * *	* * * *	3,177	2	PROVISIONAL
0	26	3,177	194	ELECTION DAY
	213	3,177	2,757	EARLY VOTE
				0683 REGAL
0	102	1,671	1,112	Total
* * *	* * * *	1,671	6	PROVISIONAL
0	21	1,671	218	ELECTION DAY
0	80	1,671	888	EARLY VOTE
				0680 REED PARK
ω	322	4,132	3,722	Total
* * *	* * * *	4,132		PROVISIONAL
0	46	4,132	301	ELECTION DAY
ω	275	4,132	3,420	EARLY VOTE
				0676 RED MOUNTAIN
	276	2,890	2,448	Total
* * *	* * * *	2,890		PROVISIONAL
0	38	2,890	235	ELECTION DAY
	237	2,890	2,212	EARLY VOTE
				0658 PORTOBELLO
0	181	2,713	2,001	Total
* * *	* * *	2,713		PROVISIONAL
0	35	2,713	273	ELECTION DAY
0	146	2,713	1,727	EARLY VOTE
				0656 PORTER
	429	5,919	4,592	Total
0	ω	5,919	=	PROVISIONAL
0	65	5,919	535	ELECTION DAY
	361	5,919	4,046	EARLY VOTE
				0640 PILGRIM
Overvotes	Undervotes	Registered Voters	Times Cast	Precinct

26.25%	712	73.75%	2,000	Total
* * *	* * *	* * *	* * *	PROVISIONAL
23.21%	39	76.79%	129	ELECTION DAY
26.46%	673	73.54%	1,870	EARLY VOTE
				0683 REGAL
27.52%	278	72.48%	732	Total
* * * *	* * *	* * * *	* * *	PROVISIONAL
30.46%	60	69.54%	137	ELECTION DAY
26.61%	215	73.39%	593	EARLY VOTE
				0680 REED PARK
28.38%	964	71.62%	2,433	Total
* * * *	* * *	* * * *	* * *	PROVISIONAL
34.90%	89	65.10%	166	ELECTION DAY
27.85%	875	72.15%	2,267	EARLY VOTE
				0676 RED MOUNTAIN
20.31%	441	79.69%	1,730	Total
* * * *	* * *	* * * *	* * *	PROVISIONAL
22.34%	44	77.66%	153	ELECTION DAY
20.11%	397	79.89%	1,577	EARLY VOTE
				0658 PORTOBELLO
30.71%	559	69.29%	1,261	Total
* * * *	* * * *	* * *	* * *	PROVISIONAL
38.66%	92	61.34%	146	ELECTION DAY
29.48%	466	70.52%	1,115	EARLY VOTE
				0656 PORTER
22.90%	953	77.10%	3,209	Total
12.50%		87.50%	7	PROVISIONAL
23.19%	109	76.81%	361	ELECTION DAY
22.88%	843	77.12%	2,841	EARLY VOTE
				0640 PILGRIM
(NON)	BOND APPROVAL,	(NON)	BOND APPROVAL, YES	Precinct
	22.88% 22.88% 23.19% 12.50% 22.90% 29.48% 29.48% 20.11% 20.11% 20.11% 20.31% 27.85% 34.90% **** 27.85% 30.46% 30.46% 30.46% 30.46% 27.52%	NO (NON) 109 109 109 109 109 109 109 10	77.12% BOND APPROVAL, 109 87.50% 109 87.50% 119 87.50% 109 87.50% 466 61.34% 953 70.52% 466 61.34% 92 ***** ***** 77.66% 441 ***** 79.69% 441 ***** 77.66% 441 ***** 77.66% 441 ***** 77.69% 397 77.65% 441 **** 77.69% 441 **** 77.69% 397 77.69% 397 77.69% 397 77.69% 397 77.69% 397 77.69% 397 77.69% 397 77.69% 397 77.69% 397 77.69% 397 77.69% 397 77.69% 397 77.69% 397	YES ON APPROVAL, 109 T.112% BOO ON STATE TO TABLE TO TABL

9
0
89
으
\vdash
2
UΠ

,		2	7	
0	0	96	0	PROVISIONAL
* * *	* * *	96	7	ELECTION DAY
0	ω	96	60	EARLY VOTE
				0792 STRADA
0	40	461	389	Total
0	0	461	0	PROVISIONAL
0	10	461	47	ELECTION DAY
0	30	461	342	EARLY VOTE
				0752 SHEFFIELD
0	29	320	256	Total
* * *	* * * *	320		PROVISIONAL
0	4	320	39	ELECTION DAY
0	25	320	216	EARLY VOTE
				0725 SAN MONTEGO
	513	5,590	4,634	Total
* * *	* * *	5,590	8	PROVISIONAL
	79	5,590	547	ELECTION DAY
0	434	5,590	4,079	EARLY VOTE
				0723 SAN MICHELLE
0	327	3,093	2,677	Total
* * *	* * * *	3,093	ω	PROVISIONAL
0	72	3,093	470	ELECTION DAY
0	254	3,093	2,204	EARLY VOTE
				0697 ROADMASTER
	257	3,415	2,627	Total
* * *	* * * *	3,415	2	PROVISIONAL
0	54	3,415	396	ELECTION DAY
_	203	3,415	2,229	EARLY VOTE
				0695 RIVERVIEW
Overvotes	Undervotes	Registered Voters	Times Cast	Precinct

				9					9					9					9					0					0	P
Total	PROVISIONAL	ELECTION DAY	EARLY VOTE	0792 STRADA	Total	PROVISIONAL	ELECTION DAY	EARLY VOTE	0752 SHEFFIELD	Total	PROVISIONAL	ELECTION DAY	EARLY VOTE	0725 SAN MONTEGO	Total	PROVISIONAL	ELECTION DAY	EARLY VOTE	0723 SAN MICHELLE	Total	PROVISIONAL	ELECTION DAY	EARLY VOTE	0697 ROADMASTER	Total	PROVISIONAL	ELECTION DAY	EARLY VOTE	0695 RIVERVIEW	Precinct
44	0	* * *	40		285	0	28	257		166	* * *	29	136		3,005	* * *	341	2,658		1,833	* * * *	314	1,517		1,863	* * *	263	1,598		BOND APPROVAL, YES
69.84%		* * *	70.18%		81.66%		75.68%	82.37%		73.13%	* * *	82.86%	71.20%		72.94%	* * *	73.02%	72.92%		78.00%	* * *	78.89%	77.79%		78.64%	* * *	76.90%	78.91%		(NON)
19	0	* * * *	17		64	0	9	55		61	* * *	6	55		1,115	* * *	126	987		517	* * *	84	433		506	* * *	79	427		BOND APPROVAL,
30.16%		* * * *	29.82%		18.34%		24.32%	17.63%		26.87%	* * * *	17.14%	28.80%		27.06%	* * *	26.98%	27.08%		22.00%	* * *	21.11%	22.21%		21.36%	* * *	23.10%	21.09%		(NON)
63	0	* * * *	57		349	0	37	312		227	* * *	35	191		4,120	***	467	3,645		2,350	**	398	1,950		2,369	***	342	2,025		Total Votes

g
Œ
S
\sim
_
0
4
\vdash
12

0	0	1,756	0	PROVISIONAL
0	9	1,756	94	ELECTION DAY
0	105	1,756	1,514	EARLY VOTE
				0861 USERY PASS
* * *	* * * *	4	4	Total
0	0	4	0	PROVISIONAL
* * *	* * *	4	2	ELECTION DAY
* * *	* * *	4	2	EARLY VOTE
				0848 TRES
0	326	4,546	3,800	Total
* * *	* * * *	4,546	2	PROVISIONAL
0	50	4,546	497	ELECTION DAY
0	276	4,546	3,301	EARLY VOTE
				0840 TONTO
	133	2,142	1,731	Total
* * *	* * *	2,142	2	PROVISIONAL
0	24	2,142	185	ELECTION DAY
_	109	2,142	1,544	EARLY VOTE
				0833 TIERRA ESTE
0	436	5,868	5,044	Total
* * *	* * *	5,868	ω	PROVISIONAL
0	52	5,868	441	ELECTION DAY
0	384	5,868	4,600	EARLY VOTE
				0810 SUNLAND VILLAGE
0	400	4,808	3,848	Total
* * *	* * * *	4,808	2	PROVISIONAL
0	58	4,808	494	ELECTION DAY
0	341	4,808	3,352	EARLY VOTE
				0801 SUN TRAILS
Overvotes	Undervotes	Registered Voters	Times Cast	Precinct

32.46%	485	67.54%	1,009	Total
	0		0	PROVISIONAL
42.35%	36	57.65%	49	ELECTION DAY
31.87%	449	68.13%	960	EARLY VOTE
				0861 USERY PASS
* * *	* * * *	* * *	* * *	Total
	0		0	PROVISIONAL
* * *	* * *	* * *	* * *	ELECTION DAY
* * *	* * *	* * *	* * *	EARLY VOTE
				0848 TRES
35.23%	1,224	64.77%	2,250	Total
* * * *	* * * *	* * *	* * * *	PROVISIONAL
33.78%	151	66.22%	296	ELECTION DAY
35.44%	1,072	64.56%	1,953	EARLY VOTE
				0840 TONTO
35.44%	566	64.56%	1,031	Total
* * * *	* * *	* * *	* * *	PROVISIONAL
31.68%	51	68.32%	110	ELECTION DAY
35.84%	514	64.16%	920	EARLY VOTE
				0833 TIERRA ESTE
28.15%	1,297	71.85%	3,311	Total
* * *	* * *	* * *	* * *	PROVISIONAL
30.59%	119	69.41%	270	ELECTION DAY
27.92%	1,177	72.08%	3,039	EARLY VOTE
				0810 SUNLAND VILLAGE
30.13%	1,039	69.87%	2,409	Total
* * * *	* * *	* * *	* * *	PROVISIONAL
33.72%	147	66.28%	289	ELECTION DAY
29.62%	892	70.38%	2,119	EARLY VOTE
				0801 SUN TRAILS
(NON)	BOND APPROVAL,	(NON)	BOND APPROVAL, YES	Precinct

67	22074	286 270	221 806	1
67	22,374	286,270	231,896	Electionwide - Total
_	320	3,885	3,129	Total
* * *	* * *	3,885	7	PROVISIONAL
	74	3,885	428	ELECTION DAY
0	244	3,885	2,694	EARLY VOTE
				0927 WOODGLEN
0	315	3,399	2,846	Total
* * *	* * *	3,399	4	PROVISIONAL
0	49	3,399	336	ELECTION DAY
0	266	3,399	2,506	EARLY VOTE
				0916 WILLIAMS FIELD
	112	1,369	1,123	Total
* * *	* * *	1,369	2	PROVISIONAL
0	10	1,369	91	ELECTION DAY
	101	1,369	1,030	EARLY VOTE
				0909 WIER
	196	2,817	2,186	Total
* * *	* * *	2,817	5	PROVISIONAL
0	35	2,817	301	ELECTION DAY
_	161	2,817	1,880	EARLY VOTE
				0901 WESTWOOD
	295	3,432	2,835	Total
* * *	* * * *	3,432	_	PROVISIONAL
0	51	3,432	357	ELECTION DAY
	244	3,432	2,477	EARLY VOTE
				0886 WATER WORKS
2	236	3,259	2,661	Total
* * *	* * *	3,259	ω	PROVISIONAL
0	47	3,259	338	ELECTION DAY
2	188	3,259	2,320	EARLY VOTE
				0863 VALENCIA GROVES
Overvotes	Undervotes	Registered Voters	Times Cast	Precinct

						0927 W					0916 W					0909 WIER					0901 W					0886 W					0863 V	Precinct
County - Total	Electionwide - Total	Total	PROVISIONAL	ELECTION DAY	EARLY VOTE	0927 WOODGLEN	Total	PROVISIONAL	ELECTION DAY	EARLY VOTE	0916 WILLIAMS FIELD	Total	PROVISIONAL	ELECTION DAY	EARLY VOTE	/IER	Total	PROVISIONAL	ELECTION DAY	EARLY VOTE	0901 WESTWOOD	Total	PROVISIONAL	ELECTION DAY	EARLY VOTE	0886 WATER WORKS	Total	PROVISIONAL	ELECTION DAY	EARLY VOTE	0863 VALENCIA GROVES	#
149,535	149,535	2,179	* * *	282	1,892		1,786	* * *	208	1,576		782	* * *	58	724		1,495	* * *	210	1,280		1,893	* * *	232	1,660		1,595	* * *	204	1,390		BOND APPR
71.39%	71.39%	77.60%	* * * *	79.89%	77.22%		70.56%	* * *	72.47%	70.36%		77.43%	* * *	71.60%	78.02%		75.16%	* * * *	78.95%	74.51%		74.56%	* * * *	75.82%	74.37%		65.83%	* * * *	70.10%	65.26%		(NON)
59,920	59,920	629	* * *	71	558		745	* * *	79	664		228	* * *	23	204		494	* * *	56	438		646	* * *	74	572		828	* * *	87	740		BOND APPR
28.61%	28.61%	22.40%	* * *	20.11%	22.78%		29.44%	* * *	27.53%	29.64%		22.57%	* * *	28.40%	21.98%		24.84%	* * *	21.05%	25.49%		25.44%	* * *	24.18%	25.63%		34.17%	* * *	29.90%	34.74%		(NON)
209,455	209,455	2,808	* * *	353	2,450		2,531	* * *	287	2,240		1,010	* * *	81	928		1,989	***	266	1,718		2,539	**	306	2,232		2,423	**	291	2,130		Total Votes

Page: 92 of 125 11/16/2024 11:16:15 AM

Mesa-QUESTION 3 (Vote for 1) **** - Insufficient Turnout to Protect Voter Privacy

297	3,795	3,032	Total
* * *	3,795	_	PROVISIONAL
50	3,795	333	ELECTION DAY
247	3,795	2,698	EARLY VOTE
			0042 AUGUSTA RANCH
27	296	247	Total
* * *	296		PROVISIONAL
3	296	20	ELECTION DAY
23	296	226	EARLY VOTE
			0038 ASPEN
249	4,054	3,431	Total
* * *	4,054		PROVISIONAL
42	4,054	326	ELECTION DAY
207	4,054	3,104	EARLY VOTE
			0028 ARBOLEDA
397	5,028	4,439	Total
* * *	5,028	7	PROVISIONAL
51	5,028	378	ELECTION DAY
345	5,028	4,054	EARLY VOTE
			0026 APACHE WELLS
* * * *	0		Total
0	0	0	PROVISIONAL
* * *	0		ELECTION DAY
0	0	0	EARLY VOTE
			0024 APACHE
			Electionwide
			County
Undervotes	Registered Voters	Times Cast	Precinct

2,735	31.81%	870	68.19%	1,865	Total
***	* * * *	* * * *	* * * *	* * *	PROVISIONAL
283	34.28%	97	65.72%	186	ELECTION DAY
2,451	31.54%	773	68.46%	1,678	EARLY VOTE
					0042 AUGUSTA RANCH
220	30.45%	67	69.55%	153	Total
* * *	* * * *	* * *	* * * *	* * *	PROVISIONAL
17	29.41%	5	70.59%	12	ELECTION DAY
203	30.54%	62	69.46%	141	EARLY VOTE
					0038 ASPEN
3,180	44.37%	1,411	55.63%	1,769	Total
* * *	* * * *	* * *	* * *	* * *	PROVISIONAL
284	36.27%	103	63.73%	181	ELECTION DAY
2,895	45.15%	1,307	54.85%	1,588	EARLY VOTE
					0028 ARBOLEDA
4,040	42.65%	1,723	57.35%	2,317	Total
* * *	* * * *	* * *	* * *	* * *	PROVISIONAL
327	36.70%	120	63.30%	207	ELECTION DAY
3,707	43.22%	1,602	56.78%	2,105	EARLY VOTE
					0026 APACHE WELLS
* * *	* * * *	* * *	* * *	* * *	Total
0		0		0	PROVISIONAL
***	* * * *	* * * *	* * *	* * *	ELECTION DAY
0		0		0	EARLY VOTE
					0024 APACHE
					Electionwide
					County
Total Votes	(NON)	BOND APPROVAL,	(NON)	BOND APPROVAL, YES	Precinct

_	327	3,780	3,168	Total
* * *	* * * *	3,780	3	PROVISIONAL
0	52	3,780	394	ELECTION DAY
_	275	3,780	2,771	EARLY VOTE
				0102 CANYON RIM
	212	3,038	2,644	Total
* * *	* * * *	3,038	3	PROVISIONAL
0	26	3,038	269	ELECTION DAY
	186	3,038	2,372	EARLY VOTE
				0099 CANDLELIGHT
0	173	2,080	1,858	Total
* * *	* * * *	2,080	2	PROVISIONAL
0	18	2,080	99	ELECTION DAY
0	155	2,080	1,757	EARLY VOTE
				0093 CALYPSO
0	194	2,756	1,883	Total
* * *	* * * *	2,756	2	PROVISIONAL
0	39	2,756	267	ELECTION DAY
0	154	2,756	1,614	EARLY VOTE
				0081 BUCKLEY
	96	1,225	962	Total
0	0	1,225	0	PROVISIONAL
	28	1,225	155	ELECTION DAY
0	68	1,225	807	EARLY VOTE
				0066 BLOOM
0	318	4,616	3,697	Total
* * * *	* * * *	4,616	4	PROVISIONAL
0	52	4,616	405	ELECTION DAY
0	265	4,616	3,288	EARLY VOTE
				0047 AZTEC SPRINGS
Overvotes	Undervotes	Registered Voters	Times Cast	Precinct
				1 age. 20 of FED

BOND APPR 1,062 35.13% 3,023 1,062 35.13% 3,023 1,20 33.99% 35.3 ***** ***** 1,183 35.01% 3,379 258 34.91% 739 46 36.51% 126 0 30.35.14% 865 304 35.14% 865 3304 35.14% 865 404 23.92% 1,689 404 23.92% 1,689 647 40.39% 1,689 647 40.39% 1,689 647 40.39% 1,689 685 40.65% 1,685 96 39.51% 2,185 96 39.51% 2,185 96 39.51% 2,185 96 39.51% 2,431 1,027 42.25% 2,431 802 32.14% 2,495 110 32.16% 342			
NO N	* * *	* * *	PROVISIONAL
NO (NO NO N	67.84%	232	ELECTION DAY
NO (NO (NO (NO (NO (NO (NO (NO (NO (NO (67.86%	1,693	EARLY VOTE
NO N			0102 CANYON RIM
NO (NO NO N	57.75%	1,404	Total
NO N	* * * *	* * * * *	PROVISIONAL
PO S S S S S S S S S S S S S S S S S S S	60.49%	147	ELECTION DAY
NO (NO (NO (NO (NO (NO (NO (NO (NO (NO (57.48%	1,256	EARLY VOTE
PO P			0099 CANDLELIGHT
NO (NO (NO (NO (NO (NO (NO (NO (NO (NO (59.35%	1,000	Total
PO RO	* * * *	* * * *	PROVISIONAL
PO P	55.56%	45	ELECTION DAY
NO N	59.61%	955	EARLY VOTE
PO P			0093 CALYPSO
NO (NO NO N	76.08%	1,285	Total
NO N	* * *	* * *	PROVISIONAL
20 00 00 00 00 00 00 00 00 00 00 00 00 0	76.75%	175	ELECTION DAY
NO N	76.03%	1,110	EARLY VOTE
NO N			0081 BUCKLEY
NO (NO NO N	64.86%	561	Total
NO N		0	PROVISIONAL
O (N)	63.49%	80	ELECTION DAY
NO (NO NO N	65.09%	481	EARLY VOTE
O (NO NO N			0066 BLOOM
NO (NON) NO (NON) 120 35.13% *****	64.99%	2,196	Total
NO (NON) 33.99%	* * * *	* * * * *	PROVISIONAL
NO (NON) 35.13%	66.01%	233	ELECTION DAY
NO (NON)	64.87%	1,961	EARLY VOTE
NO (NON)			0047 AZTEC SPRINGS
OVAL,	(NON)	BOND APPROVAL, YES (NON)	Precinct

0	73	808	614	Total
0	0	808	0	PROVISIONAL
0	12	808	82	ELECTION DAY
0	61	808	532	EARLY VOTE
				0141 CLOVIS
0	82	1,352	930	Total
* * *	* * * *	1,352	2	PROVISIONAL
0	14	1,352	130	ELECTION DAY
0	67	1,352	798	EARLY VOTE
				0140 CLOVER
0	380	4,895	4,048	Total
* * *	* * * * *	4,895	5	PROVISIONAL
0	62	4,895	405	ELECTION DAY
0	317	4,895	3,638	EARLY VOTE
				0134 CITRUS GROVES
	298	3,598	2,885	Total
* * *	* * * * *	3,598	2	PROVISIONAL
0	58	3,598	328	ELECTION DAY
	240	3,598	2,555	EARLY VOTE
				0133 CITRUS GARDENS
0	117	2,059	1,550	Total
* * *	* * * *	2,059	9	PROVISIONAL
0	14	2,059	226	ELECTION DAY
0	102	2,059	1,315	EARLY VOTE
				0118 CENTENNIAL
0	257	3,107	2,552	Total
* * *	* * * * *	3,107	ω	PROVISIONAL
0	42	3,107	306	ELECTION DAY
0	215	3,107	2,243	EARLY VOTE
				0111 CARRIAGE LANE
Overvotes	Undervotes	Registered Voters	Times Cast	Precinct

36.23%	196	63.77%	345	Total
	0		0	PROVISIONAL
35.71%	25	64.29%	45	ELECTION DAY
36.31%	171	63.69%	300	EARLY VOTE
				0141 CLOVIS
28.54%	242	71.46%	606	Total
* * *	* * *	* * *	* * *	PROVISIONAL
31.03%	36	68.97%	80	ELECTION DAY
28.04%	205	71.96%	526	EARLY VOTE
				0140 CLOVER
32.44%	1,190	67.56%	2,478	Total
* * *	* * *	* * *	* * *	PROVISIONAL
29.15%	100	70.85%	243	ELECTION DAY
32.79%	1,089	67.21%	2,232	EARLY VOTE
				0134 CITRUS GROVES
32.83%	849	67.17%	1,737	Total
* * *	* * *	* * *	* * *	PROVISIONAL
32.96%	89	67.04%	181	ELECTION DAY
32.80%	759	67.20%	1,555	EARLY VOTE
				0133 CITRUS GARDENS
26.10%	374	73.90%	1,059	Total
***	* * *	* * *	* * *	PROVISIONAL
28.77%	61	71.23%	151	ELECTION DAY
25.64%	311	74.36%	902	EARLY VOTE
				0118 CENTENNIAL
28.89%	663	71.11%	1,632	Total
* * * *	* * *	* * *	* * *	PROVISIONAL
30.30%	80	69.70%	184	ELECTION DAY
28.75%	583	71.25%	1,445	EARLY VOTE
				0111 CARRIAGE LANE
(NON)	BOND APPROVAL,	(NON)	BOND APPROVAL, YES	Precinct

9
0
95
앜
\vdash
2
UΠ

		2 5 7 7		
0	0	3,574	0	PROVISIONAL
0	32	3,574	334	ELECTION DAY
	246	3,574	2,657	EARLY VOTE
				0205 DENALI
0	26	337	266	Total
0	0	337	0	PROVISIONAL
0	ω	337	55	ELECTION DAY
0	23	337	211	EARLY VOTE
				0195 DALLAS
0	142	1,814	1,568	Total
* * *	* * *	1,814	4	PROVISIONAL
0	34	1,814	168	ELECTION DAY
0	107	1,814	1,396	EARLY VOTE
				0186 CROCUS
	371	4,788	3,987	Total
* * * *	* * *	4,788	ω	PROVISIONAL
0	60	4,788	530	ELECTION DAY
	311	4,788	3,454	EARLY VOTE
				0185 CRISMON
0	224	3,188	2,619	Total
0	0	3,188	0	PROVISIONAL
0	41	3,188	327	ELECTION DAY
0	183	3,188	2,292	EARLY VOTE
				0177 COVINA
0	83	1,096	932	Total
0	0	1,096	0	PROVISIONAL
0	9	1,096	68	ELECTION DAY
0	74	1,096	864	EARLY VOTE
				0145 COLBY
Overvotes	Undervotes	Registered Voters	Times Cast	Precinct

	37.24%	1,010	62.76%	1,702	Total
		0		0	PROVISIONAL
	33.77%	102	66.23%	200	ELECTION DAY
	37.68%	908	62.32%	1,502	EARLY VOTE
					0205 DENALI
	37.92%	91	62.08%	149	Total
		0		0	PROVISIONAL
	28.85%	15	71.15%	37	ELECTION DAY
	40.43%	76	59.57%	112	EARLY VOTE
					0195 DALLAS
	36.33%	518	63.67%	908	Total
	* * * *	* * * *	* * *	* * * *	PROVISIONAL
	44.03%	59	55.97%	75	ELECTION DAY
	35.61%	459	64.39%	830	EARLY VOTE
					0186 CROCUS
	27.44%	992	72.56%	2,623	Total
	* * *	* * *	* * *	* * *	PROVISIONAL
	25.96%	122	74.04%	348	ELECTION DAY
3,142	27.69%	870	72.31%	2,272	EARLY VOTE
					0185 CRISMON
	38.87%	931	61.13%	1,464	Total
		0		0	PROVISIONAL
	32.87%	94	67.13%	192	ELECTION DAY
2,109	39.69%	837	60.31%	1,272	EARLY VOTE
					0177 COVINA
	36.75%	312	63.25%	537	Total
		0		0	PROVISIONAL
	49.15%	29	50.85%	30	ELECTION DAY
	35.82%	283	64.18%	507	EARLY VOTE
					0145 COLBY
	(NON)	BOND APPROVAL,	(NON)	BOND APPROVAL, YES	Precinct

		[]	1,000	lotal
1	146	2364	1 589	T0+2
* * *	* * * *	2,364	10	PROVISIONAL
0	26	2,364	235	ELECTION DAY
	118	2,364	1,344	EARLY VOTE
				0257 ELLSWORTH PARK
	289	3,440	2,800	Total
* * *	* * * *	3,440	2	PROVISIONAL
0	55	3,440	404	ELECTION DAY
	233	3,440	2,394	EARLY VOTE
				0249 EASTRIDGE
	303	3,554	3,126	Total
* * *	* * * *	3,554	2	PROVISIONAL
0	49	3,554	294	ELECTION DAY
	254	3,554	2,830	EARLY VOTE
				0248 EASTMARK
0	225	2,748	2,138	Total
* * *	* * *	2,748	6	PROVISIONAL
0	42	2,748	270	ELECTION DAY
0	182	2,748	1,862	EARLY VOTE
				0241 DUKE
	392	4,756	4,092	Total
* * * *	* * * *	4,756	ω	PROVISIONAL
0	64	4,756	426	ELECTION DAY
	327	4,756	3,663	EARLY VOTE
				0230 DOBSON RANCH
0	317	3,906	3,256	Total
* * *	* * * *	3,906	ω	PROVISIONAL
0	42	3,906	349	ELECTION DAY
0	275	3,906	2,904	EARLY VOTE
				0211 DESERT HAVEN
Overvotes	Undervotes	Registered Voters	Times Cast	Precinct

69.32% 75.92% **** 69.91% 66.62% 68.48% **** 66.89%	1,785 186 **** 1,973 1,439 239 ***** 1,679 829 147	Total 0248 EASTMARK EARLY VOTE ELECTION DAY PROVISIONAL Total 0249 EASTRIDGE EARLY VOTE ELECTION DAY PROVISIONAL Total 0257 ELLSWORTH PARK EARLY VOTE ELECTION DAY PROVISIONAL
69.32% 75.92% **** 69.91% 66.62% 68.48% **** 66.89%	1,785 186 **** 1,973 1,439 239 239 **** 1,679 829	EASTMARK EARLY' ELECTION PROVISION EARLY' ELECTION PROVISION PROVISION PROVISION PROVISION ELECTION ELECTION ELECTION
69.32% 75.92% **** 69.91% 66.62% 68.48% **** 66.89%	1,785 186 **** 1,973 1,439 239 **** 1,679	EASTMARK EARLY ELECTION PROVISIC EASTRIDGE EASTRIDGE EARLY ELECTION PROVISIC ELLSWORTH PARK EARLY
69.32% 75.92% **** 69.91% 66.62% 68.48% ****	1,785 186 **** 1,973 1,439 239 239 *****	EASTMARK EARLY ELECTION PROVISIC EASTRIDGE EASTRIDGE EARLY ELECTION PROVISIC
69.32% 75.92% **** 69.91% 66.62% 68.48% ****	1,785 186 **** 1,973 1,439 239 ****	EASTMARK EARLY ELECTION PROVISIC EASTRIDGE EARLY EARLY PROVISIC
69.32% 75.92% **** 69.91% 66.62% 68.48%	1,785 186 **** 1,973 1,439 239 *****	EASTMARK EARLY ELECTION PROVISION ELECTION ELECTION PROVISION PROVISION
69.32% 75.92% ***** 69.91% 66.62% 68.48%	1,785 186 **** 1,973 1,439 239	EASTMARK EARLY ELECTION PROVISION EASTRIDGE EASTRIDGE EARLY
69.32% 75.92% **** 69.91%	1,785 186 **** 1,973	EASTMARK EARLY ELECTION PROVISIC EASTRIDGE EASTRIDGE
69.32% 75.92% **** 69.91%	1,785 186 **** 1,973	EASTMARK EARLY ELECTION PROVISION ELECTION PROVISION
69.32% 75.92% ***** 69.91%	1,785 186 ****	EARLY EARLY ROVISION
69.32% 75.92% ****	1,785 186 ****	Total 0248 EASTMARK EARLY VOTE ELECTION DAY PROVISIONAL
69.32% 75.92%	1,785 186	Total 0248 EASTMARK EARLY VOTE ELECTION DAY
69.32%	1,785	Total 0248 EASTMARK EARLY VOTE
		Total 0248 EASTMARK
		Total
76.58%	1,465	
* * * *	* * *	PROVISIONAL
70.18%	160	ELECTION DAY
77.50%	1,302	EARLY VOTE
		0241 DUKE
71.56%	2,647	Total
* * * *	* * *	PROVISIONAL
72.93%	264	ELECTION DAY
71.39%	2,381	EARLY VOTE
		0230 DOBSON RANCH
65.16%	1,915	Total
* * * *	***	PROVISIONAL
60.59%	186	ELECTION DAY
65.65%	1,726	EARLY VOTE
		0211 DESERT HAVEN
(NON)	BOND APPROVAL,	Precinct
	ON)	S

	100	,,,,,,,	1,7,1	lotal
0	268	4 190	2 941	T
* * *	* * * *	4,190	3	PROVISIONAL
0	85	4,190	547	ELECTION DAY
0	183	4,190	2,391	EARLY VOTE
				0270 ESQUIRE
0	191	2,170	1,710	Total
* * *	* * * * *	2,170	ω	PROVISIONAL
0	42	2,170	268	ELECTION DAY
0	149	2,170	1,439	EARLY VOTE
				0268 ESCONDIDO
0	143	1,735	1,592	Total
* * *	* * * *	1,735		PROVISIONAL
0	26	1,735	205	ELECTION DAY
0	116	1,735	1,386	EARLY VOTE
				0265 ESCALADE
2	233	3,239	2,792	Total
* * *	* * * * *	3,239	2	PROVISIONAL
2	47	3,239	308	ELECTION DAY
0	186	3,239	2,482	EARLY VOTE
				0264 ENTZ
0	286	3,408	2,897	Total
* * *	* * * * *	3,408	ω	PROVISIONAL
0	4	3,408	290	ELECTION DAY
0	241	3,408	2,604	EARLY VOTE
				0263 ENID PARK
	263	3,906	3,508	Total
0	0	3,906	0	PROVISIONAL
0	30	3,906	184	ELECTION DAY
	233	3,906	3,324	EARLY VOTE
				0262 ENCLAVE
Overvotes	Undervotes	Registered Voters	Times Cast	Precinct

22.30%	596	77.70%	2,077	Total
* * *	* * *	* * *	* * *	PROVISIONAL
22.08%	102	77.92%	360	ELECTION DAY
22.33%	493	77.67%	1,715	EARLY VOTE
				0270 ESQUIRE
25.48%	387	74.52%	1,132	Total
* * *	* * *	* * *	* * *	PROVISIONAL
25.66%	58	74.34%	168	ELECTION DAY
25.43%	328	74.57%	962	EARLY VOTE
				0268 ESCONDIDO
33.20%	481	66.80%	968	Total
* * *	* * *	* * *	* * *	PROVISIONAL
29.61%	53	70.39%	126	ELECTION DAY
33.70%	428	66.30%	842	EARLY VOTE
				0265 ESCALADE
46.66%	1,193	53.34%	1,364	Total
* * *	* * *	* * *	* * *	PROVISIONAL
44.79%	116	55.21%	143	ELECTION DAY
46.86%	1,076	53.14%	1,220	EARLY VOTE
				0264 ENTZ
37.23%	972	62.77%	1,639	Total
* * *	* * * *	* * *	* * *	PROVISIONAL
33.33%	82	66.67%	164	ELECTION DAY
37.66%	890	62.34%	1,473	EARLY VOTE
				0263 ENID PARK
39.00%	1,265	61.00%	1,979	Total
	0		0	PROVISIONAL
26.62%	41	73.38%	113	ELECTION DAY
39.61%	1,224	60.39%	1,866	EARLY VOTE
				0262 ENCLAVE
(NON)	BOND APPROVAL,	(NON)	BOND APPROVAL, YES	Precinct

α
9
Ф
10
$\widetilde{\infty}$
0
4
\vdash
2
5

0	0	3,097	0	PROVISIONAL
0	33	3,097	275	ELECTION DAY
	177	3,097	2,380	EARLY VOTE
				0307 GENE AUTRY
0	221	2,978	2,580	Total
* * * *	* * *	2,978	ω	PROVISIONAL
0	38	2,978	241	ELECTION DAY
0	183	2,978	2,336	EARLY VOTE
				0303 GARY
0	188	2,847	2,405	Total
0	0	2,847	0	PROVISIONAL
0	26	2,847	284	ELECTION DAY
0	162	2,847	2,121	EARLY VOTE
				0295 FREMONT
0	323	4,293	3,706	Total
* * * *	* * *	4,293	ω	PROVISIONAL
0	56	4,293	403	ELECTION DAY
0	267	4,293	3,300	EARLY VOTE
				0280 FENIMORE
2	165	2,394	1,967	Total
* * *	* * *	2,394	1	PROVISIONAL
0	26	2,394	218	ELECTION DAY
2	139	2,394	1,748	EARLY VOTE
				0279 FALCON HILL
0	154	2,173	1,591	Total
***	* * *	2,173	4	PROVISIONAL
0	40	2,173	238	ELECTION DAY
0	113	2,173	1,349	EARLY VOTE
				0277 FAIRWAY
Overvotes	Undervotes	Registered Voters	Times Cast	Precinct

	0		0	PROVISIONAL
36.78%	89	63.22%	153	ELECTION DAY
48.05%	1,058	51.95%	1,144	EARLY VOTE
				0307 GENE AUTRY
38.83%	916	61.17%	1,443	Total
* * * *	* * *	* * * *	* * *	PROVISIONAL
43.84%	89	56.16%	114	ELECTION DAY
38.37%	826	61.63%	1,327	EARLY VOTE
				0303 GARY
41.41%	918	58.59%	1,299	Total
	0		0	PROVISIONAL
42.25%	109	57.75%	149	ELECTION DAY
41.30%	809	58.70%	1,150	EARLY VOTE
				0295 FREMONT
46.29%	1,566	53.71%	1,817	Total
* * *	* * *	* * * *	* * *	PROVISIONAL
46.69%	162	53.31%	185	ELECTION DAY
46.26%	1,403	53.74%	1,630	EARLY VOTE
				0280 FENIMORE
46.33%	834	53.67%	966	Total
* * * *	* * *	* * *	* * * *	PROVISIONAL
36.98%	71	63.02%	121	ELECTION DAY
47.42%	762	52.58%	845	EARLY VOTE
				0279 FALCON HILL
24.91%	358	75.09%	1,079	Total
* * *	* * *	* * * *	* * *	PROVISIONAL
21.21%	42	78.79%	156	ELECTION DAY
25.57%	316	74.43%	920	EARLY VOTE
				0277 FAIRWAY
(INOIN)	NO	(NON)	YES	Precinct
		(NON)	BOND APPROVAL, 78.79% 316 74.43% 316 775.09% 358 75.09% 358 52.58% 762 53.74% 1,403 53.71% 1,566	(NON) (N

P
5
je:
99
읔
\vdash
2
5

0	000	4 446	3 650	1
* * *	* * * *	4,446	9	PROVISIONAL
0	74	4,446	527	ELECTION DAY
0	306	4,446	3,123	EARLY VOTE
				0351 HARMONY PARK
0	233	3,514	2,186	Total
* * * *	* * * *	3,514	2	PROVISIONAL
0	58	3,514	420	ELECTION DAY
0	175	3,514	1,764	EARLY VOTE
				0344 GUERRERO
0	341	4,804	4,049	Total
* * *	* * *	4,804		PROVISIONAL
0	4	4,804	413	ELECTION DAY
0	297	4,804	3,635	EARLY VOTE
				0342 GROVES
0	399	5,631	4,629	Total
* * *	* * *	5,631	7	PROVISIONAL
0	73	5,631	587	ELECTION DAY
0	325	5,631	4,035	EARLY VOTE
				0336 GREENFIELD PARK
	412	5,269	3,944	Total
* * *	* * * *	5,269	7	PROVISIONAL
	98	5,269	611	ELECTION DAY
0	311	5,269	3,326	EARLY VOTE
				0325 GOLDEN HILLS
0	271	3,568	3,061	Total
* * *	* * * *	3,568	4	PROVISIONAL
0	43	3,568	260	ELECTION DAY
0	228	3,568	2,797	EARLY VOTE
				0321 GLENVIEW
Overvotes	Undervotes	Registered Voters	Times Cast	Precinct

32 81%	1,076	67.19%	2,203	Total
* * * *	***	* * *	***	PROVISIONAL
32.89%	149	67.11%	304	ELECTION DAY
32.80%	924	67.20%	1,893	EARLY VOTE
				0351 HARMONY PARK
23.30%	455	76.70%	1,498	Total
* * *	* * *	* * *	* * *	PROVISIONAL
26.52%	96	73.48%	266	ELECTION DAY
22.53%	358	77.47%	1,231	EARLY VOTE
				0344 GUERRERO
38.05%	1,411	61.95%	2,297	Total
* * *	* * *	* * *	* * *	PROVISIONAL
32.52%	120	67.48%	249	ELECTION DAY
38.65%	1,290	61.35%	2,048	EARLY VOTE
				0342 GROVES
37.73%	1,596	62.27%	2,634	Total
* * *	* * *	* * *	* * *	PROVISIONAL
29.57%	152	70.43%	362	ELECTION DAY
38.84%	1,441	61.16%	2,269	EARLY VOTE
				0336 GREENFIELD PARK
32.99%	1,165	67.01%	2,366	Total
* * *	* * *	* * *	* * * *	PROVISIONAL
31.84%	163	68.16%	349	ELECTION DAY
33.20%	1,001	66.80%	2,014	EARLY VOTE
				0325 GOLDEN HILLS
40.86%	1,140	59.14%	1,650	Total
* * * *	* * *	* * *	* * *	PROVISIONAL
35.48%	77	64.52%	140	ELECTION DAY
41.30%	1,061	58.70%	1,508	EARLY VOTE
				0321 GLENVIEW
(NON)	BOND APPROVAL,	(NON)	BOND APPROVAL, YES	Precinct
	41.30% 41.30% 35.48% 40.86% 31.84% 32.99% 32.57% ***** 32.57% ***** 32.52% 32.52% 32.52% 32.52% 32.52% 32.52% 32.52% 32.52% 32.52% 32.52% 32.52%	NO (NON) **** **** **** **** **** **** ****	58.70% 1,061 64.52% 77 **** **** 59.14% 1,140 66.80% 1,001 66.80% 1,001 66.16% 1,140 67.01% 1,165 67.01% 1,165 67.043% 152 **** **** 67.27% 1,596 61.35% 1,441 61.35% 1,290 67.48% 1,290 67.47% 358 76.70% 455 67.11% 1,411	YES (N) YES (N) YES (N) TAPPROVAL, 1,061 140 64.52% ***** 650 59.14% 1,140 1,061 140 66.80% 1,061 140 66.80% 1,001 366 67.01% 1,165 366 67.01% 1,165 367.01% 1,165 368 369 61.16% 1,165 369 61.16% 1,165 360 361 362 70.43% 362 70.43% 362 70.43% 363 67.27% 364 62.27% 365 1,441 367 1,441 367 1,441 367 1,441 367 1,441 368 76.70% 368 76.70% 368 76.70% 368 76.70% 368 76.70% 368 76.70% 378 76.70% 389 76.70% 389 76.70% 389 76.70% 389 76.70% 389 76.70% 389 76.70% 389 924 389 924 389 924 389 924

Page: 100 of 125

	(1,,,	7,702	lotal
0	340	4 210	2 082	1 -
* * *	* * *	4,210	10	PROVISIONAL
0	101	4,210	616	ELECTION DAY
0	237	4,210	2,356	EARLY VOTE
				0394 INDIAN SPRINGS
0	177	2,945	2,159	Total
* * *	* * * *	2,945	л	PROVISIONAL
0	42	2,945	395	ELECTION DAY
0	135	2,945	1,759	EARLY VOTE
				0375 HOHOKAM PARK
2	279	3,493	3,143	Total
* * *	* * * *	3,493		PROVISIONAL
0	17	3,493	192	ELECTION DAY
2	262	3,493	2,950	EARLY VOTE
				0364 HERMOSA VISTA
0	277	3,903	2,619	Total
* * *	* * *	3,903	З	PROVISIONAL
0	59	3,903	477	ELECTION DAY
0	218	3,903	2,139	EARLY VOTE
				0362 HERITAGE
0	0	0	0	Total
0	0	0	0	PROVISIONAL
0	0	0	0	ELECTION DAY
0	0	0	0	EARLY VOTE
				0359 HAWES
0	105	1,185	858	Total
* * *	* * * *	1,185	ω	PROVISIONAL
0	28	1,185	168	ELECTION DAY
0	75	1,185	687	EARLY VOTE
				0353 HARRIS
Overvotes	Undervotes	Registered Voters	Times Cast	Precinct

2,642	18.21%	481	81.79%	2,161	Total
* * *	* * * *	* * *	* * * *	* * *	PROVISIONAL
515	20.58%	106	79.42%	409	ELECTION DAY
2,119	17.60%	373	82.40%	1,746	EARLY VOTE
					0394 INDIAN SPRINGS
1,982	28.71%	569	71.29%	1,413	Total
* * *	* * * *	* * *	* * * *	* * *	PROVISIONAL
353	26.91%	95	73.09%	258	ELECTION DAY
1,624	29.06%	472	70.94%	1,152	EARLY VOTE
					0375 HOHOKAM PARK
2,862	39.66%	1,135	60.34%	1,727	Total
***	* * * *	* * *	* * *	* * *	PROVISIONAL
175	34.29%	60	65.71%	115	ELECTION DAY
2,686	40.02%	1,075	59.98%	1,611	EARLY VOTE
					0364 HERMOSA VISTA
2,342	26.81%	628	73.19%	1,714	Total
* * *	* * * *	* * *	* * * *	* * *	PROVISIONAL
418	25.84%	108	74.16%	310	ELECTION DAY
1,921	26.97%	518	73.03%	1,403	EARLY VOTE
					0362 HERITAGE
		0		0	Total
		0		0	PROVISIONAL
		0		0	ELECTION DAY
		0		0	EARLY VOTE
					0359 HAWES
753	26.69%	201	73.31%	552	Total
* ** *	* * * *	* * *	* * *	* * *	PROVISIONAL
140	30.71%	43	69.29%	97	ELECTION DAY
612	25.82%	158	74.18%	454	EARLY VOTE
					0353 HARRIS
Total Votes	(NON)	BOND APPROVAL,	(NON)	BOND APPROVAL, YES	Precinct

Page:
101
앜
125

0	200	2,803	2,407	Total
* * *	* * * *	2,803	2	PROVISIONAL
0	24	2,803	220	ELECTION DAY
0	176	2,803	2,185	EARLY VOTE
				0464 LONGBOW
	267	3,384	2,825	Total
* * *	* * *	3,384		PROVISIONAL
0	45	3,384	299	ELECTION DAY
	222	3,384	2,525	EARLY VOTE
				0456 LOBO
	146	2,396	2,036	Total
* * *	* * *	2,396	ω	PROVISIONAL
0	33	2,396	250	ELECTION DAY
	113	2,396	1,783	EARLY VOTE
				0445 LEHI
0	187	2,337	1,963	Total
* * *	* * * *	2,337		PROVISIONAL
0	36	2,337	233	ELECTION DAY
0	151	2,337	1,729	EARLY VOTE
				0444 LEGACY
	265	3,677	3,312	Total
* * *	* * *	3,677	2	PROVISIONAL
0	ಹ	3,677	151	ELECTION DAY
	252	3,677	3,159	EARLY VOTE
				0438 LAS SENDAS
0	313	4,622	3,054	Total
0	0	4,622		PROVISIONAL
0	75	4,622	581	ELECTION DAY
0	238	4,622	2,462	EARLY VOTE
				0422 KLEINMAN
Overvotes	Undervotes	Registered Voters	Times Cast	Precinct

42.77%	944	57.23%	1,263	Total
* * *	* * *	* * *	* * *	PROVISIONAL
41.84%	82	58.16%	114	ELECTION DAY
42.91%	862	57.09%	1,147	EARLY VOTE
				0464 LONGBOW
36.64%	937	63.36%	1,620	Total
* * *	* * *	* * *	* * *	PROVISIONAL
27.95%	71	72.05%	183	ELECTION DAY
37.62%	866	62.38%	1,436	EARLY VOTE
				0456 LOBO
47.38%	895	52.62%	994	Total
* * *	* * *	* * *	* * * *	PROVISIONAL
48.39%	105	51.61%	112	ELECTION DAY
47.33%	790	52.67%	879	EARLY VOTE
				0445 LEHI
39.25%	697	60.75%	1,079	Total
* * *	* * *	* * *	* * *	PROVISIONAL
40.10%	79	59.90%	118	ELECTION DAY
39.16%	618	60.84%	960	EARLY VOTE
				0444 LEGACY
48.39%	1,474	51.61%	1,572	Total
* * *	* * *	* * *	* * * *	PROVISIONAL
45.65%	63	54.35%	75	ELECTION DAY
48.55%	1,411	51.45%	1,495	EARLY VOTE
				0438 LAS SENDAS
23.86%	654	76.14%	2,087	Total
27.27%	ω	72.73%	8	PROVISIONAL
23.91%	121	76.09%	385	ELECTION DAY
23.83%	530	76.17%	1,694	EARLY VOTE
				0422 KLEINMAN
(NON)	BOND APPROVAL,	(NON)	BOND APPROVAL, YES	Precinct
	23.83% 23.91% 27.27% 28.65% 48.55% 48.55% 48.55% 48.39% 40.10% 40.10% 47.33% 47.33% 47.33% 47.38% 47.38% 47.38% 47.38% 47.38% 47.38% 47.38% 47.38% 47.38% 47.38% 47.38% 47.38%	NO NON) ***** 9444	76.17% 530 76.17% 530 76.14% 654 76.14% 654 76.14% 654 51.45% 1,411 54.35% 63 ***** ***** 51.61% 1,474 60.84% 618 59.90% 79 **** **** 52.62% 895 52.62% 895 52.62% 895 52.62% 895 52.62% 895 52.63% 937 63.36% 937 63.36% 937 57.23% 944	YES NO APPROVAL, 530 SS 76.09% 121 S 76.17% 530 SS 76.09% 121 S 75.54.35% 654 S 76.18

Page: 102 of 125

0	294	3,435	2,809	Total
***	* * *	3,435	2	PROVISIONAL
0	62	3,435	433	ELECTION DAY
0	230	3,435	2,374	EARLY VOTE
				0512 MESA VISTA
	155	2,776	1,792	Total
* * *	* * *	2,776		PROVISIONAL
_	37	2,776	338	ELECTION DAY
0	118	2,776	1,453	EARLY VOTE
				0511 MESA LINDA
0	88	1,426	1,145	Total
0	0	1,426	0	PROVISIONAL
0	ವ	1,426	139	ELECTION DAY
0	75	1,426	1,006	EARLY VOTE
				0510 MESA GRAND
0	88	1,460	1,006	Total
* * *	* * *	1,460	ω	PROVISIONAL
0	27	1,460	177	ELECTION DAY
0	61	1,460	826	EARLY VOTE
				0500 MCAFEE PLACE
0	232	2,989	2,467	Total
* * *	* * *	2,989	2	PROVISIONAL
0	42	2,989	286	ELECTION DAY
0	190	2,989	2,179	EARLY VOTE
				0468 LOS ALAMOS
0	123	1,373	1,002	Total
* * *	* * *	1,373	ъ	PROVISIONAL
0	36	1,373	203	ELECTION DAY
0	87	1,373	794	EARLY VOTE
				0466 LONGMORE
Overvotes	Undervotes	Registered Voters	Times Cast	Precinct

81.19% 133 18.81% 77.25% 38 22.75% **** **** **** **** ****
86 N 133 38 ***** 173 38 ***** 173 38 89 ***** 852 852 852 852 852 852 852 852 852 852
(1)

Page:
103
앜
125

0	262	2,915	2,526	Total
* * *	* * * *	2,915	ω	PROVISIONAL
0	44	2,915	370	ELECTION DAY
0	216	2,915	2,153	EARLY VOTE
				0597 OVAL
0	282	3,428	2,608	Total
* * *	* * * *	3,428	6	PROVISIONAL
0	65	3,428	430	ELECTION DAY
0	214	3,428	2,172	EARLY VOTE
				0585 OLD WEST
0	144	1,833	1,452	Total
* * *	* * * *	1,833		PROVISIONAL
0	30	1,833	245	ELECTION DAY
0	114	1,833	1,206	EARLY VOTE
				0583 OASIS
	76	1,236	768	Total
* * *	* * *	1,236		PROVISIONAL
0	17	1,236	176	ELECTION DAY
	59	1,236	591	EARLY VOTE
				0578 OAK PARK
0	0	0	0	Total
0	0	0	0	PROVISIONAL
0	0	0	0	ELECTION DAY
0	0	0	0	EARLY VOTE
				0568 NVP 21
0	0	0	0	Total
0	0	0	0	PROVISIONAL
0	0	0	0	ELECTION DAY
0	0	0	0	EARLY VOTE
				0561 NVP 15
Overvotes	Undervotes	Registered Voters	Times Cast	Precinct

				0					0					0					0										0	77
Total	PROVISIONAL	ELECTION DAY	EARLY VOTE	0597 OVAL	Total	PROVISIONAL	ELECTION DAY	EARLY VOTE	0585 OLD WEST	Total	PROVISIONAL	ELECTION DAY	EARLY VOTE	0583 OASIS	Total	PROVISIONAL	ELECTION DAY	EARLY VOTE	0578 OAK PARK	Total	PROVISIONAL	ELECTION DAY	EARLY VOTE	0568 NVP 21	Total	PROVISIONAL	ELECTION DAY	EARLY VOTE	0561 NVP 15	Precinct
1,616	* * *	249	1,366		1,689	* * *	259	1,428		892	* * * *	135	756		533	* * *	112	420		0	0	0	0		0	0	0	0		BOND APPROVAL
71.38%	* * *	76.38%	70.52%		72.61%	* * * *	70.96%	72.93%		68.20%	* * * *	62.79%	69.23%		77.13%	* * * *	70.44%	79.10%												(NON)
648	* * *	77	571		637	* * *	106	530		416	* * *	80	336		158	* * *	47	111		0	0	0	0		0	0	0	0		BOND APPROVAL
28.62%	* * *	23.62%	29.48%		27.39%	* * * *	29.04%	27.07%		31.80%	* * *	37.21%	30.77%		22.87%	* * * *	29.56%	20.90%												(NON)
2,264	* * *	326	1,937		2,326	* * *	365	1,958		1,308	* * *	215	1,092		691	* * *	159	531		0	0	0	0		0	0	0	0		Total Votes

Page:
104
숙
125

_	91	1,448	906	Total
* * *	* * *	1,448	2	PROVISIONAL
	20	1,448	150	ELECTION DAY
0	71	1,448	754	EARLY VOTE
				0632 PENNY LANE
0	242	2,385	2,119	Total
* * *	* * * *	2,385	2	PROVISIONAL
0	38	2,385	267	ELECTION DAY
0	204	2,385	1,850	EARLY VOTE
				0621 PARKWOOD
0	272	3,259	2,615	Total
* * *	* * *	3,259	ω	PROVISIONAL
0	52	3,259	429	ELECTION DAY
0	220	3,259	2,183	EARLY VOTE
				0605 PALM SHADOWS
	132	1,708	1,249	Total
* * *	* * * *	1,708	ω	PROVISIONAL
0	28	1,708	218	ELECTION DAY
	102	1,708	1,028	EARLY VOTE
				0603 PALM HARBOR
0	21	483	317	Total
0	0	483	0	PROVISIONAL
0	4	483	61	ELECTION DAY
0	17	483	256	EARLY VOTE
				0602 PALM GARDENS
0	182	2,685	2,287	Total
* * * *	* * * *	2,685		PROVISIONAL
0	31	2,685	227	ELECTION DAY
0	151	2,685	2,059	EARLY VOTE
				0598 PAINTED MOUNTAIN
Overvotes	Undervotes	Registered Voters	Times Cast	Precinct

814	24.69%	201	75.31%	613	Total
* * *	* * *	* * *	* * *	* * *	PROVISIONAL
129	24.81%	32	75.19%	97	ELECTION DAY
683	24.45%	167	75.55%	516	EARLY VOTE
					0632 PENNY LANE
1,877	30.79%	578	69.21%	1,299	Total
* * *	* * *	* * *	* * *	* * *	PROVISIONAL
229	27.07%	62	72.93%	167	ELECTION DAY
1,646	31.29%	515	68.71%	1,131	EARLY VOTE
					0621 PARKWOOD
2,343	34.70%	813	65.30%	1,530	Total
***	* * *	* * *	* * *	* * *	PROVISIONAL
377	28.12%	106	71.88%	271	ELECTION DAY
1,963	35.97%	706	64.03%	1,257	EARLY VOTE
					0605 PALM SHADOWS
1,116	31.63%	353	68.37%	763	Total
* * *	* * *	* * *	* * *	* * * *	PROVISIONAL
190	25.79%	49	74.21%	141	ELECTION DAY
925	32.76%	303	67.24%	622	EARLY VOTE
					0603 PALM HARBOR
296	28.72%	85	71.28%	211	Total
		0		0	PROVISIONAL
57	26.32%	15	73.68%	42	ELECTION DAY
239	29.29%	70	70.71%	169	EARLY VOTE
					0602 PALM GARDENS
2,105	35.68%	751	64.32%	1,354	Total
* * *	* * *	* * *	* * *	* * * *	PROVISIONAL
196	39.29%	77	60.71%	119	ELECTION DAY
1,908	35.32%	674	64.68%	1,234	EARLY VOTE
					0598 PAINTED MOUNTAIN
Total Votes	(NON)	BOND APPROVAL,	(NON)	BOND APPROVAL, YES	Precinct

Page: 105 of 125

	0	υ,	2,7,7	lotal
0	236	3 177	2 053	T >+>
* * *	* * * *	3,177	2	PROVISIONAL
0	24	3,177	194	ELECTION DAY
0	212	3,177	2,757	EARLY VOTE
				0683 REGAL
0	86	1,671	1,112	Total
* * *	* * * *	1,671	6	PROVISIONAL
0	20	1,671	218	ELECTION DAY
0	65	1,671	888	EARLY VOTE
				0680 REED PARK
	308	4,132	3,722	Total
* * *	* * * * *	4,132	_	PROVISIONAL
	45	4,132	301	ELECTION DAY
0	262	4,132	3,420	EARLY VOTE
				0676 RED MOUNTAIN
0	273	2,890	2,448	Total
* * *	* * *	2,890		PROVISIONAL
0	37	2,890	235	ELECTION DAY
0	235	2,890	2,212	EARLY VOTE
				0658 PORTOBELLO
0	180	2,713	2,001	Total
* * *	* * * *	2,713	_	PROVISIONAL
0	34	2,713	273	ELECTION DAY
0	146	2,713	1,727	EARLY VOTE
				0656 PORTER
0	449	5,919	4,592	Total
0	ω	5,919	1	PROVISIONAL
0	70	5,919	535	ELECTION DAY
0	376	5,919	4,046	EARLY VOTE
				0640 PILGRIM
Overvotes	Undervotes	Registered Voters	Times Cast	Precinct

30.05% 26.88% 12.50% 29.66% 36.40% 37.52% 30.35% 21.72% 21.72% 21.72% 22.56% 21.72% 22.56% 21.72% 22.56% 23.35% 23.35% 23.35% 23.35% 23.35% 23.35% 23.35% 23.35% 23.35%	**** 61.71% 1,307 71.93% 231 72.22% 55 **** 72.03% 287 74.71% 43 ****	143 /2 **** 739 72 1,590 62 127 74 ****	ELECTION DAY PROVISIONAL
30.05% 26.88% 12.50% 29.66% 35.29% 36.40% **** 37.72% **** 29.56% 21.72% **** 29.56% 21.72% **** 29.56% 27.78% **** 27.78% 27.78% 27.78% 27.78% 27.78%			ELECTION DAY
30.05% 26.88% 12.50% 29.66% 35.29% 36.40% **** 31.72% **** 29.56% 21.72% **** 29.56% 21.72% **** 29.56% 21.72% **** 21.72% **** 22.56% 38.29% 38.29% 38.29% 27.78% ****			
30.05% 26.88% 12.50% 29.66% 35.29% 36.40% **** 37.72% **** 21.72% **** 29.56% 21.72% **** 29.56% 21.72% **** 29.56% 21.72% **** 29.56%			EARLY VOTE
30.05% 26.88% 12.50% 29.66% 35.29% 36.40% **** 37.72% **** 29.56% 141.18% **** 29.56% 21.72% 29.56% 21.72% **** 29.56% 41.18% **** 29.56%			0683 REGAL
30.05% 26.88% 12.50% 29.66% 35.29% 36.40% **** 31.72% 21.72% 21.72% 21.72% 21.72% 21.72% 21.72% 21.72% 21.72% 21.72% 21.72% 21.72% 21.72% 21.72% 21.72%			Total
30.05% 26.88% 12.50% 29.66% 35.29% 36.40% **** 37.72% **** 21.72% **** 29.56% 41.18% **** 29.56% 38.06% 41.18% **** 29.56%			PROVISIONAL
30.05% 26.88% 12.50% 29.66% 35.29% 36.40% **** 31.72% 21.72% 21.72% 21.72% 21.72% 38.06% 41.18% ****			ELECTION DAY
30.05% 26.88% 12.50% 29.66% 35.29% 36.40% **** 37.72% 21.72% 21.72% 21.72% 21.72% 21.72% 21.72% 21.72% 21.72% 21.72% 21.72% 21.72%		592 71.	EARLY VOTE
30.05% 26.88% 12.50% 29.66% 35.29% 36.40% **** 37.72% **** 39.56% 38.06% 41.18% ****			0680 REED PARK
30.05% 26.88% 12.50% 29.66% 35.29% 36.40% **** 31.72% 21.72% 21.72% 21.72% 21.72% 38.06% 41.18%		2,106 61.	Total
30.05% 26.88% 12.50% 29.66% 29.66% 35.29% 36.40% **** 37.72% **** 21.72% **** 21.72% 21.72% 41.18%		* * * *	PROVISIONAL
30.05% 26.88% 12.50% 29.66% 35.29% 36.40% **** 31.72% 21.72% 21.72% 29.56%	58.82%	150 58.	ELECTION DAY
30.05% 26.88% 12.50% 29.66% 35.29% 36.40% **** 37.48% 30.35% 21.72% ****	61.94% 1,202	1,956 61.	EARLY VOTE
30.05% 26.88% 12.50% 29.66% 35.29% 36.40% **** 30.35% 21.72% ****			0676 RED MOUNTAIN
30.05% 26.88% 12.50% 29.66% 35.29% 36.40% **** 35.48% 30.35%	70.44% 6-	1,532 70.	Total
30.05% 26.88% 12.50% 29.66% 35.29% 36.40% **** 35.48% 30.35%	* * * * *	* * * *	PROVISIONAL
30.05% 26.88% 12.50% 29.66% 35.29% 36.40% ****	78.28%	155 78.	ELECTION DAY
26.88% 12.50% 29.66% 29.66% 35.29% 36.40% ****	69.65% 60	1,377 69.	EARLY VOTE
30.05% 26.88% 12.50% 29.66% 35.29% 36.40% ****			0658 PORTOBELLO
30.05% 26.88% 12.50% 29.66% 35.29% 36.40%	64.52% 64	1,175 64	Total
26.88% 12.50% 29.66% 35.29%	* * * * *	* * * *	PROVISIONAL
30.05% 26.88% 12.50% 29.66%	63.60%	152 63.	ELECTION DAY
30.05% 26.88% 12.50% 29.66%	64.71% 5!	1,023 64	EARLY VOTE
30.05% 26.88% 12.50% 29.66%			0656 PORTER
30.05% 3,6 26.88% 4	70.34% 1,229	2,914 70.	Total
30.05% 26.88%	87.50%	7 87.	PROVISIONAL
30.05%	73.12% 12	340 73.	ELECTION DAY
(NC	69.95% 1,103	2,567 69.	EARLY VOTE
(NC			0640 PILGRIM
	BOND APPROVAL,	BOND APPROVAL, YES (NON)	Precinct

Page: 106 of 125

0	4	96	67	Total
0	0	96	0	PROVISIONAL
* * *	* * *	96	7	ELECTION DAY
0	ω	96	60	EARLY VOTE
				0792 STRADA
0	41	461	389	Total
0	0	461	0	PROVISIONAL
0	10	461	47	ELECTION DAY
0	31	461	342	EARLY VOTE
				0752 SHEFFIELD
0	27	320	256	Total
* * *	* * *	320	_	PROVISIONAL
0	ω	320	39	ELECTION DAY
0	24	320	216	EARLY VOTE
				0725 SAN MONTEGO
0	514	5,590	4,634	Total
* * *	* * * *	5,590	œ	PROVISIONAL
0	88	5,590	547	ELECTION DAY
0	425	5,590	4,079	EARLY VOTE
				0723 SAN MICHELLE
0	321	3,093	2,677	Total
* * *	* * * *	3,093	ω	PROVISIONAL
0	74	3,093	470	ELECTION DAY
0	247	3,093	2,204	EARLY VOTE
				0697 ROADMASTER
0	234	3,415	2,627	Total
* * *	* * *	3,415	2	PROVISIONAL
0	45	3,415	396	ELECTION DAY
0	189	3,415	2,229	EARLY VOTE
				0695 RIVERVIEW
Overvotes	Undervotes	Registered Voters	Times Cast	Precinct

	28.57%	18	71.43%	45	Total
		0		0	PROVISIONAL
* * *	* * *	* * *	* * *	* * * *	ELECTION DAY
	28.07%	16	71.93%	41	EARLY VOTE
					0792 STRADA
348	16.95%	59	83.05%	289	Total
		0		0	PROVISIONAL
	27.03%	10	72.97%	27	ELECTION DAY
311	15.76%	49	84.24%	262	EARLY VOTE
					0752 SHEFFIELD
229	29.26%	67	70.74%	162	Total
* * *	* * *	* * *	* * *	* * *	PROVISIONAL
	13.89%	U ī	86.11%	31	ELECTION DAY
192	32.29%	62	67.71%	130	EARLY VOTE
					0725 SAN MONTEGO
4,120	34.15%	1,407	65.85%	2,713	Total
* * *	* * *	* * *	* * *	* * *	PROVISIONAL
459	30.07%	138	69.93%	321	ELECTION DAY
3,654	34.70%	1,268	65.30%	2,386	EARLY VOTE
					0723 SAN MICHELLE
2,356	24.75%	583	75.25%	1,773	Total
* * *	* * *	* * *	* * *	* * *	PROVISIONAL
396	21.97%	87	78.03%	309	ELECTION DAY
1,957	25.34%	496	74.66%	1,461	EARLY VOTE
					0697 ROADMASTER
2,393	20.64%	494	79.36%	1,899	Total
***	* * *	* * *	* * *	* * *	PROVISIONAL
351	21.65%	76	78.35%	275	ELECTION DAY
2,040	20.49%	418	79.51%	1,622	EARLY VOTE
					0695 RIVERVIEW
	(NON)	BOND APPROVAL,	(NON)	BOND APPROVAL, YES	Precinct
		-,		-1	

0	107	1,756	1,608	Total
0	0	1,756	0	PROVISIONAL
0	9	1,756	94	ELECTION DAY
0	98	1,756	1,514	EARLY VOTE
				0861 USERY PASS
* * *	* * *	4	4	Total
0	0	4	0	PROVISIONAL
* * *	* * * *	4	2	ELECTION DAY
* * *	* * * *	4	2	EARLY VOTE
				0848 TRES
0	333	4,546	3,800	Total
* * *	* * * *	4,546	2	PROVISIONAL
0	48	4,546	497	ELECTION DAY
0	285	4,546	3,301	EARLY VOTE
				0840 TONTO
0	127	2,142	1,731	Total
* * * *	* * * *	2,142	2	PROVISIONAL
0	23	2,142	185	ELECTION DAY
0	104	2,142	1,544	EARLY VOTE
				0833 TIERRA ESTE
	432	5,868	5,044	Total
* * *	* * *	5,868	ω	PROVISIONAL
0	50	5,868	441	ELECTION DAY
	381	5,868	4,600	EARLY VOTE
				0810 SUNLAND VILLAGE
	391	4,808	3,848	Total
* * *	* * * *	4,808	2	PROVISIONAL
	55	4,808	494	ELECTION DAY
0	335	4,808	3,352	EARLY VOTE
				0801 SUN TRAILS
Overvotes	Undervotes	Registered Voters	Times Cast	Precinct

														_										_					_	_
Total	PROVISIONAL	ELECTION DAY	EARLY VOTE	0861 USERY PASS	Total	PROVISIONAL	ELECTION DAY	EARLY VOTE	0848 TRES	Total	PROVISIONAL	ELECTION DAY	EARLY VOTE	0840 TONTO	Total	PROVISIONAL	ELECTION DAY	EARLY VOTE	0833 TIERRA ESTE	Total	PROVISIONAL	ELECTION DAY	EARLY VOTE	0810 SUNLAND VILLAGE	Total	PROVISIONAL	ELECTION DAY	EARLY VOTE	0801 SUN TRAILS	Precinct
874	0	48	826		* * * *	0	* * *	* * * *		2,044	* * *	276	1,767		983	* * *	103	879		2,878	* * * *	266	2,611		2,265	* * *	291	1,973		BOND APPROVAL, YES
58.23%		56.47%	58.33%		* * *		* * *	* * *		58.96%	* * *	61.47%	58.59%		61.28%	* * *	63.58%	61.04%		62.42%	* * *	68.03%	61.90%		65.54%	* * *	66.44%	65.40%		(NON)
627	0	37	590		* * *	0	* * * *	* * * *		1,423	* * * *	173	1,249		621	* * *	59	561		1,733	* * * *	125	1,607		1,191	* * *	147	1,044		BOND APPROVAL,
41.77%		43.53%	41.67%		* * *		* * *	* * *		41.04%	* * * *	38.53%	41.41%		38.72%	* * *	36.42%	38.96%		37.58%	* * *	31.97%	38.10%		34.46%	* * *	33.56%	34.60%		(NON)
1,501	0	85	1,416		* * *	0	***	**		3,467	* * * *	449	3,016		1,604	***	162	1,440		4,611	* * *	391	4,218		3,456	***	438	3,017		Total Votes

Page: 108 of 125

	1,001	7,007	060/107	County - Total
41	21 601	07C 38C	224 000	
41	21,691	286,270	231,896	Electionwide - Total
	294	3,885	3,129	Total
* * *	* * * * *	3,885	7	PROVISIONAL
0	72	3,885	428	ELECTION DAY
	220	3,885	2,694	EARLY VOTE
				0927 WOODGLEN
	307	3,399	2,846	Total
* * *	* * *	3,399	4	PROVISIONAL
0	48	3,399	336	ELECTION DAY
	259	3,399	2,506	EARLY VOTE
				0916 WILLIAMS FIELD
	116	1,369	1,123	Total
* * *	* * *	1,369	2	PROVISIONAL
0	13	1,369	91	ELECTION DAY
	102	1,369	1,030	EARLY VOTE
				0909 WIER
	182	2,817	2,186	Total
* * * *	* * * *	2,817	5	PROVISIONAL
0	31	2,817	301	ELECTION DAY
	151	2,817	1,880	EARLY VOTE
				0901 WESTWOOD
2	292	3,432	2,835	Total
* * *	* * * *	3,432	_	PROVISIONAL
	53	3,432	357	ELECTION DAY
	239	3,432	2,477	EARLY VOTE
				0886 WATER WORKS
2	222	3,259	2,661	Total
* * *	* * * * *	3,259	ω	PROVISIONAL
0	45	3,259	338	ELECTION DAY
2	176	3,259	2,320	EARLY VOTE
				0863 VALENCIA GROVES
Overvotes	Undervotes	Registered Voters	Times Cast	Precinct

						0					0					0					0					0					0	T
County - Total	Electionwide - Total	Total	PROVISIONAL	ELECTION DAY	EARLY VOTE	0927 WOODGLEN	Total	PROVISIONAL	ELECTION DAY	EARLY VOTE	0916 WILLIAMS FIELD	Total	PROVISIONAL	ELECTION DAY	EARLY VOTE	0909 WIER	Total	PROVISIONAL	ELECTION DAY	EARLY VOTE	0901 WESTWOOD	Total	PROVISIONAL	ELECTION DAY	EARLY VOTE	0886 WATER WORKS	Total	PROVISIONAL	ELECTION DAY	EARLY VOTE	0863 VALENCIA GROVES	Precinct
138,433	138,433	2,134	* * *	271	1,858		1,624	* * *	189	1,432		698	* * * *	53	644		1,488	* * *	213	1,270		1,801	* * *	220	1,580		1,468	* * *	191	1,276		BOND APPRO
65.87%	65.87%	75.30%	* * *	76.12%	75.13%		63.99%	* * *	65.63%	63.76%		69.38%	* * *	67.95%	69.47%		74.29%	* * *	78.89%	73.50%		70.88%	* * *	72.61%	70.63%		60.24%	* * *	65.19%	59.57%		(NON)
71,731	71,731	700	* * *	85	615		914	* * *	99	814		308	* * *	25	283		515	* * *	57	458		740	* * *	83	657		969	* * *	102	866		BOND APPRO
34.13%	34.13%	24.70%	* * *	23.88%	24.87%		36.01%	* * *	34.38%	36.24%		30.62%	* * *	32.05%	30.53%		25.71%	* * *	21.11%	26.50%		29.12%	* * *	27.39%	29.37%		39.76%	* * *	34.81%	40.43%		(NON)
210,164	210,164	2,834	***	356	2,473		2,538	***	288	2,246		1,006	* * *	78	927		2,003	* * *	270	1,728		2,541	* * *	303	2,237		2,437	**	293	2,142		Total Votes

Page: 109 of 125 11/16/2024 11:16:15 AM

Mesa-QUESTION 4 (Vote for 1) **** - Insufficient Turnout to Protect Voter Privacy

	517	3,795	3,032	Total
***	***	3,795	1	PROVISIONAL
	75	3,795	333	ELECTION DAY
	441	3,795	2,698	EARLY VOTE
				0042 AUGUSTA RANCH
	31	296	247	Total
* * *	* * *	296	_	PROVISIONAL
	4	296	20	ELECTION DAY
	26	296	226	EARLY VOTE
				0038 ASPEN
	359	4,054	3,431	Total
* * *	* * *	4,054		PROVISIONAL
	56	4,054	326	ELECTION DAY
	303	4,054	3,104	EARLY VOTE
				0028 ARBOLEDA
	515	5,028	4,439	Total
* * *	* * *	5,028	7	PROVISIONAL
	69	5,028	378	ELECTION DAY
	443	5,028	4,054	EARLY VOTE
				0026 APACHE WELLS
* * *	* * *	0	_	Total
	0	0	0	PROVISIONAL
* * *	* * *	0		ELECTION DAY
	0	0	0	EARLY VOTE
				0024 APACHE
				Electionwide
				County
Overvotes	Undervotes	Registered Voters	Times Cast	Precinct

2,514	26.21%	659	73.79%	1,855	Total
* * *	* * * *	* * *	* * * *	* * *	PROVISIONAL
258	32.56%	84	67.44%	174	ELECTION DAY
2,256	25.49%	575	74.51%	1,681	EARLY VOTE
					0042 AUGUSTA RANCH
216	32.87%	71	67.13%	145	Total
* * * *	* * * *	* * *	* * * *	* * *	PROVISIONAL
16	37.50%	6	62.50%	10	ELECTION DAY
200	32.50%	65	67.50%	135	EARLY VOTE
					0038 ASPEN
3,069	37.83%	1,161	62.17%	1,908	Total
* * *	* * * *	* * *	* * * *	* * *	PROVISIONAL
270	36.30%	98	63.70%	172	ELECTION DAY
2,798	37.96%	1,062	62.04%	1,736	EARLY VOTE
					0028 ARBOLEDA
3,920	35.84%	1,405	64.16%	2,515	Total
* * *	* * * *	* * * *	* * * *	* * * *	PROVISIONAL
309	37.86%	117	62.14%	192	ELECTION DAY
3,607	35.68%	1,287	64.32%	2,320	EARLY VOTE
					0026 APACHE WELLS
* * *	* * * *	* * *	* * * *	* * * * *	Total
0		0		0	PROVISIONAL
* * * *	* * * *	* * *	* * * *	* * *	ELECTION DAY
0		0		0	EARLY VOTE
					0024 APACHE
					Electionwide
					County
Total Votes		NO (NON)		YES (NON)	Precinct

Page: 110 of 125

	7,0	2,700	٥, ١٥٥	Total
0	572	3 780	2 168	1 .
* * *	* * * *	3,780	ω	PROVISIONAL
0	83	3,780	394	ELECTION DAY
0	487	3,780	2,771	EARLY VOTE
				0102 CANYON RIM
0	385	3,038	2,644	Total
* * *	* * *	3,038	ω	PROVISIONAL
0	59	3,038	269	ELECTION DAY
0	325	3,038	2,372	EARLY VOTE
				0099 CANDLELIGHT
	192	2,080	1,858	Total
* * *	* * *	2,080	2	PROVISIONAL
0	21	2,080	99	ELECTION DAY
	171	2,080	1,757	EARLY VOTE
				0093 CALYPSO
0	249	2,756	1,883	Total
* * *	* * *	2,756	2	PROVISIONAL
0	51	2,756	267	ELECTION DAY
0	197	2,756	1,614	EARLY VOTE
				0081 BUCKLEY
	139	1,225	962	Total
0	0	1,225	0	PROVISIONAL
0	32	1,225	155	ELECTION DAY
	107	1,225	807	EARLY VOTE
				0066 BLOOM
0	413	4,616	3,697	Total
* * *	* * *	4,616	4	PROVISIONAL
0	64	4,616	405	ELECTION DAY
0	348	4,616	3,288	EARLY VOTE
				0047 AZTEC SPRINGS
Overvotes	Undervotes	Registered Voters	Times Cast	Precinct

2,596	25.58%	664	74.42%	1,932	Total
* * *	* * *	* * *	* * *	* * *	PROVISIONAL
311	32.48%	101	67.52%	210	ELECTION DAY
2,284	24.65%	563	75.35%	1,721	EARLY VOTE
					0102 CANYON RIM
2,259	33.69%	761	66.31%	1,498	Total
* * *	* * * *	* * *	* * *	* * *	PROVISIONAL
210	40.00%	84	60.00%	126	ELECTION DAY
2,047	32.98%	675	67.02%	1,372	EARLY VOTE
					0099 CANDLELIGHT
1,665	30.57%	509	69.43%	1,156	Total
* ** *	* * * *	* * * *	* * *	* * *	PROVISIONAL
	39.74%	31	60.26%	47	ELECTION DAY
1,585	30.09%	477	69.91%	1,108	EARLY VOTE
					0093 CALYPSO
1,634	23.01%	376	76.99%	1,258	Total
* * *	* * * *	* * *	* * *	* * *	PROVISIONAL
216	26.39%	57	73.61%	159	ELECTION DAY
1,417	22.44%	318	77.56%	1,099	EARLY VOTE
					0081 BUCKLEY
822	29.68%	244	70.32%	578	Total
		0		0	PROVISIONAL
123	34.96%	43	65.04%	80	ELECTION DAY
699	28.76%	201	71.24%	498	EARLY VOTE
					0066 BLOOM
3,284	29.90%	982	70.10%	2,302	Total
* * *	* * * *	* * *	* * *	* * *	PROVISIONAL
341	37.54%	128	62.46%	213	ELECTION DAY
2,940	29.05%	854	70.95%	2,086	EARLY VOTE
					0047 AZTEC SPRINGS
		NO (NON)		YES (NON)	Precinct

				. 0.01
0	91	808	614	Total
0	0	808	0	PROVISIONAL
0	15	808	82	ELECTION DAY
0	76	808	532	EARLY VOTE
				0141 CLOVIS
0	149	1,352	930	Total
* * *	* * * *	1,352	2	PROVISIONAL
0	23	1,352	130	ELECTION DAY
0	125	1,352	798	EARLY VOTE
				0140 CLOVER
	475	4,895	4,048	Total
* * *	* * * *	4,895	ر ن	PROVISIONAL
0	74	4,895	405	ELECTION DAY
	400	4,895	3,638	EARLY VOTE
				0134 CITRUS GROVES
2	384	3,598	2,885	Total
* * * *	* * * *	3,598	2	PROVISIONAL
0	71	3,598	328	ELECTION DAY
2	313	3,598	2,555	EARLY VOTE
				0133 CITRUS GARDENS
0	181	2,059	1,550	Total
* * * *	* * * *	2,059	9	PROVISIONAL
0	27	2,059	226	ELECTION DAY
0	153	2,059	1,315	EARLY VOTE
				0118 CENTENNIAL
0	406	3,107	2,552	Total
* * *	* * * *	3,107	ω	PROVISIONAL
0	68	3,107	306	ELECTION DAY
0	338	3,107	2,243	EARLY VOTE
				0111 CARRIAGE LANE
Overvotes	Undervotes	Registered Voters	Times Cast	Precinct

	1	1			
0		0		0	PROVISIONAL
67	41.79%	28	58.21%	39	ELECTION DAY
456	29.61%	135	70.39%	321	EARLY VOTE
					0141 CLOVIS
781	22.28%	174	77.72%	607	Total
***	* * *	* * *	* * * *	* * *	PROVISIONAL
107	34.58%	37	65.42%	70	ELECTION DAY
673	20.21%	136	79.79%	537	EARLY VOTE
					0140 CLOVER
3,572	26.40%	943	73.60%	2,629	Total
* * *	* * * *	* * *	* * * *	* * *	PROVISIONAL
331	30.82%	102	69.18%	229	ELECTION DAY
3,237	25.95%	840	74.05%	2,397	EARLY VOTE
					0134 CITRUS GROVES
2,499	29.09%	727	70.91%	1,772	Total
* * *	* * *	* * *	* * * *	* * *	PROVISIONAL
257	38.13%	98	61.87%	159	ELECTION DAY
2,240	28.08%	629	71.92%	1,611	EARLY VOTE
					0133 CITRUS GARDENS
1,369	25.42%	348	74.58%	1,021	Total
* * *	* * * *	* * *	* * * *	* * *	PROVISIONAL
199	32.66%	65	67.34%	134	ELECTION DAY
1,162	24.18%	281	75.82%	881	EARLY VOTE
					0118 CENTENNIAL
2,146	24.42%	524	75.58%	1,622	Total
***	* * *	* * *	* * * *	* * *	PROVISIONAL
238	36.97%	88	63.03%	150	ELECTION DAY
1,905	22.89%	436	77.11%	1,469	EARLY VOTE
					0111 CARRIAGE LANE
Total Votes		NO (NON)		YES (NON)	Precinct

	220	0,011	1,001	Total
	л 20	2 574	2 991	1
0	0	3,574	0	PROVISIONAL
0	72	3,574	334	ELECTION DAY
	448	3,574	2,657	EARLY VOTE
				0205 DENALI
0	40	337	266	Total
0	0	337	0	PROVISIONAL
0	6	337	55	ELECTION DAY
0	34	337	211	EARLY VOTE
				0195 DALLAS
0	186	1,814	1,568	Total
* * *	* * *	1,814	4	PROVISIONAL
0	43	1,814	168	ELECTION DAY
0	141	1,814	1,396	EARLY VOTE
				0186 CROCUS
0	568	4,788	3,987	Total
* * *	* * * *	4,788	ω	PROVISIONAL
0	86	4,788	530	ELECTION DAY
0	481	4,788	3,454	EARLY VOTE
				0185 CRISMON
0	304	3,188	2,619	Total
0	0	3,188	0	PROVISIONAL
0	57	3,188	327	ELECTION DAY
0	247	3,188	2,292	EARLY VOTE
				0177 COVINA
0	98	1,096	932	Total
0	0	1,096	0	PROVISIONAL
0	11	1,096	68	ELECTION DAY
0	87	1,096	864	EARLY VOTE
				0145 COLBY
Overvotes	Undervotes	Registered Voters	Times Cast	Precinct

	70770	1	70 2007	7	
		0		0	PROVISIONAL
262	35.50%	93	64.50%	169	ELECTION DAY
2,208	29.03%	641	70.97%	1,567	EARLY VOTE
					0205 DENALI
226	33.63%	76	66.37%	150	Total
		0		0	PROVISIONAL
49	36.73%	18	63.27%	31	ELECTION DAY
177	32.77%	58	67.23%	119	EARLY VOTE
					0195 DALLAS
1,382	31.33%	433	68.67%	949	Total
* * *	* * *	* * *	* * *	* * *	PROVISIONAL
125	54.40%	68	45.60%	57	ELECTION DAY
1,255	29.08%	365	70.92%	890	EARLY VOTE
					0186 CROCUS
3,419	22.29%	762	77.71%	2,657	Total
* * *	* * *	* * *	* * *	* * *	PROVISIONAL
444	28.60%	127	71.40%	317	ELECTION DAY
2,973	21.33%	634	78.67%	2,339	EARLY VOTE
					0185 CRISMON
2,315	34.43%	797	65.57%	1,518	Total
		0		0	PROVISIONAL
270	37.41%	101	62.59%	169	ELECTION DAY
2,045	34.03%	696	65.97%	1,349	EARLY VOTE
					0177 COVINA
834	24.70%	206	75.30%	628	Total
		0		0	PROVISIONAL
57	45.61%	26	54.39%	31	ELECTION DAY
777	23.17%	180	76.83%	597	EARLY VOTE
					0145 COLBY
Total Votes		NO (NON)		YES (NON)	Precinct

Page: 113 of 125

	- 0	1,	.,	i Otal
0	199	2.364	1.589	To+3
* * *	* * * *	2,364	10	PROVISIONAL
0	35	2,364	235	ELECTION DAY
0	161	2,364	1,344	EARLY VOTE
				0257 ELLSWORTH PARK
0	501	3,440	2,800	Total
* * *	* * *	3,440	2	PROVISIONAL
0	81	3,440	404	ELECTION DAY
0	418	3,440	2,394	EARLY VOTE
				0249 EASTRIDGE
0	434	3,554	3,126	Total
* * *	* * *	3,554	2	PROVISIONAL
0	59	3,554	294	ELECTION DAY
0	375	3,554	2,830	EARLY VOTE
				0248 EASTMARK
0	309	2,748	2,138	Total
* * *	* * *	2,748	6	PROVISIONAL
0	52	2,748	270	ELECTION DAY
0	256	2,748	1,862	EARLY VOTE
				0241 DUKE
2	567	4,756	4,092	Total
* * *	* * *	4,756	ω	PROVISIONAL
0	83	4,756	426	ELECTION DAY
2	483	4,756	3,663	EARLY VOTE
				0230 DOBSON RANCH
_	468	3,906	3,256	Total
* * *	* * * *	3,906	ω	PROVISIONAL
0	61	3,906	349	ELECTION DAY
_	407	3,906	2,904	EARLY VOTE
				0211 DESERT HAVEN
Overvotes	Undervotes	Registered Voters	Times Cast	Precinct

1,390	29.14%	405	70.86%	985	Total
* * *	* * *	* * * *	* * *	* * *	PROVISIONAL
200	32.00%	64	68.00%	136	ELECTION DAY
1,183	28.57%	338	71.43%	845	EARLY VOTE
					0257 ELLSWORTH PARK
2,299	28.71%	660	71.29%	1,639	Total
* * *	* * *	* * * *	* * *	* * *	PROVISIONAL
323	35.29%	114	64.71%	209	ELECTION DAY
1,976	27.63%	546	72.37%	1,430	EARLY VOTE
					0249 EASTRIDGE
2,692	23.51%	633	76.49%	2,059	Total
* * *	* * *	* * *	* * *	* * *	PROVISIONAL
235	25.96%	61	74.04%	174	ELECTION DAY
2,455	23.30%	572	76.70%	1,883	EARLY VOTE
					0248 EASTMARK
1,829	21.60%	395	78.40%	1,434	Total
***	* * *	* * * * *	* * *	* * *	PROVISIONAL
218	27.98%	61	72.02%	157	ELECTION DAY
1,606	20.61%	331	79.39%	1,275	EARLY VOTE
					0241 DUKE
3,523	24.58%	866	75.42%	2,657	Total
* * *	* * *	* * *	* * *	* * *	PROVISIONAL
343	34.69%	119	65.31%	224	ELECTION DAY
3,178	23.51%	747	76.49%	2,431	EARLY VOTE
					0230 DOBSON RANCH
2,787	25.80%	719	74.20%	2,068	Total
* * *	* * *	* * * *	* * *	* * *	PROVISIONAL
288	31.25%	90	68.75%	198	ELECTION DAY
2,496	25.16%	628	74.84%	1,868	EARLY VOTE
					0211 DESERT HAVEN
Total Votes		NO (NON)		YES (NON)	Precinct

	+	1, 00	1,0	ıotai
o	405	4 190	2 941	TC+2
* * *	* * * *	4,190	ω	PROVISIONAL
0	117	4,190	547	ELECTION DAY
0	288	4,190	2,391	EARLY VOTE
				0270 ESQUIRE
0	249	2,170	1,710	Total
* * *	* * * *	2,170	ω	PROVISIONAL
0	57	2,170	268	ELECTION DAY
0	192	2,170	1,439	EARLY VOTE
				0268 ESCONDIDO
	203	1,735	1,592	Total
* * *	* * *	1,735	_1	PROVISIONAL
0	39	1,735	205	ELECTION DAY
	163	1,735	1,386	EARLY VOTE
				0265 ESCALADE
ω	310	3,239	2,792	Total
* * *	* * *	3,239	2	PROVISIONAL
	67	3,239	308	ELECTION DAY
2	243	3,239	2,482	EARLY VOTE
				0264 ENTZ
0	396	3,408	2,897	Total
* * *	* * * *	3,408	ω	PROVISIONAL
0	67	3,408	290	ELECTION DAY
0	328	3,408	2,604	EARLY VOTE
				0263 ENID PARK
	443	3,906	3,508	Total
0	0	3,906	0	PROVISIONAL
0	43	3,906	184	ELECTION DAY
	400	3,906	3,324	EARLY VOTE
				0262 ENCLAVE
Overvotes	Undervotes	Registered Voters	Times Cast	Precinct

* * *	* * *	* * *	* * * *	* * *	PROVISIONAL
430	26.28%	113	73.72%	317	ELECTION DAY
2,103	20.26%	426	79.74%	1,677	EARLY VOTE
					0270 ESQUIRE
1,461	21.29%	311	78.71%	1,150	Total
***	* * *	* * *	* * *	* * *	PROVISIONAL
211	27.01%	57	72.99%	154	ELECTION DAY
1,247	20.37%	254	79.63%	993	EARLY VOTE
					0268 ESCONDIDO
1,388	24.35%	338	75.65%	1,050	Total
* * *	* * *	* * *	* * * *	* * *	PROVISIONAL
166	30.72%	51	69.28%	115	ELECTION DAY
1,222	23.49%	287	76.51%	935	EARLY VOTE
					0265 ESCALADE
2,479	44.33%	1,099	55.67%	1,380	Total
* * *	* * *	* * *	* * *	* * *	PROVISIONAL
240	48.33%	116	51.67%	124	ELECTION DAY
2,237	43.85%	981	56.15%	1,256	EARLY VOTE
					0264 ENTZ
2,501	30.31%	758	69.69%	1,743	Total
* * *	* * * *	* * *	* * *	* * *	PROVISIONAL
223	35.87%	80	64.13%	143	ELECTION DAY
2,276	29.79%	678	70.21%	1,598	EARLY VOTE
					0263 ENID PARK
3,064	24.02%	736	75.98%	2,328	Total
0		0		0	PROVISIONAL
141	32.62%	46	67.38%	95	ELECTION DAY
2,923	23.61%	690	76.39%	2,233	EARLY VOTE
					0262 ENCLAVE
Total Votes		NO (NON)		YES (NON)	Precinct

		0,000	7,000	lotal
0	270	3 097	2 655	1
0	0	3,097	0	PROVISIONAL
0	46	3,097	275	ELECTION DAY
0	224	3,097	2,380	EARLY VOTE
				0307 GENE AUTRY
	303	2,978	2,580	Total
* * *	* * *	2,978	ω	PROVISIONAL
0	50	2,978	241	ELECTION DAY
	253	2,978	2,336	EARLY VOTE
				0303 GARY
0	261	2,847	2,405	Total
0	0	2,847	0	PROVISIONAL
0	43	2,847	284	ELECTION DAY
0	218	2,847	2,121	EARLY VOTE
				0295 FREMONT
0	445	4,293	3,706	Total
* * *	* * * *	4,293	ω	PROVISIONAL
0	60	4,293	403	ELECTION DAY
0	385	4,293	3,300	EARLY VOTE
				0280 FENIMORE
	231	2,394	1,967	Total
* * *	* * *	2,394		PROVISIONAL
0	40	2,394	218	ELECTION DAY
	191	2,394	1,748	EARLY VOTE
				0279 FALCON HILL
0	204	2,173	1,591	Total
* * *	* * *	2,173	4	PROVISIONAL
0	52	2,173	238	ELECTION DAY
0	151	2,173	1,349	EARLY VOTE
				0277 FAIRWAY
Overvotes	Undervotes	Registered Voters	Times Cast	Precinct

	1)			
0		0		0	PROVISIONAL
229	41.48%	95	58.52%	134	ELECTION DAY
2,156	41.60%	897	58.40%	1,259	EARLY VOTE
					0307 GENE AUTRY
2,276	29.92%	681	70.08%	1,595	Total
* * *	* * *	* * *	* * * *	* * *	PROVISIONAL
191	48.17%	92	51.83%	99	ELECTION DAY
2,082	28.24%	588	71.76%	1,494	EARLY VOTE
					0303 GARY
2,144	37.50%	804	62.50%	1,340	Total
0		0		0	PROVISIONAL
241	46.89%	113	53.11%	128	ELECTION DAY
1,903	36.31%	691	63.69%	1,212	EARLY VOTE
					0295 FREMONT
3,261	39.80%	1,298	60.20%	1,963	Total
* * *	* * *	* * *	* * * *	* * *	PROVISIONAL
343	48.98%	168	51.02%	175	ELECTION DAY
2,915	38.77%	1,130	61.23%	1,785	EARLY VOTE
					0280 FENIMORE
1,735	38.62%	670	61.38%	1,065	Total
* * *	* * *	* * *	* * * *	* * *	PROVISIONAL
178	37.08%	66	62.92%	112	ELECTION DAY
1,556	38.75%	603	61.25%	953	EARLY VOTE
					0279 FALCON HILL
1,387	21.20%	294	78.80%	1,093	Total
* * *	* * * *	* * *	* * * *	* * *	PROVISIONAL
186	29.03%	54	70.97%	132	ELECTION DAY
1,198	20.03%	240	79.97%	958	EARLY VOTE
					0277 FAIRWAY
Total Votes		NO (NON)		YES (NON)	Precinct

Page: 116 of 125

0	519	4,446	3,659	Total
* * *	* * * *	4,446	9	PROVISIONAL
0	103	4,446	527	ELECTION DAY
0	414	4,446	3,123	EARLY VOTE
				0351 HARMONY PARK
0	313	3,514	2,186	Total
* * *	* * * * * *	3,514	2	PROVISIONAL
0	71	3,514	420	ELECTION DAY
0	242	3,514	1,764	EARLY VOTE
				0344 GUERRERO
2	643	4,804	4,049	Total
* * *	* * * *	4,804		PROVISIONAL
0	81	4,804	413	ELECTION DAY
2	562	4,804	3,635	EARLY VOTE
				0342 GROVES
0	596	5,631	4,629	Total
* * *	* * * * * * * * * * * * * * * * * * * *	5,631	7	PROVISIONAL
0	114	5,631	587	ELECTION DAY
0	481	5,631	4,035	EARLY VOTE
				0336 GREENFIELD PARK
0	609	5,269	3,944	Total
* * *	* * * * * *	5,269	7	PROVISIONAL
0	133	5,269	611	ELECTION DAY
0	472	5,269	3,326	EARLY VOTE
				0325 GOLDEN HILLS
	466	3,568	3,061	Total
* * *	* * * *	3,568	4	PROVISIONAL
0	77	3,568	260	ELECTION DAY
	388	3,568	2,797	EARLY VOTE
				0321 GLENVIEW
Overvotes	Undervotes	Registered Voters	Times Cast	Precinct

27.06% 30.19% ****		* * *	* * * *	PROVISIONAL
27.069				
27.069	128	69.81%	296	ELECTION DAY
	733	72.94%	1,976	EARLY VOTE
				0351 HARMONY PARK
23.22%	435	76.78%	1,438	Total
* * *	* * * *	* * *	* * *	PROVISIONAL
29.51%	103	70.49%	246	ELECTION DAY
21.75%	331	78.25%	1,191	EARLY VOTE
				0344 GUERRERO
31.46%	1,071	68.54%	2,333	Total
* * *	* * * *	* * *	* * * *	PROVISIONAL
34.04%	113	65.96%	219	ELECTION DAY
31.16%	957	68.84%	2,114	EARLY VOTE
				0342 GROVES
33.28%	1,342	66.72%	2,691	Total
* * *	* * * *	* * *	* * *	PROVISIONAL
31.50%	149	68.50%	324	ELECTION DAY
33.48%	1,190	66.52%	2,364	EARLY VOTE
				0336 GREENFIELD PARK
30.07%	1,003	69.93%	2,332	Total
* * * *	* * * *	* * * *	* * * *	PROVISIONAL
36.40%	174	63.60%	304	ELECTION DAY
29.01%	828	70.99%	2,026	EARLY VOTE
				0325 GOLDEN HILLS
31.11%	807	68.89%	1,787	Total
* * * *	* * *	* * * *	* * *	PROVISIONAL
37.16%	68	62.84%	115	ELECTION DAY
30.65%	738	69.35%	1,670	EARLY VOTE
				0321 GLENVIEW
	NO (NON)		YES (NON)	Precinct
		738 68 ***** 807 828 174 ***** 1,190 149 ***** 1,342 957 113	SO S	S S S S S S S S S S S S S S S S S S S

P
.00
Q
æ
\vdash
\vdash
7
으
\vdash
2
(л

>	770	2020		
* * *	* * * *	4,210	10	PROVISIONAL
0	131	4,210	616	ELECTION DAY
0	339	4,210	2,356	EARLY VOTE
				0394 INDIAN SPRINGS
0	354	2,945	2,159	Total
* * *	* * *	2,945	5	PROVISIONAL
0	77	2,945	395	ELECTION DAY
0	276	2,945	1,759	EARLY VOTE
				0375 HOHOKAM PARK
	401	3,493	3,143	Total
* * *	* * *	3,493		PROVISIONAL
0	29	3,493	192	ELECTION DAY
	371	3,493	2,950	EARLY VOTE
				0364 HERMOSA VISTA
0	373	3,903	2,619	Total
* * *	* * *	3,903	ω	PROVISIONAL
0	79	3,903	477	ELECTION DAY
0	294	3,903	2,139	EARLY VOTE
				0362 HERITAGE
0	0	0	0	Total
0	0	0	0	PROVISIONAL
0	0	0	0	ELECTION DAY
0	0	0	0	EARLY VOTE
				0359 HAWES
0	160	1,185	858	Total
* * *	* * *	1,185	ω	PROVISIONAL
0	39	1,185	168	ELECTION DAY
0	118	1,185	687	EARLY VOTE
				0353 HARRIS
Overvotes	Undervotes	Registered Voters	Times Cast	Precinct

OTE		19.80%	497	80.20%	2,013	Total
YES NO SON SON SON SON SON SON SON SON SON	2	* * *	***	* * * *	***	PROVISIONAL
YES ZÖ		27.22%	132	72.78%	353	ELECTION DAY
YES ON SERVICE STATE OF STATE		18.05%	364	81.95%	1,653	EARLY VOTE
YES ZO						0394 INDIAN SPRINGS
YES ON SECTION STATE OF STATE		24.76%	447	75.24%	1,358	Total
YES NO S NO		* * *	* * *	* * *	* * *	PROVISIONAL
YES ZÖ		24.84%	79	75.16%	239	ELECTION DAY
YES ON SERVICE STATE OF STATE		24.81%	368	75.19%	1,115	EARLY VOTE
YES ZÖ						0375 HOHOKAM PARK
YES ON YE		26.09%	715	73.91%	2,026	Total
YES NO S NO	*	* * *	* * * *	* * * *	* * * *	PROVISIONAL
YES O		37.42%	61	62.58%	102	ELECTION DAY
YES ON SON SON SON SON SON SON SON SON SON		25.37%	654	74.63%	1,924	EARLY VOTE
YES (N) YES (N) 425 74.69% 144 91 70.54% 38 ***** **** 516 73.93% 182 0 0 0 0 0 0 1,413 76.59% 432 1,707 76.00% 539						0364 HERMOSA VISTA
YES ON SON SON SON SON SON SON SON SON SON		24.00%	539	76.00%	1,707	Total
YES (N) NO NO NO NO NO NO NO NO NO		* * *	* * *	* * *	* * *	PROVISIONAL
YES (X) YES (X) 425 74.69% 144 91 70.54% 38 ***** **** 516 73.93% 182 0 0 0 0 0 1,413 76.59% 432		26.38%	105	73.62%	293	ELECTION DAY
YES (NO N) YES (N		23.41%	432	76.59%	1,413	EARLY VOTE
YES (N						0362 HERITAGE
YES (N YES) N YES (N			0		0	Total
YES (NON) 425 74.69% 144 91 70.54% 38 ***** ***** 516 73.93% 182 0 0 0			0		0	PROVISIONAL
YES (N) 425 74.69% 144 91 70.54% 38 **** **** 516 73.93% 182			0		0	ELECTION DAY
YES (N YES ON YE			0		0	EARLY VOTE
YES (N N N N N N N N N N N N N N N N N N N						0359 HAWES
YES (NON) 425 74.69% 144 91 70.54% 38 ***** ****		26.07%	182	73.93%	516	Total
YES (NON) 425 74.69% 91 70.54% 38		* * *	* * *	* * * *	* * *	PROVISIONAL
YES (NON) 425 74.69% 144		29.46%	38	70.54%	91	ELECTION DAY
(NON)		25.31%	144	74.69%	425	EARLY VOTE
(NON)						0353 HARRIS
		,				Precinct

	100	2,000	2,407	Total
0	337	2 802	2 404	
* * *	* * *	2,803	2	PROVISIONAL
0	41	2,803	220	ELECTION DAY
0	291	2,803	2,185	EARLY VOTE
				0464 LONGBOW
2	504	3,384	2,825	Total
* * *	* * * *	3,384		PROVISIONAL
	75	3,384	299	ELECTION DAY
	429	3,384	2,525	EARLY VOTE
				0456 LOBO
	284	2,396	2,036	Total
* * *	* * * *	2,396	ω	PROVISIONAL
0	51	2,396	250	ELECTION DAY
	233	2,396	1,783	EARLY VOTE
				0445 LEHI
0	269	2,337	1,963	Total
* * *	* * * *	2,337		PROVISIONAL
0	43	2,337	233	ELECTION DAY
0	225	2,337	1,729	EARLY VOTE
				0444 LEGACY
2	393	3,677	3,312	Total
* * *	* * * *	3,677	2	PROVISIONAL
0	18	3,677	151	ELECTION DAY
2	375	3,677	3,159	EARLY VOTE
				0438 LAS SENDAS
	424	4,622	3,054	Total
0		4,622	1	PROVISIONAL
0	109	4,622	581	ELECTION DAY
	314	4,622	2,462	EARLY VOTE
				0422 KLEINMAN
Overvotes	Undervotes	Registered Voters	Times Cast	Precinct

Precinct	'ES NON)		NO NON)		otal Votes
0422 KLEINMAN					
EARLY VOTE	1,678	78.16%	469	21.84%	2,147
ELECTION DAY	340	72.03%	132	27.97%	472
PROVISIONAL	7	70.00%	ω	30.00%	10
Total	2,025	77.03%	604	22.97%	2,629
0438 LAS SENDAS					
EARLY VOTE	1,778	63.91%	1,004	36.09%	2,782
ELECTION DAY	67	50.38%	66	49.62%	133
PROVISIONAL	* * *	* * *	* * *	***	***
Total	1,847	63.32%	1,070	36.68%	2,917
0444 LEGACY					
EARLY VOTE	1,020	67.82%	484	32.18%	1,504
ELECTION DAY	119	62.63%	71	37.37%	190
PROVISIONAL	* * *	* * *	* * *	***	***
Total	1,139	67.24%	555	32.76%	1,694
0445 LEHI					
EARLY VOTE	910	58.75%	639	41.25%	1,549
ELECTION DAY	109	54.77%	90	45.23%	199
PROVISIONAL	* * *	* * *	* * *	* * *	* * *
Total	1,020	58.25%	731	41.75%	1,751
0456 LOBO					
EARLY VOTE	1,453	69.36%	642	30.64%	2,095
ELECTION DAY	157	70.40%	66	29.60%	223
PROVISIONAL	* * *	* * *	* * *	* * *	**
Total	1,611	69.47%	708	30.53%	2,319
0464 LONGBOW					
EARLY VOTE	1,251	66.05%	643	33.95%	1,894
ELECTION DAY	92	51.40%	87	48.60%	179
PROVISIONAL	* * *	* * *	* * *	* * *	* * *
T-1-	1,345	64.82%	730	35.18%	2,075

Page: 119 of 125

		U, 100	1,000	lotal
0	514	3 435	2 800	1
* * *	* * * *	3,435	2	PROVISIONAL
0	102	3,435	433	ELECTION DAY
0	410	3,435	2,374	EARLY VOTE
				0512 MESA VISTA
0	221	2,776	1,792	Total
* * *	* * *	2,776		PROVISIONAL
0	54	2,776	338	ELECTION DAY
0	167	2,776	1,453	EARLY VOTE
				0511 MESA LINDA
0	129	1,426	1,145	Total
0	0	1,426	0	PROVISIONAL
0	21	1,426	139	ELECTION DAY
0	108	1,426	1,006	EARLY VOTE
				0510 MESA GRAND
	137	1,460	1,006	Total
* * *	* * *	1,460	ω	PROVISIONAL
	36	1,460	177	ELECTION DAY
0	100	1,460	826	EARLY VOTE
				0500 MCAFEE PLACE
0	331	2,989	2,467	Total
* * *	* * *	2,989	2	PROVISIONAL
0	42	2,989	286	ELECTION DAY
0	267	2,989	2,179	EARLY VOTE
				0468 LOS ALAMOS
0	171	1,373	1,002	Total
* * *	* * *	1,373	ъ	PROVISIONAL
0	50	1,373	203	ELECTION DAY
0	121	1,373	794	EARLY VOTE
				0466 LONGMORE
Overvotes	Undervotes	Registered Voters	Times Cast	Precinct

24.62%	2,	565	75.38%	1,730	PROVISIONAL
32.02%	ω	106	67.98%	225	ELECTION DAY
23.37%	2	459	76.63%	1,505	EARLY VOTE
					0512 MESA VISTA
28.58%	2	449	71.42%	1,122	Total
* * *		* * *	* * *	* * *	PROVISIONAL
31.69%	ω	90	68.31%	194	ELECTION DAY
27.84%	27	358	72.16%	928	EARLY VOTE
					0511 MESA LINDA
32.38%	32	329	67.62%	687	Total
		0		0	PROVISIONAL
30.51%	30	36	69.49%	82	ELECTION DAY
32.63%	ω,	293	67.37%	605	EARLY VOTE
					0510 MESA GRAND
23.16%	23	201	76.84%	667	Total
* * *		* * *	* * *	* * *	PROVISIONAL
24.29%	22	34	75.71%	106	ELECTION DAY
22.73%	22	165	77.27%	561	EARLY VOTE
					0500 MCAFEE PLACE
31.51%	ω	673	68.49%	1,463	Total
* * *		* * *	* * *	* * *	PROVISIONAL
36.49%	36	81	63.51%	141	ELECTION DAY
30.96%	30	592	69.04%	1,320	EARLY VOTE
					0468 LOS ALAMOS
19.49%	19	162	80.51%	669	Total
* * *		* * *	* * *	* * *	PROVISIONAL
29.41%	29	45	70.59%	108	ELECTION DAY
17.09%	17	115	82.91%	558	EARLY VOTE
					0466 LONGMORE
		NO (NON)		YES (NON)	Precinct

Page:
120
of
125

0	397	2,915	2,526	Total
* * *	* * * *	2,915	ω.	PROVISIONAL
0	73	2,915	370	ELECTION DAY
0	322	2,915	2,153	EARLY VOTE
				0597 OVAL
0	431	3,428	2,608	Total
* * *	* * * *	3,428	6	PROVISIONAL
0	91	3,428	430	ELECTION DAY
0	337	3,428	2,172	EARLY VOTE
				0585 OLD WEST
0	214	1,833	1,452	Total
* * *	* * * *	1,833		PROVISIONAL
0	43	1,833	245	ELECTION DAY
0	171	1,833	1,206	EARLY VOTE
				0583 OASIS
_	111	1,236	768	Total
* * *	* * * * * * * * * * * * * * * * * * * *	1,236		PROVISIONAL
0	25	1,236	176	ELECTION DAY
	86	1,236	591	EARLY VOTE
				0578 OAK PARK
0	0	0	0	Total
0	0	0	0	PROVISIONAL
0	0	0	0	ELECTION DAY
0	0	0	0	EARLY VOTE
				0568 NVP 21
0	0	0	0	Total
0	0	0	0	PROVISIONAL
0	0	0	0	ELECTION DAY
0	0	0	0	EARLY VOTE
				0561 NVP 15
Overvotes	Undervotes	Registered Voters	Times Cast	Precinct

* * *	* * *	* * *	* * *	* * *	PROVISIONAL
297	22.22%	66	77.78%	231	ELECTION DAY
1,831	20.32%	372	79.68%	1,459	EARLY VOTE
					0597 OVAL
2,177	24.76%	539	75.24%	1,638	Total
* * *	* * * *	* * *	* * * *	* * *	PROVISIONAL
339	28.32%	96	71.68%	243	ELECTION DAY
1,835	24.09%	442	75.91%	1,393	EARLY VOTE
					0585 OLD WEST
1,238	30.53%	378	69.47%	860	Total
* * *	* * * *	* * * *	* * * *	* * * *	PROVISIONAL
202	35.64%	72	64.36%	130	ELECTION DAY
1,035	29.57%	306	70.43%	729	EARLY VOTE
					0583 OASIS
656	24.09%	158	75.91%	498	Total
* * *	* * *	* * *	* * * *	* * *	PROVISIONAL
151	37.75%	57	62.25%	94	ELECTION DAY
504	20.04%	101	79.96%	403	EARLY VOTE
					0578 OAK PARK
0		0		0	Total
0		0		0	PROVISIONAL
0		0		0	ELECTION DAY
0		0		0	EARLY VOTE
					0568 NVP 21
0		0		0	Total
0		0		0	PROVISIONAL
0		0		0	ELECTION DAY
0		0		0	EARLY VOTE
					0561 NVP 15
Total Votes		NO (NON)		YES (NON)	Precinct

	- 0	.,	0	ıolai
0	109	1.448	906	Total
* * *	* * * *	1,448	2	PROVISIONAL
0	27	1,448	150	ELECTION DAY
0	81	1,448	754	EARLY VOTE
				0632 PENNY LANE
0	392	2,385	2,119	Total
* * *	* * * *	2,385	2	PROVISIONAL
0	50	2,385	267	ELECTION DAY
0	342	2,385	1,850	EARLY VOTE
				0621 PARKWOOD
0	378	3,259	2,615	Total
* * *	* * * *	3,259	ω	PROVISIONAL
0	75	3,259	429	ELECTION DAY
0	303	3,259	2,183	EARLY VOTE
				0605 PALM SHADOWS
	215	1,708	1,249	Total
* * *	* * * *	1,708	ω	PROVISIONAL
0	37	1,708	218	ELECTION DAY
	176	1,708	1,028	EARLY VOTE
				0603 PALM HARBOR
	41	483	317	Total
0	0	483	0	PROVISIONAL
0	=======================================	483	61	ELECTION DAY
	30	483	256	EARLY VOTE
				0602 PALM GARDENS
0	276	2,685	2,287	Total
* * *	* * * *	2,685		PROVISIONAL
0	41	2,685	227	ELECTION DAY
0	235	2,685	2,059	EARLY VOTE
				0598 PAINTED MOUNTAIN
Overvotes	Undervotes	Registered Voters	Times Cast	Precinct

797	25.22%	201	74.78%	596	Total
***	* * * *	***	* * * *	***	PROVISIONAL
123	26.83%	33	73.17%	90	ELECTION DAY
673	24.81%	167	75.19%	506	EARLY VOTE
					0632 PENNY LANE
1,727	25.83%	446	74.17%	1,281	Total
* * *	* * * *	* * * *	* * * *	* * * *	PROVISIONAL
217	26.27%	57	73.73%	160	ELECTION DAY
1,508	25.73%	388	74.27%	1,120	EARLY VOTE
					0621 PARKWOOD
2,237	30.58%	684	69.42%	1,553	Total
* * *	* * * *	* * *	* * *	* * *	PROVISIONAL
354	31.64%	112	68.36%	242	ELECTION DAY
1,880	30.37%	571	69.63%	1,309	EARLY VOTE
					0605 PALM SHADOWS
1,033	28.94%	299	71.06%	734	Total
* * *	* * * *	* * *	* * *	* * *	PROVISIONAL
181	33.15%	60	66.85%	121	ELECTION DAY
851	28.08%	239	71.92%	612	EARLY VOTE
					0603 PALM HARBOR
275	26.91%	74	73.09%	201	Total
0		0		0	PROVISIONAL
50	32.00%	16	68.00%	34	ELECTION DAY
225	25.78%	58	74.22%	167	EARLY VOTE
					0602 PALM GARDENS
2,011	30.38%	611	69.62%	1,400	Total
* * *	* * * *	* * * *	* * * *	* * * *	PROVISIONAL
186	43.55%	81	56.45%	105	ELECTION DAY
1,824	29.06%	530	70.94%	1,294	EARLY VOTE
					0598 PAINTED MOUNTAIN
Total Votes		NO (NON)		YES (NON)	Precinct

Page: 122 of 125

	0	0,	1,000	lotal
0	340	3 177	2 953	T >+ >
* * *	* * *	3,177	2	PROVISIONAL
0	34	3,177	194	ELECTION DAY
0	305	3,177	2,757	EARLY VOTE
				0683 REGAL
0	122	1,671	1,112	Total
* * *	* * * * *	1,671	6	PROVISIONAL
0	28	1,671	218	ELECTION DAY
0	93	1,671	888	EARLY VOTE
				0680 REED PARK
	463	4,132	3,722	Total
* * *	* * * * *	4,132	_	PROVISIONAL
0	57	4,132	301	ELECTION DAY
	405	4,132	3,420	EARLY VOTE
				0676 RED MOUNTAIN
0	424	2,890	2,448	Total
* * *	* * * * *	2,890	_	PROVISIONAL
0	59	2,890	235	ELECTION DAY
0	364	2,890	2,212	EARLY VOTE
				0658 PORTOBELLO
0	264	2,713	2,001	Total
* * *	* * * * *	2,713	_	PROVISIONAL
0	48	2,713	273	ELECTION DAY
0	216	2,713	1,727	EARLY VOTE
				0656 PORTER
	562	5,919	4,592	Total
0	ω	5,919	1	PROVISIONAL
0	91	5,919	535	ELECTION DAY
	468	5,919	4,046	EARLY VOTE
				0640 PILGRIM
Overvotes	Undervotes	Registered Voters	Times Cast	Precinct

919 25.69% 141 31.76% 2 25.00% 1,062 26.36% 77 34.22% ***** 501 28.84% 501 28.84% 501 28.84% 501 28.85% 62 32.63% ***** **** 952 29.22% ***** 952 29.22% 62 32.63% ***** 290 29.29% 44 27.50% ***** ***** ***** ***** ***** ****		PROVISIONAL
919 25.69% 141 31.76% 2 25.00% 1,062 26.36% 423 27.99% 77 34.22% ***** **** 501 28.84% 501 28.84% 53 30.11% ***** **** 441 21.79% **** 952 37.70% ***** 952 29.22% 62 32.63% ***** 227 28.55% 62 32.63% ***** 229 29.29% 625 25.49% 44 27.50%	t	
919 25.69% 141 31.76% 2 25.00% 1,062 26.36% 423 27.99% 77 34.22% ***** 501 28.84% 53 30.11% ***** 441 21.79% 441 21.79% ***** 952 29.22% 952 29.22% 28.55% 62 32.63% ***** 290 29.29%	116 72.50%	ELECTION DAY
919 25.69% 141 31.76% 2 25.00% 1,062 26.36% 423 27.99% 77 34.22% ***** **** 501 28.84% 501 28.84% 501 28.84% 441 21.79% ***** **** 92 37.70% ***** 952 29.22% 62 32.63% ***** **** 290 29.29%	1,827 74.51%	EARLY VOTE
919 25.69% 141 31.76% 2 25.00% 1,062 26.36% 423 27.99% 77 34.22% ***** 501 28.84% 53 30.11% ***** ***** 441 21.79% 441 21.79% 952 29.22% 952 29.22% 62 32.63% ***** 227 28.55% 62 32.63% ***** 290 29.29%		0683 REGAL
SONO 919 25.69% 141 31.76% 2 25.00% 1,062 26.36% 423 27.99% 77 34.22% ***** 501 28.84% 538 21.00% 53 30.11% ***** 441 21.79% ***** 441 21.79% ***** 92 37.70% ***** 92 37.70% ***** 952 29.22% 62 32.63% ***** *****	700 70.71%	Total
919 25.69% 141 31.76% 2 25.00% 1,062 26.36% 423 27.99% 77 34.22% ***** 501 28.84% 501 28.84% 501 28.94% 501 28.94% 501 28.94% 501 28.94% 501 28.94% 501 28.94% 501 28.95% 501 28.95% 501 28.95% 502 37.70% 503 30.11% 503 30	* * * *	PROVISIONAL
919 25.69% 141 31.76% 2 25.00% 1,062 26.36% 423 27.99% 77 34.22% ***** **** 501 28.84% 53 30.11% ***** **** 441 21.79% 860 28.53% 92 37.70% ***** **** 952 29.22% 227 28.55%	128 67.37%	ELECTION DAY
919 25.69% 141 31.76% 2 25.00% 1,062 26.36% 423 27.99% 77 34.22% **** **** 501 28.84% 501 28.84% 501 28.84% 441 21.79% **** **** 441 21.79% 860 28.53% 92 37.70% ***** **** 952 29.22%	568 71.45%	EARLY VOTE
919 25.69% 141 31.76% 2 25.00% 1,062 26.36% 423 27.99% 77 34.22% ***** **** 501 28.84% 53 30.11% ***** **** 441 21.79% 860 28.53% 92 37.70% *****		0680 REED PARK
SON SON 919 25.69% 141 31.76% 2 25.00% 1,062 26.36% 423 27.99% 77 34.22% ***** **** 501 28.84% 501 28.84% 53 30.11% ***** **** 441 21.79% 860 28.53% 92 37.70% *****	2,306 70.78%	Total
919 25.69% 141 31.76% 2 25.00% 1,062 26.36% 423 27.99% 77 34.22% **** **** 501 28.84% 501 28.84% 53 30.11% **** **** 441 21.79% 860 28.53% 92 37.70%	* * * * * * * * * * * * * * * * * * * *	PROVISIONAL
2 (S) 919 25.69% 3 141 31.76% 25.00% 1 1,062 26.36% 4 423 27.99% 1 77 34.22% **** 501 28.84% 1 53 30.11% **** 441 21.79% 2 860 28.53% 3	152 62.30%	ELECTION DAY
919 25.69% 3 141 31.76% 2 2.5.00% 1,062 26.36% 4 1,062 26.36% 4 501 28.84% 1 501 28.84% 1 53 30.11% 1 ***** ***** 441 21.79% 2	2,154 71.47%	EARLY VOTE
2 (S) 919 25.69% 3 141 31.76% 2 1,062 26.36% 4 1,062 26.36% 4 1,77 34.22% ***** 501 28.84% 1 388 21.00% 1 53 30.11% **** 441 21.79% 2		0676 RED MOUNTAIN
S (N) 919 25.69% 141 31.76% 2 25.00% 1,062 26.36% 423 27.99% 77 34.22% **** 501 28.84% 388 21.00% 53 30.11% ****	1,583 78.21%	Total
919 1141 1,062 1,062 1,062 1,062 1,062 1,062 1,062 1,062	* * * * * * * * * * * * * * * * * * * *	PROVISIONAL
919 25.69% 141 31.76% 2 25.00% 1,062 26.36% 423 27.99% 77 34.22% ***** **** 501 28.84% 388 21.00%	123 69.89%	ELECTION DAY
919 25.69% 141 31.76% 2 25.00% 1,062 26.36% 423 27.99% 77 34.22% **** **** 501 28.84%	1,460 79.00%	EARLY VOTE
919 25.69% 141 31.76% 2 25.00% 1,062 26.36% 423 27.99% 77 34.22% **** ****		0658 PORTOBELLO
S (S) S (S) S (S) 919 25.69% 141 31.76% 2 25.00% 1,062 26.36% 423 27.99% 77 34.22% ***** *****	1,236 71.16%	Total
919 25.69% 141 31.76% 2 25.00% 1,062 26.36% 423 27.99% 77 34.22%	* * * * * * * * * * * * * * * * * * * *	PROVISIONAL
919 25.69% 141 31.76% 2 25.00% 1,062 26.36% 423 27.99%	148 65.78%	ELECTION DAY
919 25.69% 141 31.76% 2 25.00% 1,062 26.36%	1,088 72.01%	EARLY VOTE
919 25.69% 141 31.76% 2 25.00% 1,062 26.36%		0656 PORTER
O (N) 919 25.69% 141 31.76% 2 25.00%	2,967 73.64%	Total
919 25.69% 141 31.76%	6 75.00%	PROVISIONAL
919 25.69%	303 68.24%	ELECTION DAY
	2,658 74.31%	EARLY VOTE
		0640 PILGRIM
	YES (NON)	Precinct

Page:
123
of :
125

0	8	96	67	Total
0	0	96	0	PROVISIONAL
* * *	* * * *	96	7	ELECTION DAY
0	₅	96	60	EARLY VOTE
				0792 STRADA
0	50	461	389	Total
0	0	461	0	PROVISIONAL
0	12	461	47	ELECTION DAY
0	38	461	342	EARLY VOTE
				0752 SHEFFIELD
0	37	320	256	Total
* * *	* * * *	320		PROVISIONAL
0	4	320	39	ELECTION DAY
0	33	320	216	EARLY VOTE
				0725 SAN MONTEGO
	675	5,590	4,634	Total
* * * *	* * * *	5,590	8	PROVISIONAL
	101	5,590	547	ELECTION DAY
0	572	5,590	4,079	EARLY VOTE
				0723 SAN MICHELLE
2	458	3,093	2,677	Total
* * *	* * * *	3,093	ω	PROVISIONAL
0	100	3,093	470	ELECTION DAY
2	358	3,093	2,204	EARLY VOTE
				0697 ROADMASTER
	355	3,415	2,627	Total
* * *	* * *	3,415	2	PROVISIONAL
0	69	3,415	396	ELECTION DAY
	286	3,415	2,229	EARLY VOTE
				0695 RIVERVIEW
Overvotes	Undervotes	Registered Voters	Times Cast	Precinct
				ţ

				0792 STRADA					0752 SHEFFIELD					0725 SAN N					0723 SAN MICHELLE					0697 ROADMASTER					0695 RIVERVIEW	Precinct
Total	PROVISIONAL	ELECTION DAY	EARLY VOTE	A	Total	PROVISIONAL	ELECTION DAY	EARLY VOTE	IELD	Total	PROVISIONAL	ELECTION DAY	EARLY VOTE	SAN MONTEGO	Total	PROVISIONAL	ELECTION DAY	EARLY VOTE	11CHELLE	Total	PROVISIONAL	ELECTION DAY	EARLY VOTE	MASTER	Total	PROVISIONAL	ELECTION DAY	EARLY VOTE	VIEW	
44	0	* * *	41		294	0	27	267		169	* * *	25	143		2,870	* * *	324	2,540		1,796	* * * *	284	1,510		1,776	* * *	249	1,525		YES (NON)
74.58%		* * *	74.55%		86.73%		77.14%	87.83%		77.17%	* * *	71.43%	78.14%		72.51%	* * *	72.81%	72.43%		81.01%	* * * *	76.76%	81.89%		78.20%	* * *	76.15%	78.53%		
15	0	* * *	14		45	0	œ	37		50	* * *	10	40		1,088	* * *	121	967		421	* * *	86	334		495	* * *	78	417		NO (NON)
25.42%		* * *	25.45%		13.27%		22.86%	12.17%		22.83%	* * *	28.57%	21.86%		27.49%	* * *	27.19%	27.57%		18.99%	* * *	23.24%	18.11%		21.80%	* * *	23.85%	21.47%		
59	0	* * * *	55		339	0	35	304		219	* * *	35	183		3,958	* * *	445	3,507		2,217	* * *	370	1,844		2,271	* * *	327	1,942		Total Votes

9
Θ
\vdash
2
4
0
Ť
\vdash
N
()

0	0	1,756	0	PROVISIONAL
0	15	1,756	94	ELECTION DAY
0	147	1,756	1,514	EARLY VOTE
				0861 USERY PASS
* * *	* * * *	4	4	Total
0	0	4	0	PROVISIONAL
* * *	* * *	4	2	ELECTION DAY
* * *	* * *	4	2	EARLY VOTE
				0848 TRES
0	462	4,546	3,800	Total
* * *	* * *	4,546	2	PROVISIONAL
0	77	4,546	497	ELECTION DAY
0	385	4,546	3,301	EARLY VOTE
				0840 TONTO
0	219	2,142	1,731	Total
* * *	* * * *	2,142	2	PROVISIONAL
0	37	2,142	185	ELECTION DAY
0	182	2,142	1,544	EARLY VOTE
				0833 TIERRA ESTE
0	749	5,868	5,044	Total
* * *	* * * *	5,868	ω	PROVISIONAL
0	77	5,868	441	ELECTION DAY
0	671	5,868	4,600	EARLY VOTE
				0810 SUNLAND VILLAGE
	510	4,808	3,848	Total
* * *	* * *	4,808	2	PROVISIONAL
0	83	4,808	494	ELECTION DAY
_	426	4,808	3,352	EARLY VOTE
				0801 SUN TRAILS
Overvotes	Undervotes	Registered Voters	Times Cast	Precinct

	1	150	%ac 8a	987	To+al
0		0		0	PROVISIONAL
79	45.57%	36	54.43%	43	ELECTION DAY
1,367	30.94%	423	69.06%	944	EARLY VOTE
					0861 USERY PASS
* * *	* * *	* * * *	* * *	* * * *	Total
0		0		0	PROVISIONAL
* * *	* * * *	* * *	* * *	* * *	ELECTION DAY
* * *	* * * *	* * *	* * *	* * *	EARLY VOTE
					0848 TRES
3,338	36.64%	1,223	63.36%	2,115	Total
* * *	* * * *	* * *	* * *	* * *	PROVISIONAL
420	37.62%	158	62.38%	262	ELECTION DAY
2,916	36.52%	1,065	63.48%	1,851	EARLY VOTE
					0840 TONTO
1,512	34.92%	528	65.08%	984	Total
* * *	* * * *	* * *	* * *	* * *	PROVISIONAL
148	33.78%	50	66.22%	98	ELECTION DAY
1,362	34.95%	476	65.05%	886	EARLY VOTE
					0833 TIERRA ESTE
4,295	30.08%	1,292	69.92%	3,003	Total
* * *	* * * *	* * *	* * *	* * *	PROVISIONAL
364	37.36%	136	62.64%	228	ELECTION DAY
3,929	29.40%	1,155	70.60%	2,774	EARLY VOTE
					0810 SUNLAND VILLAGE
3,337	30.54%	1,019	69.46%	2,318	Total
***	* * * *	* * * *	* * *	* * *	PROVISIONAL
411	33.09%	136	66.91%	275	ELECTION DAY
2,925	30.15%	882	69.85%	2,043	EARLY VOTE
					0801 SUN TRAILS
Total Votes		NO (NON)		YES (NON)	Precinct

Page: 125 of 125

45	32,143	200,210		
0		286 270	231,896	Electionwide - Total
	458	3,885	3,129	Total
***	* * *	3,885	7	PROVISIONAL
0	98	3,885	428	ELECTION DAY
0	358	3,885	2,694	EARLY VOTE
				0927 WOODGLEN
0	523	3,399	2,846	Total
* * *	* * * *	3,399	4	PROVISIONAL
0	71	3,399	336	ELECTION DAY
0	452	3,399	2,506	EARLY VOTE
				0916 WILLIAMS FIELD
0	151	1,369	1,123	Total
* * *	* * *	1,369	2	PROVISIONAL
0	18	1,369	91	ELECTION DAY
0	132	1,369	1,030	EARLY VOTE
				0909 WIER
0	259	2,817	2,186	Total
* * *	* * * * *	2,817	ъ	PROVISIONAL
0	50	2,817	301	ELECTION DAY
0	209	2,817	1,880	EARLY VOTE
				0901 WESTWOOD
0	428	3,432	2,835	Total
* * *	* * * *	3,432		PROVISIONAL
0	78	3,432	357	ELECTION DAY
0	350	3,432	2,477	EARLY VOTE
				0886 WATER WORKS
0	310	3,259	2,661	Total
* * *	* * * *	3,259	ω	PROVISIONAL
0	58	3,259	338	ELECTION DAY
0	251	3,259	2,320	EARLY VOTE
				0863 VALENCIA GROVES
Overvotes	Undervotes	Registered Voters	Times Cast	Precinct

%	28.78%	57,472	71.22%	142,236	County - Total
%	28.78%	57,472	71.22%	142,236	Electionwide - Total
%	22.61%	604	77.39%	2,067	Total
*	* * * *	* * *	* * *	* * *	PROVISIONAL
8	28.18%	93	71.82%	237	ELECTION DAY
8	21.88%	511	78.13%	1,825	EARLY VOTE
					0927 WOODGLEN
%	31.30%	727	68.70%	1,596	Total
*	* * *	* * *	* * * *	* * * *	PROVISIONAL
8	32.83%	87	67.17%	178	ELECTION DAY
8	31.11%	639	68.89%	1,415	EARLY VOTE
					0916 WILLIAMS FIELD
8	22.74%	221	77.26%	751	Total
*	* * *	* * *	* * *	* * *	PROVISIONAL
%	27.40%	20	72.60%	53	ELECTION DAY
%	22.27%	200	77.73%	698	EARLY VOTE
					0909 WIER
%	26.73%	515	73.27%	1,412	Total
*	* * *	* * *	* * *	***	PROVISIONAL
%	27.89%	70	72.11%	181	ELECTION DAY
%	26.63%	445	73.37%	1,226	EARLY VOTE
					0901 WESTWOOD
%	25.63%	617	74.37%	1,790	Total
*	* * *	* * *	* * *	* * *	PROVISIONAL
%	29.39%	82	70.61%	197	ELECTION DAY
%	25.15%	535	74.85%	1,592	EARLY VOTE
					0886 WATER WORKS
%	34.50%	811	65.50%	1,540	Total
*	* * *	* * *	* * *	* * * *	PROVISIONAL
*	38.57%	108	61.43%	172	ELECTION DAY
8	33.98%	703	66.02%	1,366	EARLY VOTE
					0863 VALENCIA GROVES
		NO (NON)		YES (NON)	Precinct



By City - Mesa		ELECTIONS	
	PRECINCT #0026		
Count		Description	Reason Code
9		Bad Signature	BS
2		No Signature	NS
11	PRECINCT #0026 TOTAL		
	PRECINCT #0028		
Count		Description	Reason Code
9		Bad Signature	BS
3		No Signature	NS
2		Returned Late	L
14	PRECINCT #0028 TOTAL		
	PRECINCT #0038		
Count		Description	Reason Code
2		Bad Signature	BS
2	PRECINCT #0038 TOTAL		
	PRECINCT #0042		
Count		Description	Reason Code
19		Bad Signature	BS
5		No Signature	NS
3		Returned Late	L
27	PRECINCT #0042 TOTAL		
	PRECINCT #0047		
Count		Description	Reason Code
9		Bad Signature	BS
4		No Signature	NS
4		Returned Late	L

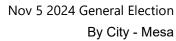
PRECINCT #0066

PRECINCT #0047 TOTAL

17

Reason Code	Description	Count
BS	Bad Signature	5
L	Returned Late	2

11/18/2024 3:53:46 PM Page 1 of 17





PRECINCT #0066 TOTAL

PRECINCT #0081

Reason Code	Description		Count
BS	Bad Signature		4
NS	No Signature		1
L	Returned Late		1
		PRECINCT #0081 TOTAL	6

PRECINCT #0093

Reason Code	Description		Count
BS	Bad Signature		3
NS	No Signature		1
		PRECINCT #0093 TOTAL	4

PRECINCT #0099

Reason Code	Description		Count
BS	Bad Signature		6
NS	No Signature		3
		PRECINCT #0099 TOTAL	9

PRECINCT #0102

Reason Code	Description		Count
BS	Bad Signature		17
NS	No Signature		3
L	Returned Late		3
•	Р	RECINCT #0102 TOTAL	23

PRECINCT #0111

Reason Code	Description		Count
BS	Bad Signature		4
NS	No Signature		2
L	Returned Late		3
		PRECINCT #0111 TOTAL	9

PRECINCT #0118

Reason Code	Description	Count
-------------	-------------	-------

11/18/2024 3:53:46 PM Page 2 of 17



Nov 5 2024 General Election

	ELECTIONS		By City - Mesa
BS	Bad Signature		5
NS	No Signature		4
L	Returned Late		1
-		PRECINCT #0118 TOTAL	10

PRECINCT #0133

Reason Code	Description		Count
BS	Bad Signature		9
NS	No Signature		1
		PRECINCT #0133 TOTAL	10

PRECINCT #0134

Reason Code	Description		Count
BS	Bad Signature		8
NS	No Signature		6
L	Returned Late		2
		PRECINCT #0134 TOTAL	16

PRECINCT #0140

Reason Code	Description		Count
BS	Bad Signature		5
NS	No Signature		1
		PRECINCT #0140 TOTAL	6

PRECINCT #0141

Reason Code	Description		Count
BS	Bad Signature		3
•		PRECINCT #0141 TOTAL	3

PRECINCT #0177

Reason Code	Description		Count
BS	Bad Signature		6
NS	No Signature		2
L	Returned Late		3
		PRECINCT #0177 TOTAL	11

PRECINCT #0185

11/18/2024 3:53:46 PM Page 3 of 17



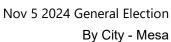
MARICOPA COUNTY

Nov 5 2024 General Election

MARIC	ELECTIONS		eneral Election By City - Mesa
Reason Code	Description		Count
BS	Bad Signature		8
NS	No Signature		3
L	Returned Late		2
		PRECINCT #0185 TOTAL	13
		PRECINCT #0186	
Reason Code	Description		Count
BS	Bad Signature		6
NS	No Signature		1
		PRECINCT #0186 TOTAL	7
		PRECINCT #0205	
Reason Code	Description		Count
BS	Bad Signature		8
NS	No Signature		4
L	Returned Late		2
		PRECINCT #0205 TOTAL	14
		PRECINCT #0211	
Reason Code	Description		Count
BS	Bad Signature		12
NS	No Signature		1
		PRECINCT #0211 TOTAL	13
		PRECINCT #0230	
Reason Code	Description		Count
BS	Bad Signature		11
NS	No Signature		3
L	Returned Late		4
		PRECINCT #0230 TOTAL	18
		PRECINCT #0241	
Reason Code	Description		Count
BS	Bad Signature		6
NS	No Signature		2

11/18/2024 3:53:46 PM Page 4 of 17

Returned Late





PRECINCT #0241 TOTAL

9

Reason Code	Description		Count
BS	Bad Signature		18
L	Returned Late		1
		PRECINCT #0248 TOTAL	19

PRECINCT #0249

Reason Code	Description		Count
BS	Bad Signature		13
NS	No Signature		4
L	Returned Late		1
•	PRECI	NCT #0249 TOTAL	18

PRECINCT #0257

Reason Code	Description		Count
BS	Bad Signature		9
L	Returned Late		1
		PRECINCT #0257 TOTAL	10

PRECINCT #0262

Reason Code	Description		Count
BS	Bad Signature		3
NS	No Signature		1
		PRECINCT #0262 TOTAL	4

PRECINCT #0263

Reason Code	Description		Count
BS	Bad Signature		11
NS	No Signature		1
L	Returned Late		1
		PRECINCT #0263 TOTAL	13

PRECINCT #0264

Reason Code	Description	Count
BS	Bad Signature	9

11/18/2024 3:53:46 PM Page 5 of 17



Nov 5 2024 General Election

	ELECTIONS		By City - Mesa
NS	No Signature		1
L	Returned Late		7
		PRECINCT #0264 TOTAL	17
		PRECINCT #0265	
Reason Code	Description		Count
BS	Bad Signature		5
NS	No Signature		3
		PRECINCT #0265 TOTAL	8
		PRECINCT #0268	
Reason Code	Description		Count
BS	Bad Signature		8
NS	No Signature		4
		PRECINCT #0268 TOTAL	12
		PRECINCT #0270	
Reason Code	Description		Count
BS	Bad Signature		11
L	Returned Late		1
		PRECINCT #0270 TOTAL	12
		PRECINCT #0277	
Reason Code	Description		Count
BS	Bad Signature		4
NS	No Signature		2
L	Returned Late		2
		PRECINCT #0277 TOTAL	8
		PRECINCT #0279	
Reason Code	Description		Count
BS	Bad Signature		3
NS	No Signature		1
L	Returned Late		2
		PRECINCT #0279 TOTAL	6

PRECINCT #0280

Page 6 of 17 11/18/2024 3:53:46 PM





Description

Bad Signature

Returned Late

Reason Code

BS

L

Nov 5 2024 General Election

Count 17

3

	ELECTIONS		By City - Mesa
Reason Code	Description		Count
BS	Bad Signature		6
NS	No Signature		1
L	Returned Late		2
		PRECINCT #0280 TOTAL	9
		PRECINCT #0295	
Reason Code	Description		Count
BS	Bad Signature		3
NS	No Signature		1
L	Returned Late		1
		PRECINCT #0295 TOTAL	5
		PRECINCT #0303	
Reason Code	Description		Count
BS	Bad Signature		8
NS	No Signature		4
L	Returned Late		3
		PRECINCT #0303 TOTAL	15
		PRECINCT #0307	
Reason Code	Description		Count
BS	Bad Signature		11
NS	No Signature		1
		PRECINCT #0307 TOTAL	12
		PRECINCT #0321	
Reason Code	Description		Count
BS	Bad Signature		11
NS	No Signature		3
L	Returned Late		4
		PRECINCT #0321 TOTAL	18
		DDEOMOT #000F	

11/18/2024 3:53:46 PM Page 7 of 17

PRECINCT #0325

20



By City - Mesa

PRECINCT #0325 TOTAL

PRECINCT #0336

Reason Code	Description		Count
BS	Bad Signature		16
NS	No Signature		1
L	Returned Late		1
		PRECINCT #0336 TOTAL	18

PRECINCT #0342

Reason Code	Description		Count
BS	Bad Signature		14
NS	No Signature		6
L	Returned Late		3
		PRECINCT #0342 TOTAL	23

PRECINCT #0344

Reason Code	Description		Count
BS	Bad Signature		7
NS	No Signature		1
L	Returned Late		3
		PRECINCT #0344 TOTAL	11

PRECINCT #0351

Reason Code	Description		Count
BS	Bad Signature		11
L	Returned Late		2
		PRECINCT #0351 TOTAL	13

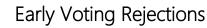
PRECINCT #0353

Reason Code	Description		Count
BS	Bad Signature		3
L	Returned Late		1
		PRECINCT #0353 TOTAL	4

PRECINCT #0362

Reason Code	Description	Count
-------------	-------------	-------

11/18/2024 3:53:46 PM Page 8 of 17



MARICOPA COUNTY

Nov 5 2024 General Election

By City - Mesa

	PRECINCT #0362 TOTAL	12
L	Returned Late	2
NS	No Signature	3
BS	Bad Signature	8

PRECINCT #0364

Reason Code	Description		Count
BS	Bad Signature		7
NS	No Signature		3
L	Returned Late		7
	F	PRECINCT #0364 TOTAL	17

PRECINCT #0375

Reason Code	Description		Count
BS	Bad Signature		8
NS	No Signature		2
L	Returned Late		3
		PRECINCT #0375 TOTAL	13

PRECINCT #0394

Reason Code	Description		Count
BS	Bad Signature		13
NS	No Signature		3
L	Returned Late		4
		PRECINCT #0394 TOTAL	20

PRECINCT #0422

Reason Code	Description		Count
BS	Bad Signature		6
NS	No Signature		1
L	Returned Late		3
	Р	RECINCT #0422 TOTAL	10

PRECINCT #0438

Reason Code	Description	Count
BS	Bad Signature	10
NS	No Signature	1

11/18/2024 3:53:46 PM Page 9 of 17



Reason Code

Description

Nov 5 2024 General Election

Count

L	Returned Late		1
		PRECINCT #0438 TOTAL	12
		PRECINCT #0444	
Reason Code	Description		Count
BS	Bad Signature		6
NS	No Signature		2
L	Returned Late		2
		PRECINCT #0444 TOTAL	10
		PRECINCT #0445	
Reason Code	Description		Count
BS	Bad Signature		6
NS	No Signature		1
		PRECINCT #0445 TOTAL	7
		PRECINCT #0456	
Reason Code	Description		Count
BS	Bad Signature		11
NS	No Signature		5
		PRECINCT #0456 TOTAL	16
		PRECINCT #0464	
Reason Code	Description		Count
BS	Bad Signature		5
NS	No Signature		1
L	Returned Late		2
		PRECINCT #0464 TOTAL	8
		PRECINCT #0466	
Reason Code	Description		Count
BS	Bad Signature		3
NS	No Signature		2
		PRECINCT #0466 TOTAL	5
		PRECINCT #0468	

11/18/2024 3:53:46 PM Page 10 of 17



Nov 5 2024 General Election

Bv Citv - Mesa

		PRECINCT #0468 TOTAL	9
NS	No Signature		3
BS	Bad Signature		6

PRECINCT #0500

Reason Code	Description		Count
BS	Bad Signature		4
NS	No Signature		2
	PREC	CINCT #0500 TOTAL	6

PRECINCT #0510

Count	on	Description	Reason Code
4	ure	Bad Signature	BS
1	ate	Returned Late	L
5	PRECINCT #0510 TOTAL		

PRECINCT #0511

Reason Code	Description		Count
BS	Bad Signature		10
NS	No Signature		1
L	Returned Late		1
		PRECINCT #0511 TOTAL	12

PRECINCT #0512

Reason Code	Description	Count
BS	Bad Signature	5
L	Returned Late	2
	PRE	CINCT #0512 TOTAL 7

PRECINCT #0578

Reason Code	Description		Count
BS	Bad Signature		2
NS	No Signature		1
L	Returned Late		1
		PRECINCT #0578 TOTAL	4

PRECINCT #0583

11/18/2024 3:53:46 PM Page 11 of 17



Reason Code	Description		Count
BS	Bad Signature		3
L	Returned Late		1
		PRECINCT #0583 TOTAL	4

PRECINCT #0585

Reason Code	Description		Count
BS	Bad Signature		5
NS	No Signature		1
L	Returned Late		3
		PRECINCT #0585 TOTAL	9

PRECINCT #0597

Reason Code	Description		Count
BS	Bad Signature		4
NS	No Signature		1
L	Returned Late		3
		PRECINCT #0597 TOTAL	8

PRECINCT #0598

Reason Code	Description		Count
BS	Bad Signature		2
L	Returned Late		2
		PRECINCT #0598 TOTAL	4

PRECINCT #0602

Reason Code	Description		Count
BS	Bad Signature		1
		PRECINCT #0602 TOTAL	1

PRECINCT #0603

Reason Code	Description		Count
BS	Bad Signature		2
NS	No Signature		1
L	Returned Late		1
		PRECINCT #0603 TOTAL	4

11/18/2024 3:53:46 PM Page 12 of 17



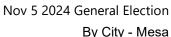
	ELECTIONS		By City - Mesa
		PRECINCT #0605	
Reason Code	Description		Count
BS	Bad Signature		11
NS	No Signature		5
		PRECINCT #0605 TOTAL	16
		PRECINCT #0621	
Reason Code	Description		Count
BS	Bad Signature		3
L	Returned Late		5
		PRECINCT #0621 TOTAL	8
		PRECINCT #0632	
Reason Code	Description		Count
BS	Bad Signature		1
		PRECINCT #0632 TOTAL	1
		PRECINCT #0640	
Reason Code	Description		Count
BS	Bad Signature		11
NS	No Signature		5
L	Returned Late		2
		PRECINCT #0640 TOTAL	18
		PRECINCT #0656	
Reason Code	Description		Count
BS	Bad Signature		4
NS	No Signature		3
		PRECINCT #0656 TOTAL	7
		PRECINCT #0658	
Reason Code	Description		Count
BS	Bad Signature		3
NS	No Signature		1
L	Returned Late		2
		PRECINCT #0658 TOTAL	6

11/18/2024 3:53:46 PM Page 13 of 17



	ELECTIONS		By City - Mesa
		PRECINCT #0676	
Reason Code	Description		Count
BS	Bad Signature		12
L	Returned Late		1
		PRECINCT #0676 TOTAL	13
		PRECINCT #0680	
Reason Code	Description		Count
BS	Bad Signature		2
NS	No Signature		1
		PRECINCT #0680 TOTAL	3
		PRECINCT #0683	
Reason Code	Description		Count
BS	Bad Signature		12
NS	No Signature		1
		PRECINCT #0683 TOTAL	13
		PRECINCT #0695	
Reason Code	Description		Count
BS	Bad Signature		5
NS	No Signature		4
		PRECINCT #0695 TOTAL	9
		PRECINCT #0697	
Reason Code	Description		Count
BS	Bad Signature		8
NS	No Signature		1
L	Returned Late		1
		PRECINCT #0697 TOTAL	10
		PRECINCT #0723	
Reason Code	Description		Count
BS	Bad Signature		21
NS	No Signature		3
L	Returned Late		3

11/18/2024 3:53:46 PM Page 14 of 17



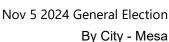


BS

Bad Signature

	ELECTIONS		By City - Mesa
		PRECINCT #0723 TOTAL	27
		PRECINCT #0752	
Reason Code	Description		Count
BS	Bad Signature		1
		PRECINCT #0752 TOTAL	1
		PRECINCT #0801	
Reason Code	Description		Count
BS	Bad Signature		12
L	Returned Late		5
		PRECINCT #0801 TOTAL	17
		PRECINCT #0810	
Reason Code	Description		Count
BS	Bad Signature		18
NS	No Signature		2
L	Returned Late		1
		PRECINCT #0810 TOTAL	21
		PRECINCT #0833	
Reason Code	Description		Count
BS	Bad Signature		8
NS	No Signature		2
<u>L</u>	Returned Late		1
		PRECINCT #0833 TOTAL	11
		PRECINCT #0840	
Reason Code	Description		Count
BS	Bad Signature		14
NS	No Signature		2
		PRECINCT #0840 TOTAL	16
		PRECINCT #0861	
Reason Code	Description		Count

11/18/2024 3:53:46 PM Page 15 of 17





Reason Code

Description

PRECINCT #0861 TOTAL 3 PRECINCT #0863 **Reason Code** Description Count 9 BS **Bad Signature** 2 NS No Signature 1 Returned Late PRECINCT #0863 TOTAL 12 PRECINCT #0886 **Reason Code** Description Count 3 BS **Bad Signature** 2 NS No Signature 2 Returned Late PRECINCT #0886 TOTAL 7 PRECINCT #0901 **Reason Code Description** Count BS **Bad Signature** NS No Signature PRECINCT #0901 TOTAL PRECINCT #0909 **Reason Code** Count Description 3 BS **Bad Signature** 2 NS No Signature PRECINCT #0909 TOTAL PRECINCT #0916 **Reason Code Description** Count 7 BS **Bad Signature** 2 NS No Signature Returned Late

11/18/2024 3:53:46 PM Page 16 of 17

PRECINCT #0927

PRECINCT #0916 TOTAL

10

Count



Nov 5 2024 General Election

Βv	City	-	Mesa
_,	• • • • •		

		PRECINCT #0927 TOTAL	10
L	Returned Late		1
NS	No Signature		3
BS	Bad Signature		6

SUMMARY - ALL PRECINCTS

Reason Code	Description		Count
BS	Bad Signature		687
NS	No Signature		165
		Total Rejected	852
L	Returned Late		137
		Total Rejected + Late	989

11/18/2024 3:53:46 PM Page 17 of 17



1407 2024-11-05, Maricopa County, Nov 5 2024 General Election

Mesa City

PRECIN	CT #(0026
---------------	-------	------

Counted	Reason Code	Description	Count
Yes			
	A	ACCEPTED	8
		Total Yes	8
No			
	B10	YOU ARE NOT REGISTERED TO VOTE	14
	B12	YOU WERE NOT ELIGIBLE TO VOTE IN THIS ELECTION	7
	B17	CONDITIONAL PROVISIONAL - SUFFICIENT ID NOT PROVIDED BY DEADLINE	4
		Total No	25
		PRECINCT #0026 TOTAL	33

PRECINCT #0028

Counted	Reason Code	Description	Count
Yes			
	A	ACCEPTED	1
		Total Yes	1
No			
	B10	YOU ARE NOT REGISTERED TO VOTE	9
	B12	YOU WERE NOT ELIGIBLE TO VOTE IN THIS ELECTION	2
	B17	CONDITIONAL PROVISIONAL - SUFFICIENT ID NOT PROVIDED BY DEADLINE	2
		Total No	13
		PRECINCT #0028 TOTAL	14

PRECINCT #0038

Counted	Reason Code	Description	Count
Yes			
	A	ACCEPTED	1
		Total Yes	1
No			
	B10	YOU ARE NOT REGISTERED TO VOTE	2
	B17	CONDITIONAL PROVISIONAL - SUFFICIENT ID NOT PROVIDED BY DEADLINE	1
		Total No	3
		PRECINCT #0038 TOTAL	4

PRECINCT #0042

11/18/2024 4:24:16 PM Page 1 of 33



1407 2024-11-05, Maricopa County, Nov 5 2024 General Election

_			Mesa City
Counted	Reason Code	Description	Count
Yes	_	ACCEPTED	
	A	ACCEPTED	1
ul a		Total Yes	1
No	D40	VOLUME NOT DECISTEDED TO VOTE	
	B10	YOU ARE NOT REGISTERED TO VOTE IN THIS ELECTION	8
	B12	YOU WERE NOT ELIGIBLE TO VOTE IN THIS ELECTION	12
	B17	CONDITIONAL PROVISIONAL - SUFFICIENT ID NOT PROVIDED BY DEADLINE	3
		Total No	23
		PRECINCT #0042 TOTAL	24
		PRECINCT #0047	
Counted	Reason Code	Description	Count
Yes			
	Α	ACCEPTED	5
		Total Yes	5
No			
	B10	YOU ARE NOT REGISTERED TO VOTE	20
	B12	YOU WERE NOT ELIGIBLE TO VOTE IN THIS ELECTION	19
	B17	CONDITIONAL PROVISIONAL - SUFFICIENT ID NOT PROVIDED BY DEADLINE	5
		Total No	44
		PRECINCT #0047 TOTAL	49
		PRECINCT #0066	
Counted	Reason Code	Description	Count
No			
	B10	YOU ARE NOT REGISTERED TO VOTE	3
	B12	YOU WERE NOT ELIGIBLE TO VOTE IN THIS ELECTION	1
	B17	CONDITIONAL PROVISIONAL - SUFFICIENT ID NOT PROVIDED BY DEADLINE	3
		Total No	7
		PRECINCT #0066 TOTAL	7
		PRECINCT #0081	
Counted	Reason Code	Description	Count
Yes			
163			

11/18/2024 4:24:16 PM Page 2 of 33



1407 2024-11-05, Maricopa County, Nov 5 2024 General Election

/ V \	ELECTIO	NS Ge	neral Election
			Mesa City
		Total Yes	3
No			
	B10	YOU ARE NOT REGISTERED TO VOTE	17
	B12	YOU WERE NOT ELIGIBLE TO VOTE IN THIS ELECTION	8
	B17	CONDITIONAL PROVISIONAL - SUFFICIENT ID NOT PROVIDED BY DEADLINE	5
		Total No	30
		PRECINCT #0081 TOTAL	33
		PRECINCT #0093	
Counted	Reason Code	Description	Count
Yes			
	A	ACCEPTED	2
		Total Yes	2
No			
	B10	YOU ARE NOT REGISTERED TO VOTE	4
	B12	YOU WERE NOT ELIGIBLE TO VOTE IN THIS ELECTION	4
	B17	CONDITIONAL PROVISIONAL - SUFFICIENT ID NOT PROVIDED BY DEADLINE	1
		Total No	9
		PRECINCT #0093 TOTAL	11
		PRECINCT #0099	
	Reason Code	Description	Count
Yes			
	A	ACCEPTED	4
		Total Yes	4
No	D40	VOLLADE NOT DECISTEDED TO VOTE	40
	B10	YOU ARE NOT REGISTERED TO VOTE IN THIS ELECTION	10
	B12	YOU WERE NOT ELIGIBLE TO VOTE IN THIS ELECTION	4
	B17	CONDITIONAL PROVISIONAL - SUFFICIENT ID NOT PROVIDED BY DEADLINE	4
		Total No	18
		PRECINCT #0099 TOTAL	22
		PRECINCT #0102	
Counted	Reason Code	Description	Count
Yes			
	A	ACCEPTED	3

11/18/2024 4:24:16 PM Page 3 of 33



1407 2024-11-05, Maricopa County, Nov 5 2024 General Election

	ELECTIO	NS Control of the con	General Election
			Mesa City
		Total Yes	3
No			
	B10	YOU ARE NOT REGISTERED TO VOTE	11
	B12	YOU WERE NOT ELIGIBLE TO VOTE IN THIS ELECTION	7
	B17	CONDITIONAL PROVISIONAL - SUFFICIENT ID NOT PROVIDED BY DEADLINE	3
		Total No	21
		PRECINCT #0102 TOTAL	24
		PRECINCT #0111	
Counted	Reason Code	Description	Count
Yes			
	A	ACCEPTED	3
		Total Yes	3
No			
	B10	YOU ARE NOT REGISTERED TO VOTE	11
	B12	YOU WERE NOT ELIGIBLE TO VOTE IN THIS ELECTION	8
	B17	CONDITIONAL PROVISIONAL - SUFFICIENT ID NOT PROVIDED BY DEADLINE	4
		Total No	23
		PRECINCT #0111 TOTAL	26
		PRECINCT #0118	
	Reason Code	PRECINCT #0118 Description	Count
Counted Yes		Description	
	Reason Code	Description ACCEPTED	10
Yes		Description	10
	A	Description ACCEPTED Total Yes	10 10
Yes	B10	ACCEPTED Total Yes YOU ARE NOT REGISTERED TO VOTE	10 10 12
Yes	B10 B12	ACCEPTED ACCEPTED Total Yes YOU ARE NOT REGISTERED TO VOTE YOU WERE NOT ELIGIBLE TO VOTE IN THIS ELECTION	10 10 12
Yes	B10 B12 B13	ACCEPTED Total Yes YOU ARE NOT REGISTERED TO VOTE YOU WERE NOT ELIGIBLE TO VOTE IN THIS ELECTION YOUR EARLY BALLOT WAS SENT. RETURNED AND COUNTED	10 10 12 12 12
Yes	B10 B12	ACCEPTED Total Yes YOU ARE NOT REGISTERED TO VOTE YOU WERE NOT ELIGIBLE TO VOTE IN THIS ELECTION YOUR EARLY BALLOT WAS SENT. RETURNED AND COUNTED CONDITIONAL PROVISIONAL - SUFFICIENT ID NOT PROVIDED BY DEADLINE	10 10 12 12 12 1 6
Yes	B10 B12 B13	ACCEPTED Total Yes YOU ARE NOT REGISTERED TO VOTE YOU WERE NOT ELIGIBLE TO VOTE IN THIS ELECTION YOUR EARLY BALLOT WAS SENT. RETURNED AND COUNTED CONDITIONAL PROVISIONAL - SUFFICIENT ID NOT PROVIDED BY DEADLINE Total No	10 10 12 12 12 1 6 31
Yes	B10 B12 B13	ACCEPTED Total Yes YOU ARE NOT REGISTERED TO VOTE YOU WERE NOT ELIGIBLE TO VOTE IN THIS ELECTION YOUR EARLY BALLOT WAS SENT. RETURNED AND COUNTED CONDITIONAL PROVISIONAL - SUFFICIENT ID NOT PROVIDED BY DEADLINE	10 10 12 12 12 1 6 31
Yes	B10 B12 B13	ACCEPTED Total Yes YOU ARE NOT REGISTERED TO VOTE YOU WERE NOT ELIGIBLE TO VOTE IN THIS ELECTION YOUR EARLY BALLOT WAS SENT. RETURNED AND COUNTED CONDITIONAL PROVISIONAL - SUFFICIENT ID NOT PROVIDED BY DEADLINE Total No	10 10 12 12 1 1 6 31
Yes	B10 B12 B13	ACCEPTED Total Yes YOU ARE NOT REGISTERED TO VOTE YOU WERE NOT ELIGIBLE TO VOTE IN THIS ELECTION YOUR EARLY BALLOT WAS SENT. RETURNED AND COUNTED CONDITIONAL PROVISIONAL - SUFFICIENT ID NOT PROVIDED BY DEADLINE Total No PRECINCT #0118 TOTAL	10 10 12 12 12 1 6 31 41

11/18/2024 4:24:16 PM Page 4 of 33



1407 2024-11-05, Maricopa County, Nov 5 2024 General Election

	ELECTIO	NS .	General Election
			Mesa City
	Α	ACCEPTED	2
		Total Yes	2
No			
	B10	YOU ARE NOT REGISTERED TO VOTE	19
	B12	YOU WERE NOT ELIGIBLE TO VOTE IN THIS ELECTION	7
	B17	CONDITIONAL PROVISIONAL - SUFFICIENT ID NOT PROVIDED BY DEADLINE	8
		Total No	34
		PRECINCT #0133 TOTAL	36
		PRECINCT #0134	
	Reason Code	Description	Count
Yes		100FPTFP	
	<u>A</u>	ACCEPTED	6
		Total Yes	6
No			
	B10	YOU ARE NOT REGISTERED TO VOTE	19
	B12	YOU WERE NOT ELIGIBLE TO VOTE IN THIS ELECTION	13
	B17	CONDITIONAL PROVISIONAL - SUFFICIENT ID NOT PROVIDED BY DEADLINE	21
		Total No	53
		PRECINCT #0134 TOTAL	59
		PRECINCT #0140	
Counted	Reason Code	Description	Count
Yes			
	A	ACCEPTED	4
		Total Yes	4
No			
	B10	YOU ARE NOT REGISTERED TO VOTE	18
	B12	YOU WERE NOT ELIGIBLE TO VOTE IN THIS ELECTION	12
	B17	CONDITIONAL PROVISIONAL - SUFFICIENT ID NOT PROVIDED BY DEADLINE	16
		Total No	46
		PRECINCT #0140 TOTAL	50
		PRECINCT #0141	
Counted	Reason Code	Description	Count

11/18/2024 4:24:16 PM Page 5 of 33



1407 2024-11-05, Maricopa County, Nov 5 2024 General Election

	PRECINCT #0141 TOTAL	8
	Total No	8
B12	YOU WERE NOT ELIGIBLE TO VOTE IN THIS ELECTION	3
B10	YOU ARE NOT REGISTERED TO VOTE	
		Mesa City

PRECINCT #0145

Counted	Reason Code	Description	Count
No			
	B12	YOU WERE NOT ELIGIBLE TO VOTE IN THIS ELECTION	1
	B17	CONDITIONAL PROVISIONAL - SUFFICIENT ID NOT PROVIDED BY DEADLINE	1
		Total No	2
		PRECINCT #0145 TOTAL	2

PRECINCT #0177

Counted	Reason Code	Description	Count
No			
	B10	YOU ARE NOT REGISTERED TO VOTE	13
	B12	YOU WERE NOT ELIGIBLE TO VOTE IN THIS ELECTION	8
	B17	CONDITIONAL PROVISIONAL - SUFFICIENT ID NOT PROVIDED BY DEADLINE	9
		Total No	30
		PRECINCT #0177 TOTAL	30

PRECINCT #0185

Counted	Reason Code	Description	Count
Yes			
	A	ACCEPTED	4
		Total Yes	4
No			
	B10	YOU ARE NOT REGISTERED TO VOTE	11
	B12	YOU WERE NOT ELIGIBLE TO VOTE IN THIS ELECTION	6
	B17	CONDITIONAL PROVISIONAL - SUFFICIENT ID NOT PROVIDED BY DEADLINE	6
		Total No	23
		PRECINCT #0185 TOTAL	27

PRECINCT #0186

Counted Reason Code Description	Count
---------------------------------	-------

11/18/2024 4:24:16 PM Page 6 of 33



1407 2024-11-05, Maricopa County, Nov 5 2024 General Election

Mesa City

	A	ACCEPTED		4
			Total Yes	4
No				
	B10	YOU ARE NOT REGISTERED TO VOTE		3
	B12	YOU WERE NOT ELIGIBLE TO VOTE IN THIS ELECTION		4
			Total No	7
		PRECINCT:	#0186 TOTAL	11

PRECINCT #0195

Counted	Reason Code	Description	Count
No			
	B10	YOU ARE NOT REGISTERED TO VOTE	3
	B17	CONDITIONAL PROVISIONAL - SUFFICIENT ID NOT PROVIDED BY DEADLINE	1
		Total No	4
		PRECINCT #0195 TOTAL	4

PRECINCT #0205

Counted	Reason Code	Description	Count
No			
	B10	YOU ARE NOT REGISTERED TO VOTE	14
	B12	YOU WERE NOT ELIGIBLE TO VOTE IN THIS ELECTION	5
	B17	CONDITIONAL PROVISIONAL - SUFFICIENT ID NOT PROVIDED BY DEADLINE	2
		Total No	21
-		PRECINCT #0205 TOTAL	21

PRECINCT #0211

Counted	Reason Code	Description	Count
Yes			
	A	ACCEPTED	3
		Total Yes	3
No			
	B10	YOU ARE NOT REGISTERED TO VOTE	13
	B12	YOU WERE NOT ELIGIBLE TO VOTE IN THIS ELECTION	5
	B17	CONDITIONAL PROVISIONAL - SUFFICIENT ID NOT PROVIDED BY DEADLINE	5
		Total No	23

11/18/2024 4:24:16 PM Page 7 of 33



1407 2024-11-05, Maricopa County, Nov 5 2024 General Election

Mesa City

26

PRECINCT #0211 TOTAL

PRECINCT #0230

Counted	Reason Code	Description	Count
Yes			
	A	ACCEPTED	3
		Total Yes	3
No			
	B10	YOU ARE NOT REGISTERED TO VOTE	10
	B11	INCOMPLETE INFORMATION GIVEN ON YOUR PROVISIONAL BALLOT FORM	1
	B12	YOU WERE NOT ELIGIBLE TO VOTE IN THIS ELECTION	10
	B17	CONDITIONAL PROVISIONAL - SUFFICIENT ID NOT PROVIDED BY DEADLINE	6
		Total No	27
		PRECINCT #0230 TOTAL	30

PRECINCT #0241

Counted	Reason Code	Description	Count
Yes			
	A	ACCEPTED	12
		Total Yes	12
No			
	B10	YOU ARE NOT REGISTERED TO VOTE	12
	B12	YOU WERE NOT ELIGIBLE TO VOTE IN THIS ELECTION	16
	B13	YOUR EARLY BALLOT WAS SENT. RETURNED AND COUNTED	2
	B17	CONDITIONAL PROVISIONAL - SUFFICIENT ID NOT PROVIDED BY DEADLINE	18
		Total No	48
		PRECINCT #0241 TOTAL	60

PRECINCT #0248

Counted	Reason Code	Description		Count
Yes				
	A	ACCEPTED		3
			Total Yes	3
No				
	B10	YOU ARE NOT REGISTERED TO VOTE		8
	B12	YOU WERE NOT ELIGIBLE TO VOTE IN THIS ELECTION		15

11/18/2024 4:24:16 PM Page 8 of 33



1407 2024-11-05, Maricopa County, Nov 5 2024 General Election

			Mesa City
	B13	YOUR EARLY BALLOT WAS SENT. RETURNED AND COUNTED	
	B17	CONDITIONAL PROVISIONAL - SUFFICIENT ID NOT PROVIDED BY DEADLINE	
		Total No	2
		PRECINCT #0248 TOTAL	3
		PRECINCT #0249	
Counted	Reason Code	Description	Coun
Yes			
	A	ACCEPTED	:
		Total Yes	2
No			
	B10	YOU ARE NOT REGISTERED TO VOTE	17
	B12	YOU WERE NOT ELIGIBLE TO VOTE IN THIS ELECTION	15
	B13	YOUR EARLY BALLOT WAS SENT. RETURNED AND COUNTED	1
	B17	CONDITIONAL PROVISIONAL - SUFFICIENT ID NOT PROVIDED BY DEADLINE	(
	DII		
	<u> </u>	Total No PRECINCT #0249 TOTAL	42
Counted		PRECINCT #0249 TOTAL PRECINCT #0257	42
	Reason Code	Total No PRECINCT #0249 TOTAL	42
Counted Yes	Reason Code	PRECINCT #0249 TOTAL PRECINCT #0257 Description	42 44 Coun
		PRECINCT #0249 TOTAL PRECINCT #0257 Description ACCEPTED	42 44 Count
Yes	Reason Code	PRECINCT #0249 TOTAL PRECINCT #0257 Description	42
	Reason Code	PRECINCT #0249 TOTAL PRECINCT #0257 Description ACCEPTED	42 44 Count
Yes	Reason Code	PRECINCT #0249 TOTAL PRECINCT #0257 Description ACCEPTED Total Yes	42 44 Count 10
Yes	Reason Code A B10	PRECINCT #0249 TOTAL PRECINCT #0257 Description ACCEPTED Total Yes YOU ARE NOT REGISTERED TO VOTE	42 44 Count 10 10
Yes	Reason Code A B10 B12	PRECINCT #0249 TOTAL PRECINCT #0257 Description ACCEPTED Total Yes YOU ARE NOT REGISTERED TO VOTE YOU WERE NOT ELIGIBLE TO VOTE IN THIS ELECTION	42 44 Coun 10 10
Yes	Reason Code A B10 B12	PRECINCT #0249 TOTAL PRECINCT #0257 Description ACCEPTED Total Yes YOU ARE NOT REGISTERED TO VOTE YOU WERE NOT ELIGIBLE TO VOTE IN THIS ELECTION CONDITIONAL PROVISIONAL - SUFFICIENT ID NOT PROVIDED BY DEADLINE	42 44 Coun 10 10 10 43
Yes	Reason Code A B10 B12	PRECINCT #0249 TOTAL PRECINCT #0257 Description ACCEPTED Total Yes YOU ARE NOT REGISTERED TO VOTE YOU WERE NOT ELIGIBLE TO VOTE IN THIS ELECTION CONDITIONAL PROVISIONAL - SUFFICIENT ID NOT PROVIDED BY DEADLINE Total No	42 44 Coun 10 10 10 43
Yes	Reason Code A B10 B12	PRECINCT #0249 TOTAL PRECINCT #0257 Description ACCEPTED Total Yes YOU ARE NOT REGISTERED TO VOTE YOU WERE NOT ELIGIBLE TO VOTE IN THIS ELECTION CONDITIONAL PROVISIONAL - SUFFICIENT ID NOT PROVIDED BY DEADLINE Total No PRECINCT #0257 TOTAL	23 10 10 43 53
Yes	Reason Code A B10 B12 B17	PRECINCT #0249 TOTAL PRECINCT #0257 Description ACCEPTED Total Yes YOU ARE NOT REGISTERED TO VOTE YOU WERE NOT ELIGIBLE TO VOTE IN THIS ELECTION CONDITIONAL PROVISIONAL - SUFFICIENT ID NOT PROVIDED BY DEADLINE Total No PRECINCT #0257 TOTAL PRECINCT #0262	42 44 Coun 10 10
Yes No Counted	Reason Code A B10 B12 B17	PRECINCT #0249 TOTAL PRECINCT #0257 Description ACCEPTED Total Yes YOU ARE NOT REGISTERED TO VOTE YOU WERE NOT ELIGIBLE TO VOTE IN THIS ELECTION CONDITIONAL PROVISIONAL - SUFFICIENT ID NOT PROVIDED BY DEADLINE Total No PRECINCT #0257 TOTAL PRECINCT #0262	23 10 10 43 53

11/18/2024 4:24:16 PM Page 9 of 33



1407 2024-11-05, Maricopa County, Nov 5 2024 General Election

Counted Yes	Reason Code A	ACCEPTED	,
	Reason Code		
		Description	Coun
		PRECINCT #0265	
		PRECINCT #0264 TOTAL	18
		Total No	1
	B17	CONDITIONAL PROVISIONAL - SUFFICIENT ID NOT PROVIDED BY DEADLINE	
	B12	YOU WERE NOT ELIGIBLE TO VOTE IN THIS ELECTION	
	B10	YOU ARE NOT REGISTERED TO VOTE	
No		Total les	
	<u>A</u>	ACCEPTED Total Yes	
Yes			
	Reason Code	Description	Coun
		PRECINCT #0264	
		PRECINCT #0263 TOTAL	2
		Total No	2
	B17	CONDITIONAL PROVISIONAL - SUFFICIENT ID NOT PROVIDED BY DEADLINE	
	B13	YOUR EARLY BALLOT WAS SENT. RETURNED AND COUNTED	
	B10 B12	YOU ARE NOT REGISTERED TO VOTE YOU WERE NOT ELIGIBLE TO VOTE IN THIS ELECTION	
No		VOLLARE NOT RECIPTERED TO VOTE	
		Total Yes	
	A	ACCEPTED	
Yes			
Counted	Reason Code	Description	Cour
		PRECINCT #0263	
		PRECINCT #0262 TOTAL	2:
		Total No	2
	B17	CONDITIONAL PROVISIONAL - SUFFICIENT ID NOT PROVIDED BY DEADLINE	
	B10 B12	YOU WERE NOT ELIGIBLE TO VOTE IN THIS ELECTION	<u>'</u>
		YOU ARE NOT REGISTERED TO VOTE	1

11/18/2024 4:24:16 PM Page 10 of 33



1407 2024-11-05, Maricopa County, Nov 5 2024 General Election

			Mesa City
No			
	B10	YOU ARE NOT REGISTERED TO VOTE	3
	B12	YOU WERE NOT ELIGIBLE TO VOTE IN THIS ELECTION	2
	B17	CONDITIONAL PROVISIONAL - SUFFICIENT ID NOT PROVIDED BY DEADLINE	2
		Total No	9
		PRECINCT #0265 TOTAL	10
		PRECINCT #0268	
Counted	Reason Code	Description	Count
Yes			
	A	ACCEPTED	4
		Total Yes	4
No			
	B10	YOU ARE NOT REGISTERED TO VOTE	15
	B12	YOU WERE NOT ELIGIBLE TO VOTE IN THIS ELECTION	5
	B17	CONDITIONAL PROVISIONAL - SUFFICIENT ID NOT PROVIDED BY DEADLINE	7
		Total No	27
		PRECINCT #0268 TOTAL	31
			0.
		PRECINCT #0270	01
Counted	Reason Code	PRECINCT #0270 Description	
Counted Yes	Reason Code		
	Reason Code		Count
		Description	Count
Yes		Description ACCEPTED	Count
Yes		Description ACCEPTED	Count 3 3
Yes	A	Description ACCEPTED Total Yes	3 3 3 3 3 3 3 3 3 5 5 5 6 6 6 6 6 6 6 6
Yes	B10	ACCEPTED Total Yes YOU ARE NOT REGISTERED TO VOTE	33 35 16
Yes	B10 B12	ACCEPTED Total Yes YOU ARE NOT REGISTERED TO VOTE YOU WERE NOT ELIGIBLE TO VOTE IN THIS ELECTION	33 35 16
	B10 B12	ACCEPTED Total Yes YOU ARE NOT REGISTERED TO VOTE YOU WERE NOT ELIGIBLE TO VOTE IN THIS ELECTION CONDITIONAL PROVISIONAL - SUFFICIENT ID NOT PROVIDED BY DEADLINE	33 35 16 14 65
Yes	B10 B12	ACCEPTED Total Yes YOU ARE NOT REGISTERED TO VOTE YOU WERE NOT ELIGIBLE TO VOTE IN THIS ELECTION CONDITIONAL PROVISIONAL - SUFFICIENT ID NOT PROVIDED BY DEADLINE Total No	33 35 16 14 65
Yes	B10 B12 B17	ACCEPTED Total Yes YOU ARE NOT REGISTERED TO VOTE YOU WERE NOT ELIGIBLE TO VOTE IN THIS ELECTION CONDITIONAL PROVISIONAL - SUFFICIENT ID NOT PROVIDED BY DEADLINE Total No PRECINCT #0270 TOTAL	33 35 16 14 65 68
Yes	B10 B12 B17	ACCEPTED Total Yes YOU ARE NOT REGISTERED TO VOTE YOU WERE NOT ELIGIBLE TO VOTE IN THIS ELECTION CONDITIONAL PROVISIONAL - SUFFICIENT ID NOT PROVIDED BY DEADLINE Total No PRECINCT #0270 TOTAL PRECINCT #0277	33 35 16 14 65
Yes No Counted	B10 B12 B17	ACCEPTED Total Yes YOU ARE NOT REGISTERED TO VOTE YOU WERE NOT ELIGIBLE TO VOTE IN THIS ELECTION CONDITIONAL PROVISIONAL - SUFFICIENT ID NOT PROVIDED BY DEADLINE Total No PRECINCT #0270 TOTAL PRECINCT #0277	Count 3 3 35 16 14 65 68 Count

11/18/2024 4:24:16 PM Page 11 of 33



1407 2024-11-05, Maricopa County, Nov 5 2024 General Election

	ELECTIO	NS Ger	neral Election
			Mesa City
No			
	B10	YOU ARE NOT REGISTERED TO VOTE	7
	B12	YOU WERE NOT ELIGIBLE TO VOTE IN THIS ELECTION	6
	B17	CONDITIONAL PROVISIONAL - SUFFICIENT ID NOT PROVIDED BY DEADLINE	10
		Total No	23
		PRECINCT #0277 TOTAL	27
		PRECINCT #0279	
Counted	Reason Code	Description	Count
Yes			
	A	ACCEPTED	1
		Total Yes	1
No			
	B10	YOU ARE NOT REGISTERED TO VOTE	5
	B12	YOU WERE NOT ELIGIBLE TO VOTE IN THIS ELECTION	3
	B17	CONDITIONAL PROVISIONAL - SUFFICIENT ID NOT PROVIDED BY DEADLINE	4
		Total No	12
		PRECINCT #0279 TOTAL	13
		PRECINCT #0280	
Counted	Reason Code	Description	Count
Yes			
	Α	ACCEPTED	4
		Total Yes	4
No			
	B10	YOU ARE NOT REGISTERED TO VOTE	8
	B12	YOU WERE NOT ELIGIBLE TO VOTE IN THIS ELECTION	11
	B17	CONDITIONAL PROVISIONAL - SUFFICIENT ID NOT PROVIDED BY DEADLINE	2
		Total No	21
		PRECINCT #0280 TOTAL	25
		PRECINCT #0295	
Counted	Reason Code	Description	Count
No			
	B10	YOU ARE NOT REGISTERED TO VOTE	7
	B12	YOU WERE NOT ELIGIBLE TO VOTE IN THIS ELECTION	7

11/18/2024 4:24:16 PM Page 12 of 33



1407 2024-11-05, Maricopa County, Nov 5 2024 General Election

Mesa City

- ,	
14	Total No
14	PRECINCT #0295 TOTAL

PRECINCT #0303

Counted	Reason Code	Description	Count
Yes			
	A	ACCEPTED	3
		Total Yes	3
No			
	B10	YOU ARE NOT REGISTERED TO VOTE	7
	B12	YOU WERE NOT ELIGIBLE TO VOTE IN THIS ELECTION	6
	B17	CONDITIONAL PROVISIONAL - SUFFICIENT ID NOT PROVIDED BY DEADLINE	2
		Total No	15
		PRECINCT #0303 TOTAL	18

PRECINCT #0307

Counted	Reason Code	Description	Count
No			
	B10	YOU ARE NOT REGISTERED TO VOTE	10
	B12	YOU WERE NOT ELIGIBLE TO VOTE IN THIS ELECTION	2
	B17	CONDITIONAL PROVISIONAL - SUFFICIENT ID NOT PROVIDED BY DEADLINE	8
		Total No	20
		PRECINCT #0307 TOTAL	20

PRECINCT #0321

Reason Code	Description	Count
A	ACCEPTED	4
	Total Yes	4
B10	YOU ARE NOT REGISTERED TO VOTE	9
B12	YOU WERE NOT ELIGIBLE TO VOTE IN THIS ELECTION	7
B13	YOUR EARLY BALLOT WAS SENT. RETURNED AND COUNTED	1
B17	CONDITIONAL PROVISIONAL - SUFFICIENT ID NOT PROVIDED BY DEADLINE	5
	Total No	22
	B10 B12 B13	B10 YOU ARE NOT REGISTERED TO VOTE B12 YOU WERE NOT ELIGIBLE TO VOTE IN THIS ELECTION B13 YOUR EARLY BALLOT WAS SENT. RETURNED AND COUNTED B17 CONDITIONAL PROVISIONAL - SUFFICIENT ID NOT PROVIDED BY DEADLINE

11/18/2024 4:24:16 PM Page 13 of 33



1407 2024-11-05, Maricopa County, Nov 5 2024 General Election

Mesa City

26

PRECINCT #0321 TOTAL

PRECINCT #0325

Counted	Reason Code	Description	Count
Yes			
	A	ACCEPTED	18
		Total Yes	18
No			
	B10	YOU ARE NOT REGISTERED TO VOTE	58
	B12	YOU WERE NOT ELIGIBLE TO VOTE IN THIS ELECTION	36
	B17	CONDITIONAL PROVISIONAL - SUFFICIENT ID NOT PROVIDED BY DEADLINE	20
		Total No	114
		PRECINCT #0325 TOTAL	132

PRECINCT #0336

Counted	Reason Code	Description	Count
Yes			
	A	ACCEPTED	7
		Total Yes	7
No			
	B10	YOU ARE NOT REGISTERED TO VOTE	18
	B12	YOU WERE NOT ELIGIBLE TO VOTE IN THIS ELECTION	15
	B17	CONDITIONAL PROVISIONAL - SUFFICIENT ID NOT PROVIDED BY DEADLINE	6
		Total No	39
		PRECINCT #0336 TOTAL	46

PRECINCT #0342

Reason Code	Description	Count
A	ACCEPTED	1
	Total Yes	1
B10	YOU ARE NOT REGISTERED TO VOTE	15
B12	YOU WERE NOT ELIGIBLE TO VOTE IN THIS ELECTION	9
B17	CONDITIONAL PROVISIONAL - SUFFICIENT ID NOT PROVIDED BY DEADLINE	5
	Total No	29
	B10 B12	A ACCEPTED Total Yes B10 YOU ARE NOT REGISTERED TO VOTE B12 YOU WERE NOT ELIGIBLE TO VOTE IN THIS ELECTION B17 CONDITIONAL PROVISIONAL - SUFFICIENT ID NOT PROVIDED BY DEADLINE

11/18/2024 4:24:16 PM Page 14 of 33



1407 2024-11-05, Maricopa County, Nov 5 2024 General Election

Mesa City

30

PRECINCT #0342 TOTAL

Counted	Reason Code	Description	Count
Yes			
	A	ACCEPTED	2
		Total Yes	2
No			
	B10	YOU ARE NOT REGISTERED TO VOTE	20
	B12	YOU WERE NOT ELIGIBLE TO VOTE IN THIS ELECTION	15
	B17	CONDITIONAL PROVISIONAL - SUFFICIENT ID NOT PROVIDED BY DEADLINE	3
		Total No	38
		PRECINCT #0344 TOTAL	40

PRECINCT #0344

PRECINCT #0351

Counted	Reason Code	Description	Count
Yes			
	A	ACCEPTED	9
		Total Yes	9
No			
	B10	YOU ARE NOT REGISTERED TO VOTE	19
	B12	YOU WERE NOT ELIGIBLE TO VOTE IN THIS ELECTION	11
	B17	CONDITIONAL PROVISIONAL - SUFFICIENT ID NOT PROVIDED BY DEADLINE	4
		Total No	34
		PRECINCT #0351 TOTAL	43

PRECINCT #0353

Counted	Reason Code	Description	Count
Yes			
	A	ACCEPTED	3
		Total Yes	3
No			
	B10	YOU ARE NOT REGISTERED TO VOTE	5
	B12	YOU WERE NOT ELIGIBLE TO VOTE IN THIS ELECTION	2
	B17	CONDITIONAL PROVISIONAL - SUFFICIENT ID NOT PROVIDED BY DEADLINE	4
		Total No	11

11/18/2024 4:24:16 PM Page 15 of 33



1407 2024-11-05, Maricopa County, Nov 5 2024 General Election

Mesa City

14

PRECINCT #0353 TOTAL

PRECINCT #0362

Counted	Reason Code	Description	Count
Yes			
	A	ACCEPTED	4
		Total Yes	4
No			
	B10	YOU ARE NOT REGISTERED TO VOTE	22
	B12	YOU WERE NOT ELIGIBLE TO VOTE IN THIS ELECTION	16
	B17	CONDITIONAL PROVISIONAL - SUFFICIENT ID NOT PROVIDED BY DEADLINE	8
		Total No	46
		PRECINCT #0362 TOTAL	50

PRECINCT #0364

Counted	Reason Code	Description	Count
Yes			
	A	ACCEPTED	1
		Total Yes	1
No			
	B10	YOU ARE NOT REGISTERED TO VOTE	7
	B12	YOU WERE NOT ELIGIBLE TO VOTE IN THIS ELECTION	5
	B17	CONDITIONAL PROVISIONAL - SUFFICIENT ID NOT PROVIDED BY DEADLINE	1
		Total No	13
		PRECINCT #0364 TOTAL	14

PRECINCT #0375

Counted	Reason Code	Description	Count
Yes			
	A	ACCEPTED	5
		Total Yes	5
No			
	B10	YOU ARE NOT REGISTERED TO VOTE	16
	B12	YOU WERE NOT ELIGIBLE TO VOTE IN THIS ELECTION	9
	B13	YOUR EARLY BALLOT WAS SENT. RETURNED AND COUNTED	2
	B17	CONDITIONAL PROVISIONAL - SUFFICIENT ID NOT PROVIDED BY DEADLINE	7

11/18/2024 4:24:16 PM Page 16 of 33



1407 2024-11-05, Maricopa County, Nov 5 2024 General Election

Mesa City

Wesa Oity	
34	Total No
39	PRECINCT #0375 TOTAL

PRECINCT #0394

Counted	Reason Code	Description	Count
Yes			
	A	ACCEPTED	10
		Total Yes	10
No			
	B10	YOU ARE NOT REGISTERED TO VOTE	25
	B12	YOU WERE NOT ELIGIBLE TO VOTE IN THIS ELECTION	16
	B17	CONDITIONAL PROVISIONAL - SUFFICIENT ID NOT PROVIDED BY DEADLINE	16
		Total No	57
-		PRECINCT #0394 TOTAL	67

PRECINCT #0422

Counted	Reason Code	Description	Count
Yes			
	A	ACCEPTED	22
		Total Yes	22
No			
	B10	YOU ARE NOT REGISTERED TO VOTE	64
	B12	YOU WERE NOT ELIGIBLE TO VOTE IN THIS ELECTION	28
	B17	CONDITIONAL PROVISIONAL - SUFFICIENT ID NOT PROVIDED BY DEADLINE	26
		Total No	118
		PRECINCT #0422 TOTAL	140

PRECINCT #0438

Counted	Reason Code	Description		Count
Yes				
	A	ACCEPTED		2
			Total Yes	2
No				
	B10	YOU ARE NOT REGISTERED TO VOTE		4
	B12	YOU WERE NOT ELIGIBLE TO VOTE IN THIS ELECTION		4
			Total No	8

11/18/2024 4:24:16 PM Page 17 of 33



1407 2024-11-05, Maricopa County, Nov 5 2024 General Election

Mesa City

PRECINCT #0438 TOTAL

10

PRECINCT #0444

Counted	Reason Code	Description	Count
Yes			
	A	ACCEPTED	1
		Total Yes	1
No			
	B10	YOU ARE NOT REGISTERED TO VOTE	9
	B12	YOU WERE NOT ELIGIBLE TO VOTE IN THIS ELECTION	4
	B17	CONDITIONAL PROVISIONAL - SUFFICIENT ID NOT PROVIDED BY DEADLINE	3
		Total No	16
		PRECINCT #0444 TOTAL	17

PRECINCT #0445

Counted	Reason Code	Description	Count
Yes			
	A	ACCEPTED	3
		Total Yes	3
No			
	B10	YOU ARE NOT REGISTERED TO VOTE	9
	B12	YOU WERE NOT ELIGIBLE TO VOTE IN THIS ELECTION	2
	B13	YOUR EARLY BALLOT WAS SENT. RETURNED AND COUNTED	1
	B17	CONDITIONAL PROVISIONAL - SUFFICIENT ID NOT PROVIDED BY DEADLINE	3
		Total No	15
		PRECINCT #0445 TOTAL	18

PRECINCT #0456

Counted	Reason Code	Description	Count
Yes			
	A	ACCEPTED	2
		Total Yes	2
No			
	B10	YOU ARE NOT REGISTERED TO VOTE	5
	B12	YOU WERE NOT ELIGIBLE TO VOTE IN THIS ELECTION	10
	B17	CONDITIONAL PROVISIONAL - SUFFICIENT ID NOT PROVIDED BY DEADLINE	3

11/18/2024 4:24:16 PM Page 18 of 33



1407 2024-11-05, Maricopa County, Nov 5 2024 General Election

Mesa City

wesa City		_
18	Total No	
20	PRECINCT #0456 TOTAL	

PRECINCT #0464

Counted	Reason Code	Description	Count
Yes			
	A	ACCEPTED	4
		Total Yes	4
No			
	B10	YOU ARE NOT REGISTERED TO VOTE	12
	B12	YOU WERE NOT ELIGIBLE TO VOTE IN THIS ELECTION	10
	B17	CONDITIONAL PROVISIONAL - SUFFICIENT ID NOT PROVIDED BY DEADLINE	6
		Total No	28
		PRECINCT #0464 TOTAL	32

PRECINCT #0466

Counted	Reason Code	Description	Count
Yes			
	A	ACCEPTED	10
		Total Yes	10
No			
	B10	YOU ARE NOT REGISTERED TO VOTE	24
	B12	YOU WERE NOT ELIGIBLE TO VOTE IN THIS ELECTION	22
	B17	CONDITIONAL PROVISIONAL - SUFFICIENT ID NOT PROVIDED BY DEADLINE	10
		Total No	56
		PRECINCT #0466 TOTAL	66

PRECINCT #0468

Counted	Reason Code	Description	Count
Yes			
	A	ACCEPTED	2
		Total Yes	2
No			
	B10	YOU ARE NOT REGISTERED TO VOTE	8
	B12	YOU WERE NOT ELIGIBLE TO VOTE IN THIS ELECTION	6
	B17	CONDITIONAL PROVISIONAL - SUFFICIENT ID NOT PROVIDED BY DEADLINE	10

11/18/2024 4:24:16 PM Page 19 of 33



1407 2024-11-05, Maricopa County, Nov 5 2024 General Election

Mesa City

- ,	
24	Total No
26	PRECINCT #0468 TOTAL

PRECINCT #0500

Counted	Reason Code	Description	Count
Yes			
	A	ACCEPTED	3
		Total Yes	3
No			
	B12	YOU WERE NOT ELIGIBLE TO VOTE IN THIS ELECTION	6
	B17	CONDITIONAL PROVISIONAL - SUFFICIENT ID NOT PROVIDED BY DEADLINE	3
		Total No	9
		PRECINCT #0500 TOTAL	12

PRECINCT #0510

Counted	Reason Code	Description	Count
No			
	B10	YOU ARE NOT REGISTERED TO VOTE	5
	B12	YOU WERE NOT ELIGIBLE TO VOTE IN THIS ELECTION	3
	B17	CONDITIONAL PROVISIONAL - SUFFICIENT ID NOT PROVIDED BY DEADLINE	1
		Total No	9
		PRECINCT #0510 TOTAL	9

PRECINCT #0511

Counted	Reason Code	Description	Count
Yes			
	A	ACCEPTED	1
		Total Yes	1
No			
	B10	YOU ARE NOT REGISTERED TO VOTE	11
	B12	YOU WERE NOT ELIGIBLE TO VOTE IN THIS ELECTION	11
	B17	CONDITIONAL PROVISIONAL - SUFFICIENT ID NOT PROVIDED BY DEADLINE	3
		Total No	25
		PRECINCT #0511 TOTAL	26

PRECINCT #0512

11/18/2024 4:24:16 PM Page 20 of 33



1407 2024-11-05, Maricopa County, Nov 5 2024 General Election

Mesa City

Counted	Reason Code	Description	Count
Yes			
	A	ACCEPTED	3
		Total Yes	3
No			
	B10	YOU ARE NOT REGISTERED TO VOTE	11
	B12	YOU WERE NOT ELIGIBLE TO VOTE IN THIS ELECTION	8
	B17	CONDITIONAL PROVISIONAL - SUFFICIENT ID NOT PROVIDED BY DEADLINE	10
		Total No	29
		PRECINCT #0512 TOTAL	32

PRECINCT #0578

Counted	Reason Code	Description	Count
Yes			
	A	ACCEPTED	2
		Total Yes	2
No			
	B10	YOU ARE NOT REGISTERED TO VOTE	16
	B12	YOU WERE NOT ELIGIBLE TO VOTE IN THIS ELECTION	2
	B17	CONDITIONAL PROVISIONAL - SUFFICIENT ID NOT PROVIDED BY DEADLINE	8
		Total No	26
		PRECINCT #0578 TOTAL	28

PRECINCT #0583

Counted	Reason Code	Description	Count
Yes			
	A	ACCEPTED	1
		Total Yes	1
No			
	B10	YOU ARE NOT REGISTERED TO VOTE	9
	B12	YOU WERE NOT ELIGIBLE TO VOTE IN THIS ELECTION	4
	B17	CONDITIONAL PROVISIONAL - SUFFICIENT ID NOT PROVIDED BY DEADLINE	3
		Total No	16
		PRECINCT #0583 TOTAL	17

PRECINCT #0585

11/18/2024 4:24:16 PM Page 21 of 33



1407 2024-11-05, Maricopa County, Nov 5 2024 General Election

Mesa City

Counted	Reason Code	Description	Count
Yes			
	A	ACCEPTED	7
		Total Yes	7
No			
	B10	YOU ARE NOT REGISTERED TO VOTE	18
	B12	YOU WERE NOT ELIGIBLE TO VOTE IN THIS ELECTION	9
	B13	YOUR EARLY BALLOT WAS SENT. RETURNED AND COUNTED	1
	B17	CONDITIONAL PROVISIONAL - SUFFICIENT ID NOT PROVIDED BY DEADLINE	7
		Total No	35
		PRECINCT #0585 TOTAL	42

PRECINCT #0597

Counted	Reason Code	Description	Count
Yes			
	A	ACCEPTED	3
		Total Yes	3
No			
	B10	YOU ARE NOT REGISTERED TO VOTE	10
	B12	YOU WERE NOT ELIGIBLE TO VOTE IN THIS ELECTION	8
	B17	CONDITIONAL PROVISIONAL - SUFFICIENT ID NOT PROVIDED BY DEADLINE	6
		Total No	24
		PRECINCT #0597 TOTAL	27

PRECINCT #0598

Counted	Reason Code	Description	Count
Yes			
	A	ACCEPTED	1
		Total Yes	1
No			
	B10	YOU ARE NOT REGISTERED TO VOTE	15
	B12	YOU WERE NOT ELIGIBLE TO VOTE IN THIS ELECTION	7
	B17	CONDITIONAL PROVISIONAL - SUFFICIENT ID NOT PROVIDED BY DEADLINE	2
		Total No	24
		PRECINCT #0598 TOTAL	25

11/18/2024 4:24:16 PM Page 22 of 33



Counted Reason Code

Yes

Provisional Totals by Precinct - Canvass

1407 2024-11-05, Maricopa County, Nov 5 2024 General Election

Count

			Mesa City
		PRECINCT #0602	
Counted	Reason Code	Description	Coun
No			
	B10	YOU ARE NOT REGISTERED TO VOTE	3
	B12	YOU WERE NOT ELIGIBLE TO VOTE IN THIS ELECTION	2
	B17	CONDITIONAL PROVISIONAL - SUFFICIENT ID NOT PROVIDED BY DEADLINE	1
		Total No	6
		PRECINCT #0602 TOTAL	6
		PRECINCT #0603	
Counted	Reason Code	Description	Count
Yes			
	A	ACCEPTED	4
		Total Yes	4
No			
	B10	YOU ARE NOT REGISTERED TO VOTE	9
	B12	YOU WERE NOT ELIGIBLE TO VOTE IN THIS ELECTION	4
	B17	CONDITIONAL PROVISIONAL - SUFFICIENT ID NOT PROVIDED BY DEADLINE	2
		Total No	15
		PRECINCT #0603 TOTAL	19
		PRECINCT #0605	
Counted	Reason Code	Description	Count
Yes			
	<u>A</u>	ACCEPTED	3
		Total Yes	3
No			
	B10	YOU ARE NOT REGISTERED TO VOTE	18
	B12	YOU WERE NOT ELIGIBLE TO VOTE IN THIS ELECTION	12
	B17	CONDITIONAL PROVISIONAL - SUFFICIENT ID NOT PROVIDED BY DEADLINE	4
		Total No	34
		PRECINCT #0605 TOTAL	37

Page 23 of 33 11/18/2024 4:24:16 PM

PRECINCT #0621

Description



1407 2024-11-05, Maricopa County, Nov 5 2024 General Election

		20110110	
			Mesa City
	А	ACCEPTED	3
		Total Yes	3
No			
	B10	YOU ARE NOT REGISTERED TO VOTE	4
	B12	YOU WERE NOT ELIGIBLE TO VOTE IN THIS ELECTION	4
	B17	CONDITIONAL PROVISIONAL - SUFFICIENT ID NOT PROVIDED BY DEADLINE	1
		Total No	9
		PRECINCT #0621 TOTAL	12
		PRECINCT #0632	
		I ILCHICI #0032	

Counted	Reason Code	Description	Count
Yes			
	A	ACCEPTED	2
		Total Yes	2
No			
	B10	YOU ARE NOT REGISTERED TO VOTE	10
	B12	YOU WERE NOT ELIGIBLE TO VOTE IN THIS ELECTION	7
	B17	CONDITIONAL PROVISIONAL - SUFFICIENT ID NOT PROVIDED BY DEADLINE	3
		Total No	20
		PRECINCT #0632 TOTAL	22

PRECINCT #0640

Counted	Reason Code	Description	Count
Yes			
	A	ACCEPTED	36
		Total Yes	36
No			
	B10	YOU ARE NOT REGISTERED TO VOTE	90
	B12	YOU WERE NOT ELIGIBLE TO VOTE IN THIS ELECTION	51
	B13	YOUR EARLY BALLOT WAS SENT. RETURNED AND COUNTED	3
	B17	CONDITIONAL PROVISIONAL - SUFFICIENT ID NOT PROVIDED BY DEADLINE	51
		Total No	195
		PRECINCT #0640 TOTAL	231

PRECINCT #0656

Counted F	Reason Code	Description	Count
-----------	-------------	-------------	-------

11/18/2024 4:24:16 PM Page 24 of 33



1407 2024-11-05, Maricopa County, Nov 5 2024 General Election

			Mesa City
Yes			
	Α	ACCEPTED	1
		Total Yes	1
No			
	B10	YOU ARE NOT REGISTERED TO VOTE	12
	B12	YOU WERE NOT ELIGIBLE TO VOTE IN THIS ELECTION	9
	B17	CONDITIONAL PROVISIONAL - SUFFICIENT ID NOT PROVIDED BY DEADLINE	4
		Total No	25
		PRECINCT #0656 TOTAL	26

PRECINCT #0658

Counted	Reason Code	Description	Count
Yes			
	A	ACCEPTED	1
		Total Yes	1
No			
	B10	YOU ARE NOT REGISTERED TO VOTE	12
	B12	YOU WERE NOT ELIGIBLE TO VOTE IN THIS ELECTION	7
	B17	CONDITIONAL PROVISIONAL - SUFFICIENT ID NOT PROVIDED BY DEADLINE	3
		Total No	22
		PRECINCT #0658 TOTAL	23

PRECINCT #0676

Counted	Reason Code	Description	Count
Yes			
	A	ACCEPTED	2
		Total Yes	2
No			
	B10	YOU ARE NOT REGISTERED TO VOTE	8
	B12	YOU WERE NOT ELIGIBLE TO VOTE IN THIS ELECTION	15
	B13	YOUR EARLY BALLOT WAS SENT. RETURNED AND COUNTED	1
	B17	CONDITIONAL PROVISIONAL - SUFFICIENT ID NOT PROVIDED BY DEADLINE	5
		Total No	29
		PRECINCT #0676 TOTAL	31

PRECINCT #0680

11/18/2024 4:24:16 PM Page 25 of 33



1407 2024-11-05, Maricopa County, Nov 5 2024 General Election

Mesa City

Counted	Reason Code	Description	Count
Yes			
	A	ACCEPTED	6
		Total Yes	6
No			
	B10	YOU ARE NOT REGISTERED TO VOTE	13
	B12	YOU WERE NOT ELIGIBLE TO VOTE IN THIS ELECTION	1
	B17	CONDITIONAL PROVISIONAL - SUFFICIENT ID NOT PROVIDED BY DEADLINE	5
		Total No	19
		PRECINCT #0680 TOTAL	25

Counted	Reason Code	Description		Count
Yes				
	A	ACCEPTED		2
			Total Yes	2
No				
	B10	YOU ARE NOT REGISTERED TO VOTE		5
	B12	YOU WERE NOT ELIGIBLE TO VOTE IN THIS ELECTION		4
	B13	YOUR EARLY BALLOT WAS SENT. RETURNED AND COUNTED		1
			Total No	10
		PRECINCT #06	83 TOTAL	12

PRECINCT #0695

Counted	Reason Code	Description	Count
Yes			
	A	ACCEPTED	2
		Total Yes	2
No			
	B10	YOU ARE NOT REGISTERED TO VOTE	16
	B12	YOU WERE NOT ELIGIBLE TO VOTE IN THIS ELECTION	14
	B17	CONDITIONAL PROVISIONAL - SUFFICIENT ID NOT PROVIDED BY DEADLINE	12
		Total No	42
		PRECINCT #0695 TOTAL	44

PRECINCT #0697

Page 26 of 33 11/18/2024 4:24:16 PM



1407 2024-11-05, Maricopa County, Nov 5 2024 General Election

Mesa City

Counted	Reason Code	Description	Coun
Yes			
	Α	ACCEPTED	3
		Total Yes	3
No			
	B10	YOU ARE NOT REGISTERED TO VOTE	21
	B12	YOU WERE NOT ELIGIBLE TO VOTE IN THIS ELECTION	24
	B17	CONDITIONAL PROVISIONAL - SUFFICIENT ID NOT PROVIDED BY DEADLINE	12
		Total No	57
		PRECINCT #0697 TOTAL	60
Counted	Reason Code	PRECINCT #0723 Description	Count
Counted Yes	Reason Code	PRECINCT #0723 Description	Count
	Reason Code		
		Description	8
		Description ACCEPTED	8
Yes		Description ACCEPTED	8
Yes	A	ACCEPTED Total Yes	8 8 24
Yes	B10	ACCEPTED Total Yes YOU ARE NOT REGISTERED TO VOTE	24 16
Yes	B10 B12	ACCEPTED Total Yes YOU ARE NOT REGISTERED TO VOTE YOU WERE NOT ELIGIBLE TO VOTE IN THIS ELECTION	24 16
Yes	B10 B12 B13	ACCEPTED Total Yes YOU ARE NOT REGISTERED TO VOTE YOU WERE NOT ELIGIBLE TO VOTE IN THIS ELECTION YOUR EARLY BALLOT WAS SENT. RETURNED AND COUNTED	24 16 1
Yes	B10 B12 B13	ACCEPTED Total Yes YOU ARE NOT REGISTERED TO VOTE YOU WERE NOT ELIGIBLE TO VOTE IN THIS ELECTION YOUR EARLY BALLOT WAS SENT. RETURNED AND COUNTED CONDITIONAL PROVISIONAL - SUFFICIENT ID NOT PROVIDED BY DEADLINE	24 16 1 18
Yes	B10 B12 B13	ACCEPTED Total Yes YOU ARE NOT REGISTERED TO VOTE YOU WERE NOT ELIGIBLE TO VOTE IN THIS ELECTION YOUR EARLY BALLOT WAS SENT. RETURNED AND COUNTED CONDITIONAL PROVISIONAL - SUFFICIENT ID NOT PROVIDED BY DEADLINE Total No	24 16 1 18 59

Counted	Reason Code	Description	Count
Yes			
	A	ACCEPTED	1
		Total Yes	1
No			
	B10	YOU ARE NOT REGISTERED TO VOTE	1
	B12	YOU WERE NOT ELIGIBLE TO VOTE IN THIS ELECTION	2
	B17	CONDITIONAL PROVISIONAL - SUFFICIENT ID NOT PROVIDED BY DEADLINE	1
		Total No	4
		PRECINCT #0725 TOTAL	5

11/18/2024 4:24:16 PM Page 27 of 33



1407 2024-11-05, Maricopa County, Nov 5 2024 General Election

Mesa City

PREC	INCT	#0752

Counted	Reason Code	Description	Count
No			
	B10	YOU ARE NOT REGISTERED TO VOTE	2
		Total No	2
		PRECINCT #0752 TOTAL	2

PRECINCT #0792

Counted	Reason Code	Description		Count
No				
	B10	YOU ARE NOT REGISTERED TO VOTE		1
	B12	YOU WERE NOT ELIGIBLE TO VOTE IN THIS ELECTION		1
			Total No	2
		PRECINCT #0	792 TOTAL	2

PRECINCT #0801

Counted	Reason Code	Description	Count
Yes			
	A	ACCEPTED	4
		Total Yes	4
No			
	B10	YOU ARE NOT REGISTERED TO VOTE	34
	B12	YOU WERE NOT ELIGIBLE TO VOTE IN THIS ELECTION	30
	B13	YOUR EARLY BALLOT WAS SENT. RETURNED AND COUNTED	2
	B17	CONDITIONAL PROVISIONAL - SUFFICIENT ID NOT PROVIDED BY DEADLINE	14
		Total No	80
		PRECINCT #0801 TOTAL	84

PRECINCT #0810

Counted	Reason Code	Description	Count
Yes			
	A	ACCEPTED	3
		Total Yes	3
No			
	B10	YOU ARE NOT REGISTERED TO VOTE	9
	B12	YOU WERE NOT ELIGIBLE TO VOTE IN THIS ELECTION	7

11/18/2024 4:24:16 PM Page 28 of 33



1407 2024-11-05, Maricopa County, Nov 5 2024
General Election

			Mesa Cit
	B17	CONDITIONAL PROVISIONAL - SUFFICIENT ID NOT PROVIDED BY DEADLINE	1
		Total No	2
		PRECINCT #0810 TOTAL	30
		PRECINCT #0833	
Counted	Reason Code	Description	Coun
Yes			
	A	ACCEPTED	2
		Total Yes	2
No			
	B10	YOU ARE NOT REGISTERED TO VOTE	15
	B12	YOU WERE NOT ELIGIBLE TO VOTE IN THIS ELECTION	5
	B13	YOUR EARLY BALLOT WAS SENT. RETURNED AND COUNTED	1
	B17	CONDITIONAL PROVISIONAL - SUFFICIENT ID NOT PROVIDED BY DEADLINE	5
		Total No	26
		PRECINCT #0833 TOTAL	28
		PRECINCT #0840	
Counted	Reason Code	PRECINCT #0840 Description	Count
Counted Yes		Description	
	Reason Code	Description ACCEPTED	2
Yes		Description	2
	A	Description ACCEPTED Total Yes	2 2
Yes	B10	ACCEPTED Total Yes YOU ARE NOT REGISTERED TO VOTE	2 2 18
Yes	B10 B12	ACCEPTED Total Yes YOU ARE NOT REGISTERED TO VOTE YOU WERE NOT ELIGIBLE TO VOTE IN THIS ELECTION	2 2 18 14
Yes	B10	ACCEPTED Total Yes YOU ARE NOT REGISTERED TO VOTE YOU WERE NOT ELIGIBLE TO VOTE IN THIS ELECTION CONDITIONAL PROVISIONAL - SUFFICIENT ID NOT PROVIDED BY DEADLINE	18 14 3
Yes	B10 B12	ACCEPTED Total Yes YOU ARE NOT REGISTERED TO VOTE YOU WERE NOT ELIGIBLE TO VOTE IN THIS ELECTION CONDITIONAL PROVISIONAL - SUFFICIENT ID NOT PROVIDED BY DEADLINE Total No	18 14 3
Yes	B10 B12	ACCEPTED Total Yes YOU ARE NOT REGISTERED TO VOTE YOU WERE NOT ELIGIBLE TO VOTE IN THIS ELECTION CONDITIONAL PROVISIONAL - SUFFICIENT ID NOT PROVIDED BY DEADLINE	18 14 3
Yes	B10 B12	ACCEPTED Total Yes YOU ARE NOT REGISTERED TO VOTE YOU WERE NOT ELIGIBLE TO VOTE IN THIS ELECTION CONDITIONAL PROVISIONAL - SUFFICIENT ID NOT PROVIDED BY DEADLINE Total No	18 14 3
Yes	B10 B12 B17	ACCEPTED Total Yes YOU ARE NOT REGISTERED TO VOTE YOU WERE NOT ELIGIBLE TO VOTE IN THIS ELECTION CONDITIONAL PROVISIONAL - SUFFICIENT ID NOT PROVIDED BY DEADLINE Total No PRECINCT #0840 TOTAL	18 14 3 35
Yes	B10 B12 B17 Reason Code	ACCEPTED Total Yes YOU ARE NOT REGISTERED TO VOTE YOU WERE NOT ELIGIBLE TO VOTE IN THIS ELECTION CONDITIONAL PROVISIONAL - SUFFICIENT ID NOT PROVIDED BY DEADLINE Total No PRECINCT #0840 TOTAL PRECINCT #0861 Description	18 14 3 35
Yes No Counted	B10 B12 B17 Reason Code	ACCEPTED Total Yes YOU ARE NOT REGISTERED TO VOTE YOU WERE NOT ELIGIBLE TO VOTE IN THIS ELECTION CONDITIONAL PROVISIONAL - SUFFICIENT ID NOT PROVIDED BY DEADLINE Total No PRECINCT #0840 TOTAL PRECINCT #0861 Description YOU ARE NOT REGISTERED TO VOTE	18 14 3 35 37 Count
Yes No Counted	B10 B12 B17 Reason Code	ACCEPTED Total Yes YOU ARE NOT REGISTERED TO VOTE YOU WERE NOT ELIGIBLE TO VOTE IN THIS ELECTION CONDITIONAL PROVISIONAL - SUFFICIENT ID NOT PROVIDED BY DEADLINE Total No PRECINCT #0840 TOTAL PRECINCT #0861 Description	2 2 2 18 14 3 35 37 Count

11/18/2024 4:24:16 PM Page 29 of 33



1407 2024-11-05, Maricopa County, Nov 5 2024 General Election

Mesa City

PRECINCT #0861 TOTAL

PRECINCT #0863

Counted	Reason Code	Description	Count
Yes			
	A	ACCEPTED	3
		Total Yes	3
No			
	B10	YOU ARE NOT REGISTERED TO VOTE	16
	B12	YOU WERE NOT ELIGIBLE TO VOTE IN THIS ELECTION	11
	B17	CONDITIONAL PROVISIONAL - SUFFICIENT ID NOT PROVIDED BY DEADLINE	5
		Total No	32
		PRECINCT #0863 TOTAL	35

PRECINCT #0886

Counted	Reason Code	Description	Count
Yes			
	A	ACCEPTED	3
		Total Yes	3
No			
	B10	YOU ARE NOT REGISTERED TO VOTE	12
	B12	YOU WERE NOT ELIGIBLE TO VOTE IN THIS ELECTION	7
	B17	CONDITIONAL PROVISIONAL - SUFFICIENT ID NOT PROVIDED BY DEADLINE	1
		Total No	20
		PRECINCT #0886 TOTAL	23

PRECINCT #0901

Counted	Reason Code	Description	Count
res .			
	A	ACCEPTED	6
		Total Yes	6
No			
	B10	YOU ARE NOT REGISTERED TO VOTE	8
	B12	YOU WERE NOT ELIGIBLE TO VOTE IN THIS ELECTION	7
	B13	YOUR EARLY BALLOT WAS SENT. RETURNED AND COUNTED	1
	B17	CONDITIONAL PROVISIONAL - SUFFICIENT ID NOT PROVIDED BY DEADLINE	6

11/18/2024 4:24:16 PM Page 30 of 33



1407 2024-11-05, Maricopa County, Nov 5 2024 General Election

Mesa City

IVICSA CITY	
22	Total No
28	PRECINCT #0901 TOTAL

PRECINCT #0909

Counted	Reason Code	Description	Count
Yes			
	A	ACCEPTED	3
		Total Yes	3
No			
	B10	YOU ARE NOT REGISTERED TO VOTE	10
	B12	YOU WERE NOT ELIGIBLE TO VOTE IN THIS ELECTION	2
	B17	CONDITIONAL PROVISIONAL - SUFFICIENT ID NOT PROVIDED BY DEADLINE	6
		Total No	18
		PRECINCT #0909 TOTAL	21

PRECINCT #0916

Counted	Reason Code	Description	Count
Yes			
	A	ACCEPTED	4
		Total Yes	4
No			
	B10	YOU ARE NOT REGISTERED TO VOTE	25
	B12	YOU WERE NOT ELIGIBLE TO VOTE IN THIS ELECTION	9
	B13	YOUR EARLY BALLOT WAS SENT. RETURNED AND COUNTED	2
	B17	CONDITIONAL PROVISIONAL - SUFFICIENT ID NOT PROVIDED BY DEADLINE	5
		Total No	41
		PRECINCT #0916 TOTAL	45

PRECINCT #0927

Reason Code	Description		Count
A	ACCEPTED		7
		Total Yes	7
B10	YOU ARE NOT REGISTERED TO VOTE		17
B12	YOU WERE NOT ELIGIBLE TO VOTE IN THIS ELECTION		13
	A B10	A ACCEPTED B10 YOU ARE NOT REGISTERED TO VOTE	A ACCEPTED Total Yes B10 YOU ARE NOT REGISTERED TO VOTE

11/18/2024 4:24:16 PM Page 31 of 33



1407 2024-11-05, Maricopa County, Nov 5 2024 General Election

Mesa City		
4	B17 CONDITIONAL PROVISIONAL - SUFFICIENT ID NOT PROVIDED BY DEADLINE	!
34	Total No	_
41	PRECINCT #0927 TOTAL	

11/18/2024 4:24:16 PM Page 32 of 33



1407 2024-11-05, Maricopa County, Nov 5 2024 General Election

Mesa City

SUMMARY - ALL PRECINCTS

Counted	Reason Code	Description	Count
Yes			
	A	ACCEPTED	363
		Total Yes	363
No			
	B10	YOU ARE NOT REGISTERED TO VOTE	1290
	B11	INCOMPLETE INFORMATION GIVEN ON YOUR PROVISIONAL BALLOT FORM	1
	B12	YOU WERE NOT ELIGIBLE TO VOTE IN THIS ELECTION	858
	B13	YOUR EARLY BALLOT WAS SENT. RETURNED AND COUNTED	24
	B17	CONDITIONAL PROVISIONAL - SUFFICIENT ID NOT PROVIDED BY DEADLINE	586
		Total No	2759
		Cumulative Total:	3122

11/18/2024 4:24:16 PM Page 33 of 33