RESOLUTION NO._____

A RESOLUTION OF THE CITY COUNCIL OF THE CITY OF MESA, MARICOPA COUNTY, ARIZONA, CANVASSING, DECLARING AND ADOPTING THE RESULTS OF THE GENERAL ELECTION HELD ON NOVEMBER 8, 2022.

WHEREAS, the City of Mesa, Maricopa County, Arizona held a general election, consolidated with the regular statewide general election and conducted by the Maricopa County Elections Department, on the 8th day of November 2022 ("General Election"), for the election of one Councilmember and four ballot measures; and

WHEREAS, the City Council was scheduled to canvass the election on November 21, 2022, but postponed canvassing the election in accordance with Arizona Revised Statutes ("A.R.S.") Title 16, Chapter 4, Article 11 because the Maricopa County Elections Department had not yet provided the official results of the General Election to the City and the Maricopa County Board of Supervisors did not certify the Maricopa County General Election results until November 28, 2022; and

WHEREAS, the election returns have been presented to and have been canvassed by the City Council pursuant to A.R.S. §§ 16-642 and 16-646.

NOW, THEREFORE, BE IT RESOLVED by the City Council of the City of Mesa, Maricopa County, Arizona, to declare the results of the General Election as follows:

<u>Section 1</u>: That the total number of ballots cast at the General Election, as shown by the poll lists or reported by Maricopa County, was 174,444.

<u>Section 2</u>: That the votes cast for the candidates for the Councilmember seat and for each measure that appeared on the ballot were as follows:

Councilmember District 4	Vote Total
Jenn Duff	6,765
Trista Guzman Glover	5,326

Question 1 – Alternative Expenditure Limitation (Home Rule)

Yes	111,173
No	34,759

Question 2 – Public Safety General Obligation Bonds

Bond Approval, Yes	106,079
Bond Approval, No	47,125

Proposition 476 – Charter Section 205(D), Meet and Confer Exception

Yes	95,944
No	49,165

Proposition 477 – Charter Section 609, Procuren	nent
Yes	99,392
No	43,197

<u>Section 3</u>: There being one council seat left to be filled at the General Election, it is hereby found, determined and declared of record, that Jenn Duff did receive the highest number of votes for the office of Councilmember District 4 and shall be issued a certificate of election.

<u>Section 4</u>: That it is hereby found, determined and declared of record, that Question 1 – Alternative Expenditure Limitation (Home Rule) did receive approval by a majority of those voting.

Section 5: That it is hereby found, determined and declared of record, that Question 2 – Public Safety General Obligation Bonds did receive approval by a majority of those voting and that the indebtedness has been ordered. This Resolution, together with Exhibit A attached to this Resolution, and incorporated herein by reference, constitutes the certificate required by A.R.S. § 35-454, and appropriate officers of the City are hereby authorized and directed to file and record such certificate in the office of the Maricopa County Recorder in accordance with A.R.S. § 35-454.

<u>Section 6</u>: That it is hereby found, determined and declared of record, that the following proposed amendments to the Mesa City Charter did receive approval by a majority of those voting:

Proposition 476 – Charter Section 205(D), Meet and Confer Exception Proposition 477 – Charter Section 609, Procurement

<u>Section 7</u>: That the information required by A.R.S. § 16-646(A) is set forth in Exhibit A attached to this Resolution and that this Resolution together with Exhibit A is the City of Mesa's official canvass, and the City Clerk is hereby authorized and directed to file and maintain the official canvass in accordance with A.R.S. § 16-646.

PASSED and ADOPTED BY the City Council of the City of Mesa, Arizona, this 1st day of December, 2022.

APPROVED:

Mayor

ATTEST:

City Clerk

APPROVED AS TO FORM:

City Attorney

EXHIBIT A

FINAL OFFICIAL RESULTS General Election Maricopa County November 8, 2022

Elector Group	Counting Group	Ballots	Voters	Registered Voters	Turnout
Total	EARLY VOTE	146,115	146,115		53.32%
	ELECTION DAY	27,958	27,958		10.20%
	PROVISIONAL	371	371		0.14%
	Total	174,444	174,444	274,020	63.66%

Registered Voters: 174,444 of 274,020 (63.66%) Ballots Cast: 174,444

Mesa Dist 4-Councilmember (Vote for 1)

		Total	
Times Cast		16,251 / 32,977	49.28%
Undervotes		4,085	
Overvotes		11	
Candidate	Party	Total	
DUFF, JENN	NON	6,765	55.66%
GLOVER, TRISTA GUZMAN	NON	5,326	43.82%
Write-in		64	0.53%
Total Votes		12,155	
		Total	

Mesa-QUESTION 1 (Vote for 1)

		Total	
Times Cast		174,444 / 274,020	63.66%
Undervotes		28,452	
Overvotes		60	
Candidate	Party	Total	
YES	NON	111,173	76.18%
NO	NON	34,759	23.82%
Total Votes		145,932	
		Total	

Mesa-QUESTION 2 (Vote for 1)

		Total		
Times Cast		174,444 / 274,020	63.66%	
Undervotes		21,190		
Overvotes		50		
Candidate	Party	Total		
BOND APPROVAL, YES	NON	106,079	69.24%	
BOND APPROVAL, NO	NON	47,125	30.76%	
Total Votes		153,204		
		Total		

Mesa-PROPOSITION 476 (Vote for 1)

		Total	
Times Cast	imes Cast		63.66%
Undervotes		29,253	
Overvotes		82	
Candidate	Party	Total	
YES	NON	95,944	66.12%
NO	NON	49,165	33.88%
Total Votes		145,109	
		Total	

Mesa-PROPOSITION 477 (Vote for 1)

Times Cast		174,444 / 274,020	63.66%
Undervotes		31,820	
Overvotes		35	
Candidate	Party	Total	
YES	NON	99,392	69.71%
NO	NON	43,197	30.29%
Total Votes		142,589	
		Total	

FINAL OFFICIAL RESULTS STATEMENT OF VOTES CAST General Election Maricopa County November 8, 2022

Precinct	Registered Voters	Cards Cast	Voters Cast	% Turnout
County				
Election Wide				
0024 APACHE				
EARLY VOTE	1	1	1	100.00%
ELECTION DAY	1	0	0	0.00%
PROVISIONAL	1	0	0	0.00%
Total	1	1	1	100.00%
0026 APACHE WELLS				
EARLY VOTE	4,868	3,227	3,227	66.29%
ELECTION DAY	4,868	440	440	9.04%
PROVISIONAL	4,868	3	3	0.06%
Total	4,868	3,670	3,670	75.39%
0028 ARBOLEDA				
EARLY VOTE	3,971	2,352	2,352	59.23%
ELECTION DAY	3,971	450	450	11.33%
PROVISIONAL	3,971	10	10	0.25%
Total	3,971	2,812	2,812	70.81%
0038 ASPEN				
EARLY VOTE	246	143	143	58.13%
ELECTION DAY	246	24	24	9.76%
PROVISIONAL	246	1	1	0.41%
Total	246	168	168	68.29%
0042 AUGUSTA RANCH				
EARLY VOTE	3,659	1,886	1,886	51.54%
ELECTION DAY	3,659	379	379	10.36%
PROVISIONAL	3,659	3	3	0.08%
Total	3,659	2,268	2,268	61.98%

Page: 2 of 91

Precinct	Registered Voters	Cards Cast	Voters Cast	% Turnout
0047 AZTEC SPRINGS				
EARLY VOTE	4,435	2,413	2,413	54.41%
ELECTION DAY	4,435	404	404	9.11%
PROVISIONAL	4,435	6	6	0.14%
Total	4,435	2,823	2,823	63.65%
0066 BLOOM				
EARLY VOTE	1,150	522	522	45.39%
ELECTION DAY	1,150	118	118	10.26%
PROVISIONAL	1,150	3	3	0.26%
Total	1,150	643	643	55.91%
0081 BUCKLEY				
EARLY VOTE	2,676	1,092	1,092	40.81%
ELECTION DAY	2,676	215	215	8.03%
PROVISIONAL	2,676	1	1	0.04%
Total	2,676	1,308	1,308	48.88%
0093 CALYPSO				
EARLY VOTE	2,048	1,469	1,469	71.73%
ELECTION DAY	2,048	166	166	8.11%
PROVISIONAL	2,048	4	4	0.20%
Total	2,048	1,639	1,639	80.03%
0099 CANDLELIGHT				
EARLY VOTE	3,062	1,901	1,901	62.08%
ELECTION DAY	3,062	313	313	10.22%
PROVISIONAL	3,062	8	8	0.26%
Total	3,062	2,222	2,222	72.57%
0102 CANYON RIM				
EARLY VOTE	3,586	1,934	1,934	53.93%
ELECTION DAY	3,586	385	385	10.74%
PROVISIONAL	3,586	8	8	0.22%
Total	3,586	2,327	2,327	64.89%
0111 CARRIAGE LANE				
EARLY VOTE	3,074	1,698	1,698	55.24%
ELECTION DAY	3,074	290	290	9.43%
PROVISIONAL	3,074	2	2	0.07%
Total	3,074	1,990	1,990	64.74%

Page: 3 of 91

Precinct	Registered Voters	Cards Cast	Voters Cast	% Turnout
0118 CENTENNIAL				
EARLY VOTE	1,967	857	857	43.57%
ELECTION DAY	1,967	219	219	11.13%
PROVISIONAL	1,967	9	9	0.46%
Total	1,967	1,085	1,085	55.16%
0133 CITRUS GARDENS				
EARLY VOTE	3,513	1,866	1,866	53.12%
ELECTION DAY	3,513	295	295	8.40%
PROVISIONAL	3,513	3	3	0.09%
Total	3,513	2,164	2,164	61.60%
0134 CITRUS GROVES				
EARLY VOTE	4,715	2,735	2,735	58.01%
ELECTION DAY	4,715	469	469	9.95%
PROVISIONAL	4,715	8	8	0.17%
Total	4,715	3,212	3,212	68.12%
0140 CLOVER				
EARLY VOTE	1,347	496	496	36.82%
ELECTION DAY	1,347	133	133	9.87%
PROVISIONAL	1,347	4	4	0.30%
Total	1,347	633	633	46.99%
0141 CLOVIS				
EARLY VOTE	864	450	450	52.08%
ELECTION DAY	864	84	84	9.72%
PROVISIONAL	864	1	1	0.12%
Total	864	535	535	61.92%
0145 COLBY				
EARLY VOTE	1,058	696	696	65.78%
ELECTION DAY	1,058	96	96	9.07%
PROVISIONAL	1,058	1	1	0.09%
Total	1,058	793	793	74.95%
0177 COVINA				
EARLY VOTE	3,121	1,711	1,711	54.82%
ELECTION DAY	3,121	369	369	11.82%
PROVISIONAL	3,121	7	7	0.22%
Total	3,121	2,087	2,087	66.87%

. . . .

Precinct	Registered Voters	Cards Cast	Voters Cast	% Turnout
0185 CRISMON				
EARLY VOTE	4,647	2,653	2,653	57.09%
ELECTION DAY	4,647	554	554	11.92%
PROVISIONAL	4,647	5	5	0.11%
Total	4,647	3,212	3,212	69.12%
0186 CROCUS				
EARLY VOTE	1,800	1,069	1,069	59.39%
ELECTION DAY	1,800	173	173	9.61%
PROVISIONAL	1,800	1	1	0.06%
Total	1,800	1,243	1,243	69.06%
0195 DALLAS				
EARLY VOTE	359	150	150	41.78%
ELECTION DAY	359	40	40	11.14%
PROVISIONAL	359	0	0	0.00%
Total	359	190	190	52.92%
0205 DENALI				
EARLY VOTE	3,429	1,805	1,805	52.64%
ELECTION DAY	3,429	362	362	10.56%
PROVISIONAL	3,429	2	2	0.06%
Total	3,429	2,169	2,169	63.25%
0211 DESERT HAVEN				
EARLY VOTE	3,744	2,107	2,107	56.28%
ELECTION DAY	3,744	386	386	10.31%
PROVISIONAL	3,744	0	0	0.00%
Total	3,744	2,493	2,493	66.59%
0230 DOBSON RANCH				
EARLY VOTE	4,696	2,870	2,870	61.12%
ELECTION DAY	4,696	458	458	9.75%
PROVISIONAL	4,696	3	3	0.06%
Total	4,696	3,331	3,331	70.93%
0241 DUKE				
EARLY VOTE	2,750	1,456	1,456	52.95%
ELECTION DAY	2,750	213	213	7.75%
PROVISIONAL	2,750	10	10	0.36%
Total	2,750	1,679	1,679	61.05%

Page: 5 of 91

Precinct	Registered Voters	Cards Cast	Voters Cast	% Turnout
0248 EASTMARK				
EARLY VOTE	3,333	2,006	2,006	60.19%
ELECTION DAY	3,333	377	377	11.31%
PROVISIONAL	3,333	4	4	0.12%
Total	3,333	2,387	2,387	71.62%
0249 EASTRIDGE				
EARLY VOTE	3,213	1,547	1,547	48.15%
ELECTION DAY	3,213	319	319	9.93%
PROVISIONAL	3,213	4	4	0.12%
Total	3,213	1,870	1,870	58.20%
0257 ELLSWORTH PARK				
EARLY VOTE	2,313	855	855	36.96%
ELECTION DAY	2,313	184	184	7.96%
PROVISIONAL	2,313	5	5	0.22%
Total	2,313	1,044	1,044	45.14%
0262 ENCLAVE				
EARLY VOTE	3,895	2,963	2,963	76.07%
ELECTION DAY	3,895	249	249	6.39%
PROVISIONAL	3,895	3	3	0.08%
Total	3,895	3,215	3,215	82.54%
0263 ENID PARK				
EARLY VOTE	3,358	1,986	1,986	59.14%
ELECTION DAY	3,358	364	364	10.84%
PROVISIONAL	3,358	3	3	0.09%
Total	3,358	2,353	2,353	70.07%
0264 ENTZ				
EARLY VOTE	3,154	1,870	1,870	59.29%
ELECTION DAY	3,154	367	367	11.64%
PROVISIONAL	3,154	1	1	0.03%
Total	3,154	2,238	2,238	70.96%
0265 ESCALADE				
EARLY VOTE	871	560	560	64.29%
ELECTION DAY	871	101	101	11.60%
PROVISIONAL	871	1	1	0.11%
Total	871	662	662	76.00%

Page: 6 of 91

Precinct	Registered Voters	Cards Cast	Voters Cast	% Turnout
0268 ESCONDIDO				
EARLY VOTE	1,716	838	838	48.83%
ELECTION DAY	1,716	179	179	10.43%
PROVISIONAL	1,716	6	6	0.35%
Total	1,716	1,023	1,023	59.62%
0270 ESQUIRE				
EARLY VOTE	4,262	1,576	1,576	36.98%
ELECTION DAY	4,262	378	378	8.87%
PROVISIONAL	4,262	8	8	0.19%
Total	4,262	1,962	1,962	46.03%
0277 FAIRWAY				
EARLY VOTE	2,009	971	971	48.33%
ELECTION DAY	2,009	210	210	10.45%
PROVISIONAL	2,009	2	2	0.10%
Total	2,009	1,183	1,183	58.89%
0279 FALCON HILL				
EARLY VOTE	2,399	1,300	1,300	54.19%
ELECTION DAY	2,399	272	272	11.34%
PROVISIONAL	2,399	1	1	0.04%
Total	2,399	1,573	1,573	65.57%
0280 FENIMORE				
EARLY VOTE	4,218	2,490	2,490	59.03%
ELECTION DAY	4,218	549	549	13.02%
PROVISIONAL	4,218	4	4	0.09%
Total	4,218	3,043	3,043	72.14%
0295 FREMONT				
EARLY VOTE	2,708	1,559	1,559	57.57%
ELECTION DAY	2,708	292	292	10.78%
PROVISIONAL	2,708	2	2	0.07%
Total	2,708	1,853	1,853	68.43%
0303 GARY				
EARLY VOTE	2,640	1,660	1,660	62.88%
ELECTION DAY	2,640	252	252	9.55%
PROVISIONAL	2,640	1	1	0.04%
Total	2,640	1,913	1,913	72.46%

. . . .

Page: 7 of 91

Precinct	Registered Voters	Cards Cast	Voters Cast	% Turnout
0307 GENE AUTRY				
EARLY VOTE	2,916	1,730	1,730	59.33%
ELECTION DAY	2,916	354	354	12.14%
PROVISIONAL	2,916	5	5	0.17%
Total	2,916	2,089	2,089	71.64%
0321 GLENVIEW				
EARLY VOTE	3,568	2,206	2,206	61.83%
ELECTION DAY	3,568	381	381	10.68%
PROVISIONAL	3,568	6	6	0.17%
Total	3,568	2,593	2,593	72.67%
0325 GOLDEN HILLS				
EARLY VOTE	5,116	2,199	2,199	42.98%
ELECTION DAY	5,116	492	492	9.62%
PROVISIONAL	5,116	7	7	0.14%
Total	5,116	2,698	2,698	52.74%
0336 GREENFIELD PARK				
EARLY VOTE	5,487	2,923	2,923	53.27%
ELECTION DAY	5,487	593	593	10.81%
PROVISIONAL	5,487	11	11	0.20%
Total	5,487	3,527	3,527	64.28%
0342 GROVES				
EARLY VOTE	4,628	2,768	2,768	59.81%
ELECTION DAY	4,628	435	435	9.40%
PROVISIONAL	4,628	3	3	0.06%
Total	4,628	3,206	3,206	69.27%
0344 GUERRERO				
EARLY VOTE	3,425	1,112	1,112	32.47%
ELECTION DAY	3,425	246	246	7.18%
PROVISIONAL	3,425	6	6	0.18%
Total	3,425	1,364	1,364	39.82%
0351 HARMONY PARK				
EARLY VOTE	4,392	2,312	2,312	52.64%
ELECTION DAY	4,392	473	473	10.77%
PROVISIONAL	4,392	6	6	0.14%
Total	4,392	2,791	2,791	63.55%

Precinct	Registered Voters	Cards Cast	Voters Cast	% Turnout
0353 HARRIS				
EARLY VOTE	1,093	403	403	36.87%
ELECTION DAY	1,093	143	143	13.08%
PROVISIONAL	1,093	1	1	0.09%
Total	1,093	547	547	50.05%
0359 HAWES				
EARLY VOTE	0	0	0	N/A
ELECTION DAY	0	0	0	N/A
PROVISIONAL	0	0	0	N/A
Total	0	0	0	N/A
0362 HERITAGE				
EARLY VOTE	3,858	1,405	1,405	36.42%
ELECTION DAY	3,858	339	339	8.79%
PROVISIONAL	3,858	1	1	0.03%
Total	3,858	1,745	1,745	45.23%
0364 HERMOSA VISTA				
EARLY VOTE	3,366	2,373	2,373	70.50%
ELECTION DAY	3,366	296	296	8.79%
PROVISIONAL	3,366	0	0	0.00%
Total	3,366	2,669	2,669	79.29%
0375 HOHOKAM PARK				
EARLY VOTE	2,924	1,279	1,279	43.74%
ELECTION DAY	2,924	274	274	9.37%
PROVISIONAL	2,924	6	6	0.21%
Total	2,924	1,559	1,559	53.32%
0394 INDIAN SPRINGS				
EARLY VOTE	4,298	1,565	1,565	36.41%
ELECTION DAY	4,298	394	394	9.17%
PROVISIONAL	4,298	7	7	0.16%
Total	4,298	1,966	1,966	45.74%
0422 KLEINMAN				
EARLY VOTE	4,823	1,696	1,696	35.16%
ELECTION DAY	4,823	427	427	8.85%
PROVISIONAL	4,823	9	9	0.19%
Total	4,823	2,132	2,132	44.20%

Page: 9 of 91

Precinct	Registered Voters	Cards Cast	Voters Cast	% Turnout
0438 LAS SENDAS				
EARLY VOTE	3,609	2,466	2,466	68.33%
ELECTION DAY	3,609	322	322	8.92%
PROVISIONAL	3,609	0	0	0.00%
Total	3,609	2,788	2,788	77.25%
0444 LEGACY				
EARLY VOTE	2,196	1,174	1,174	53.46%
ELECTION DAY	2,196	219	219	9.97%
PROVISIONAL	2,196	4	4	0.18%
Total	2,196	1,397	1,397	63.62%
0445 LEHI				
EARLY VOTE	2,351	1,306	1,306	55.55%
ELECTION DAY	2,351	313	313	13.31%
PROVISIONAL	2,351	3	3	0.13%
Total	2,351	1,622	1,622	68.99%
0456 LOBO				
EARLY VOTE	3,198	1,721	1,721	53.81%
ELECTION DAY	3,198	344	344	10.76%
PROVISIONAL	3,198	4	4	0.13%
Total	3,198	2,069	2,069	64.70%
0464 LONGBOW				
EARLY VOTE	2,723	1,692	1,692	62.14%
ELECTION DAY	2,723	273	273	10.03%
PROVISIONAL	2,723	1	1	0.04%
Total	2,723	1,966	1,966	72.20%
0466 LONGMORE				
EARLY VOTE	1,442	502	502	34.81%
ELECTION DAY	1,442	163	163	11.30%
PROVISIONAL	1,442	2	2	0.14%
Total	1,442	667	667	46.26%
0468 LOS ALAMOS				
EARLY VOTE	2,967	1,620	1,620	54.60%
ELECTION DAY	2,967	335	335	11.29%
PROVISIONAL	2,967	3	3	0.10%
Total	2,967	1,958	1,958	65.99%

Precinct	Registered Voters	Cards Cast	Voters Cast	% Turnout
0500 MCAFEE PLACE				
EARLY VOTE	1,403	559	559	39.84%
ELECTION DAY	1,403	106	106	7.56%
PROVISIONAL	1,403	2	2	0.14%
Total	1,403	667	667	47.54%
0510 MESA GRAND				
EARLY VOTE	1,386	691	691	49.86%
ELECTION DAY	1,386	165	165	11.90%
PROVISIONAL	1,386	0	0	0.00%
Total	1,386	856	856	61.76%
0511 MESA LINDA				
EARLY VOTE	2,736	1,040	1,040	38.01%
ELECTION DAY	2,736	254	254	9.28%
PROVISIONAL	2,736	4	4	0.15%
Total	2,736	1,298	1,298	47.44%
0512 MESA VISTA				
EARLY VOTE	3,391	1,794	1,794	52.90%
ELECTION DAY	3,391	352	352	10.38%
PROVISIONAL	3,391	5	5	0.15%
Total	3,391	2,151	2,151	63.43%
0561 NVP 15				
EARLY VOTE	0	0	0	N/A
ELECTION DAY	0	0	0	N/A
PROVISIONAL	0	0	0	N/A
Total	0	0	0	N/A
0568 NVP 21				
EARLY VOTE	0	0	0	N/A
ELECTION DAY	0	0	0	N/A
PROVISIONAL	0	0	0	N/A
Total	0	0	0	N/A
0578 OAK PARK				
EARLY VOTE	1,221	356	356	29.16%
ELECTION DAY	1,221	100	100	8.19%
PROVISIONAL	1,221	2	2	0.16%
Total	1,221	458	458	37.51%

Precinct	Registered Voters	Cards Cast	Voters Cast	% Turnout
0583 OASIS				
EARLY VOTE	1,723	828	828	48.06%
ELECTION DAY	1,723	188	188	10.91%
PROVISIONAL	1,723	2	2	0.12%
Total	1,723	1,018	1,018	59.08%
0585 OLD WEST				
EARLY VOTE	3,271	1,520	1,520	46.47%
ELECTION DAY	3,271	348	348	10.64%
PROVISIONAL	3,271	4	4	0.12%
Total	3,271	1,872	1,872	57.23%
0597 OVAL				
EARLY VOTE	2,270	1,253	1,253	55.20%
ELECTION DAY	2,270	281	281	12.38%
PROVISIONAL	2,270	2	2	0.09%
Total	2,270	1,536	1,536	67.67%
0598 PAINTED MOUNTAIN				
EARLY VOTE	2,619	1,540	1,540	58.80%
ELECTION DAY	2,619	289	289	11.03%
PROVISIONAL	2,619	5	5	0.19%
Total	2,619	1,834	1,834	70.03%
0602 PALM GARDENS				
EARLY VOTE	485	193	193	39.79%
ELECTION DAY	485	50	50	10.31%
PROVISIONAL	485	2	2	0.41%
Total	485	245	245	50.52%
0603 PALM HARBOR				
EARLY VOTE	1,612	675	675	41.87%
ELECTION DAY	1,612	155	155	9.62%
PROVISIONAL	1,612	3	3	0.19%
Total	1,612	833	833	51.67%
0605 PALM SHADOWS				
EARLY VOTE	2,778	1,314	1,314	47.30%
ELECTION DAY	2,778	269	269	9.68%
PROVISIONAL	2,778	5	5	0.18%
Total	2,778	1,588	1,588	57.16%

Page: 12 of 91

Precinct	Registered Voters	Cards Cast	Voters Cast	% Turnout
0621 PARKWOOD				
EARLY VOTE	2,118	1,206	1,206	56.94%
ELECTION DAY	2,118	269	269	12.70%
PROVISIONAL	2,118	1	1	0.05%
Total	2,118	1,476	1,476	69.69%
0632 PENNY LANE				
EARLY VOTE	1,360	458	458	33.68%
ELECTION DAY	1,360	101	101	7.43%
PROVISIONAL	1,360	2	2	0.15%
Total	1,360	561	561	41.25%
0640 PILGRIM				
EARLY VOTE	5,837	2,979	2,979	51.04%
ELECTION DAY	5,837	560	560	9.59%
PROVISIONAL	5,837	22	22	0.38%
Total	5,837	3,561	3,561	61.01%
0656 PORTER				
EARLY VOTE	2,685	1,241	1,241	46.22%
ELECTION DAY	2,685	274	274	10.20%
PROVISIONAL	2,685	8	8	0.30%
Total	2,685	1,523	1,523	56.72%
0658 PORTOBELLO				
EARLY VOTE	2,799	1,636	1,636	58.45%
ELECTION DAY	2,799	267	267	9.54%
PROVISIONAL	2,799	3	3	0.11%
Total	2,799	1,906	1,906	68.10%
0676 RED MOUNTAIN				
EARLY VOTE	3,661	2,418	2,418	66.05%
ELECTION DAY	3,661	429	429	11.72%
PROVISIONAL	3,661	0	0	0.00%
Total	3,661	2,847	2,847	77.77%
0680 REED PARK				
EARLY VOTE	1,640	626	626	38.17%
ELECTION DAY	1,640	151	151	9.21%
PROVISIONAL	1,640	4	4	0.24%
Total	1,640	781	781	47.62%

Precinct	Registered Voters	Cards Cast	Voters Cast	% Turnout
0683 REGAL				
EARLY VOTE	2,670	2,030	2,030	76.03%
ELECTION DAY	2,670	265	265	9.93%
PROVISIONAL	2,670	1	1	0.04%
Total	2,670	2,296	2,296	85.99%
0695 RIVERVIEW				
EARLY VOTE	3,426	1,565	1,565	45.68%
ELECTION DAY	3,426	345	345	10.07%
PROVISIONAL	3,426	3	3	0.09%
Total	3,426	1,913	1,913	55.84%
0697 ROADMASTER				
EARLY VOTE	1,496	741	741	49.53%
ELECTION DAY	1,496	194	194	12.97%
PROVISIONAL	1,496	4	4	0.27%
Total	1,496	939	939	62.77%
0723 SAN MICHELLE				
EARLY VOTE	5,266	2,859	2,859	54.29%
ELECTION DAY	5,266	578	578	10.98%
PROVISIONAL	5,266	5	5	0.09%
Total	5,266	3,442	3,442	65.36%
0725 SAN MONTEGO				
EARLY VOTE	319	147	147	46.08%
ELECTION DAY	319	37	37	11.60%
PROVISIONAL	319	0	0	0.00%
Total	319	184	184	57.68%
0752 SHEFFIELD				
EARLY VOTE	458	252	252	55.02%
ELECTION DAY	458	47	47	10.26%
PROVISIONAL	458	2	2	0.44%
Total	458	301	301	65.72%
0792 STRADA				
EARLY VOTE	84	40	40	47.62%
ELECTION DAY	84	4	4	4.76%
PROVISIONAL	84	0	0	0.00%
Total	84	44	44	52.38%

Page: 14 of 91

Precinct	Registered Voters	Cards Cast	Voters Cast	% Turnout
0801 SUN TRAILS				
EARLY VOTE	4,799	2,424	2,424	50.51%
ELECTION DAY	4,799	526	526	10.96%
PROVISIONAL	4,799	10	10	0.21%
Total	4,799	2,960	2,960	61.68%
0810 SUNLAND VILLAGE				
EARLY VOTE	5,782	3,584	3,584	61.99%
ELECTION DAY	5,782	566	566	9.79%
PROVISIONAL	5,782	1	1	0.02%
Total	5,782	4,151	4,151	71.79%
0833 TIERRA ESTE				
EARLY VOTE	2,136	1,168	1,168	54.68%
ELECTION DAY	2,136	226	226	10.58%
PROVISIONAL	2,136	7	7	0.33%
Total	2,136	1,401	1,401	65.59%
0840 TONTO				
EARLY VOTE	4,376	2,418	2,418	55.26%
ELECTION DAY	4,376	554	554	12.66%
PROVISIONAL	4,376	4	4	0.09%
Total	4,376	2,976	2,976	68.01%
0848 TRES				
EARLY VOTE	0	0	0	N/A
ELECTION DAY	0	0	0	N/A
PROVISIONAL	0	0	0	N/A
Total	0	0	0	N/A
0861 USERY PASS				
EARLY VOTE	1,638	1,103	1,103	67.34%
ELECTION DAY	1,638	181	181	11.05%
PROVISIONAL	1,638	2	2	0.12%
Total	1,638	1,286	1,286	78.51%
0863 VALENCIA GROVES				
EARLY VOTE	3,186	1,650	1,650	51.79%
ELECTION DAY	3,186	347	347	10.89%
PROVISIONAL	3,186	0	0	0.00%
Total	3,186	1,997	1,997	62.68%

Precinct	Registered Voters	Cards Cast	Voters Cast	% Turnout
0886 WATER WORKS				
EARLY VOTE	3,322	1,871	1,871	56.32%
ELECTION DAY	3,322	401	401	12.07%
PROVISIONAL	3,322	2	2	0.06%
Total	3,322	2,274	2,274	68.45%
0901 WESTWOOD				
EARLY VOTE	2,811	1,334	1,334	47.46%
ELECTION DAY	2,811	291	291	10.35%
PROVISIONAL	2,811	5	5	0.18%
Total	2,811	1,630	1,630	57.99%
0909 WIER				
EARLY VOTE	1,344	802	802	59.67%
ELECTION DAY	1,344	102	102	7.59%
PROVISIONAL	1,344	1	1	0.07%
Total	1,344	905	905	67.34%
0916 WILLIAMS FIELD				
EARLY VOTE	3,032	1,624	1,624	53.56%
ELECTION DAY	3,032	350	350	11.54%
PROVISIONAL	3,032	10	10	0.33%
Total	3,032	1,984	1,984	65.44%
0927 WOODGLEN				
EARLY VOTE	3,625	1,984	1,984	54.73%
ELECTION DAY	3,625	392	392	10.81%
PROVISIONAL	3,625	5	5	0.14%
Total	3,625	2,381	2,381	65.68%
Election Wide - Total	274,020	174,444	174,444	63.66%
County - Total	274,020	174,444	174,444	63.66%
EARLY VOTE	274,020	146,115	146,115	53.32%
ELECTION DAY	274,020	27,958	27,958	10.20%
PROVISIONAL	274,020	371	371	0.14%

Mesa Dist 4-Councilmember (Vote for 1)

Precinct	Times Cast	Registered Voters	Undervotes	Overvotes
County				
Election Wide				
0118 CENTENNIAL				
EARLY VOTE	857	1,967	167	1
ELECTION DAY	219	1,967	63	0
PROVISIONAL	9	1,967	3	0
Total	1,085	1,967	233	1
0140 CLOVER				
EARLY VOTE	148	527	39	0
ELECTION DAY	56	527	15	0
PROVISIONAL	2	527	1	0
Total	206	527	55	0
0241 DUKE				
EARLY VOTE	1,123	2,037	344	1
ELECTION DAY	152	2,037	55	0
PROVISIONAL	9	2,037	5	0
Total	1,284	2,037	404	1
0257 ELLSWORTH PARK				
EARLY VOTE	855	2,313	178	0
ELECTION DAY	184	2,313	48	0
PROVISIONAL	5	2,313	3	0
Total	1,044	2,313	229	0
0344 GUERRERO				
EARLY VOTE	1,112	3,425	263	1
ELECTION DAY	246	3,425	71	0
PROVISIONAL	6	3,425	2	0
Total	1,364	3,425	336	1

Precinct	DUFF, JENN (NON)		GLOVER, TRISTA GUZMAN	(NON)
County				
Election Wide				
0118 CENTENNIAL				
EARLY VOTE	438	63.57%	251	36.43%
ELECTION DAY	83	53.21%	72	46.15%
PROVISIONAL	3	50.00%	3	50.00%
Total	524	61.57%	326	38.31%
0140 CLOVER				
EARLY VOTE	66	60.55%	42	38.53%
ELECTION DAY	22	53.66%	19	46.34%
PROVISIONAL	0	0.00%	1	100.00%
Total	88	58.28%	62	41.06%
0241 DUKE				
EARLY VOTE	536	68.89%	239	30.72%
ELECTION DAY	54	55.67%	43	44.33%
PROVISIONAL	3	75.00%	1	25.00%
Total	593	67.46%	283	32.20%
0257 ELLSWORTH PARK				
EARLY VOTE	303	44.76%	370	54.65%
ELECTION DAY	64	47.06%	69	50.74%
PROVISIONAL	0	0.00%	2	100.00%
Total	367	45.03%	441	54.11%
0344 GUERRERO				
EARLY VOTE	463	54.60%	380	44.81%
ELECTION DAY	74	42.29%	100	57.14%
PROVISIONAL	2	50.00%	2	50.00%
Total	539	52.48%	482	46.93%

Precinct	Write-in		Total Votes
County Election Wide			
0118 CENTENNIAL			
EARLY VOTE	0	0.00%	689
ELECTION DAY	1	0.64%	156
PROVISIONAL	0	0.00%	6
Total	1	0.12%	851
0140 CLOVER		0270	
EARLY VOTE	1	0.92%	109
ELECTION DAY	0	0.00%	41
PROVISIONAL	0	0.00%	1
Total	1	0.66%	151
0241 DUKE			
EARLY VOTE	3	0.39%	778
ELECTION DAY	0	0.00%	97
PROVISIONAL	0	0.00%	4
Total	3	0.34%	879
0257 ELLSWORTH PARK			
EARLY VOTE	4	0.59%	677
ELECTION DAY	3	2.21%	136
PROVISIONAL	0	0.00%	2
Total	7	0.86%	815
0344 GUERRERO			
EARLY VOTE	5	0.59%	848
ELECTION DAY	1	0.57%	175
PROVISIONAL	0	0.00%	4
Total	6	0.58%	1,027

Durvin et	Times Cast	Registered Voters	Undervotes	Overvotes
Precinct 0353 HARRIS	i i i i i i i i i i i i i i i i i i i	₩ >		0
	402	1.002	112	1
EARLY VOTE ELECTION DAY	403	1,093	113	1
PROVISIONAL	145	1,093	69 0	0
		1,093		0
Total	547	1,093	182	1
0362 HERITAGE	1 405	2.050	200	
EARLY VOTE	1,405	3,858	309	0
ELECTION DAY	339	3,858	122	2
PROVISIONAL	1	3,858	1	0
Total	1,745	3,858	432	2
0422 KLEINMAN				
EARLY VOTE	1,049	2,953	221	1
ELECTION DAY	277	2,953	89	0
PROVISIONAL	3	2,953	1	0
Total	1,329	2,953	311	1
0466 LONGMORE				
EARLY VOTE	440	1,200	125	0
ELECTION DAY	141	1,200	55	0
PROVISIONAL	1	1,200	1	0
Total	582	1,200	181	0
0500 MCAFEE PLACE				
EARLY VOTE	559	1,403	108	0
ELECTION DAY	106	1,403	28	0
PROVISIONAL	2	1,403	1	0
Total	667	1,403	137	0
0510 MESA GRAND				
EARLY VOTE	691	1,386	170	0
ELECTION DAY	165	1,386	49	0
PROVISIONAL	0	1,386	0	0
Total	856	1,386	219	0

Precinct	DUFF, JENN (NON)		GLOVER, TRISTA GUZMAN	(NON)
0353 HARRIS				
EARLY VOTE	166	57.44%	121	41.87%
ELECTION DAY	38	51.35%	36	48.65%
PROVISIONAL	1	100.00%	0	0.00%
Total	205	56.32%	157	43.13%
0362 HERITAGE				
EARLY VOTE	594	54.20%	498	45.44%
ELECTION DAY	102	47.44%	110	51.16%
PROVISIONAL	0		0	
Total	696	53.09%	608	46.38%
0422 KLEINMAN				
EARLY VOTE	489	59.13%	332	40.15%
ELECTION DAY	96	51.06%	91	48.40%
PROVISIONAL	2	100.00%	0	0.00%
Total	587	57.72%	423	41.59%
0466 LONGMORE				
EARLY VOTE	190	60.32%	125	39.68%
ELECTION DAY	50	58.14%	35	40.70%
PROVISIONAL	0		0	
Total	240	59.85%	160	39.90%
0500 MCAFEE PLACE				
EARLY VOTE	250	55.43%	200	44.35%
ELECTION DAY	49	62.82%	29	37.18%
PROVISIONAL	0	0.00%	1	100.00%
Total	299	56.42%	230	43.40%
0510 MESA GRAND				
EARLY VOTE	308	59.12%	212	40.69%
ELECTION DAY	61	52.59%	55	47.41%
PROVISIONAL	0		0	
Total	369	57.93%	267	41.92%

Precinct	Write-in		Total Votes
0353 HARRIS			
EARLY VOTE	2	0.69%	289
ELECTION DAY	0	0.00%	74
PROVISIONAL	0	0.00%	1
Total	2	0.55%	364
0362 HERITAGE			
EARLY VOTE	4	0.36%	1,096
ELECTION DAY	3	1.40%	215
PROVISIONAL	0		0
Total	7	0.53%	1,311
0422 KLEINMAN			
EARLY VOTE	6	0.73%	827
ELECTION DAY	1	0.53%	188
PROVISIONAL	0	0.00%	2
Total	7	0.69%	1,017
0466 LONGMORE			
EARLY VOTE	0	0.00%	315
ELECTION DAY	1	1.16%	86
PROVISIONAL	0		0
Total	1	0.25%	401
0500 MCAFEE PLACE			
EARLY VOTE	1	0.22%	451
ELECTION DAY	0	0.00%	78
PROVISIONAL	0	0.00%	1
Total	1	0.19%	530
0510 MESA GRAND			
EARLY VOTE	1	0.19%	521
ELECTION DAY	0	0.00%	116
PROVISIONAL	0		0
Total	1	0.16%	637

Precinct	Times Cast	Registered Voters	Undervotes	Overvotes
0511 MESA LINDA				
EARLY VOTE	1,040	2,736	211	0
ELECTION DAY	254	2,736	55	0
PROVISIONAL	4	2,736	2	0
Total	1,298	2,736	268	0
0578 OAK PARK				
EARLY VOTE	80	295	13	0
ELECTION DAY	26	295	6	0
PROVISIONAL	0	295	0	0
Total	106	295	19	0
0585 OLD WEST				
EARLY VOTE	1,520	3,271	404	1
ELECTION DAY	348	3,271	135	1
PROVISIONAL	4	3,271	3	0
Total	1,872	3,271	542	2
0632 PENNY LANE				
EARLY VOTE	458	1,360	80	0
ELECTION DAY	101	1,360	29	0
PROVISIONAL	2	1,360	1	0
Total	561	1,360	110	0
0640 PILGRIM				
EARLY VOTE	0	0	0	0
ELECTION DAY	0	0	0	0
PROVISIONAL	0	0	0	0
Total	0	0	0	0
0680 REED PARK				
EARLY VOTE	626	1,640	139	1
ELECTION DAY	151	1,640	41	0
PROVISIONAL	4	1,640	2	0
Total	781	1,640	182	1

Precinct	DUFF, JENN (NON)		GLOVER, TRISTA GUZMAN	(NON)
0511 MESA LINDA				
EARLY VOTE	487	58.75%	337	40.65%
ELECTION DAY	97	48.74%	102	51.26%
PROVISIONAL	2	100.00%	0	0.00%
Total	586	56.89%	439	42.62%
0578 OAK PARK				
EARLY VOTE	31	46.27%	35	52.24%
ELECTION DAY	12	60.00%	8	40.00%
PROVISIONAL	0		0	
Total	43	49.43%	43	49.43%
0585 OLD WEST				
EARLY VOTE	663	59.46%	440	39.46%
ELECTION DAY	100	47.17%	111	52.36%
PROVISIONAL	1	100.00%	0	0.00%
Total	764	57.53%	551	41.49%
0632 PENNY LANE				
EARLY VOTE	163	43.12%	210	55.56%
ELECTION DAY	28	38.89%	44	61.11%
PROVISIONAL	0	0.00%	1	100.00%
Total	191	42.35%	255	56.54%
0640 PILGRIM				
EARLY VOTE	0		0	
ELECTION DAY	0		0	
PROVISIONAL	0		0	
Total	0		0	
0680 REED PARK				
EARLY VOTE	258	53.09%	227	46.71%
ELECTION DAY	56	50.91%	54	49.09%
PROVISIONAL	1	50.00%	1	50.00%
Total	315	52.68%	282	47.16%

Precinct	Write-in		Total Votes
0511 MESA LINDA			
EARLY VOTE	5	0.60%	829
ELECTION DAY	0	0.00%	199
PROVISIONAL	0	0.00%	2
Total	5	0.49%	1,030
0578 OAK PARK			
EARLY VOTE	1	1.49%	67
ELECTION DAY	0	0.00%	20
PROVISIONAL	0		0
Total	1	1.15%	87
0585 OLD WEST			
EARLY VOTE	12	1.08%	1,115
ELECTION DAY	1	0.47%	212
PROVISIONAL	0	0.00%	1
Total	13	0.98%	1,328
0632 PENNY LANE			
EARLY VOTE	5	1.32%	378
ELECTION DAY	0	0.00%	72
PROVISIONAL	0	0.00%	1
Total	5	1.11%	451
0640 PILGRIM			
EARLY VOTE	0		0
ELECTION DAY	0		0
PROVISIONAL	0		0
Total	0		0
0680 REED PARK			
EARLY VOTE	1	0.21%	486
ELECTION DAY	0	0.00%	110
PROVISIONAL	0	0.00%	2
Total	1	0.17%	598

Precinct	Times Cast	Registered Voters	Undervotes	Overvotes
0801 SUN TRAILS				
EARLY VOTE	772	1,513	201	1
ELECTION DAY	148	1,513	44	0
PROVISIONAL	4	1,513	0	0
Total	924	1,513	245	1
Election Wide - Total	16,251	32,977	4,085	11
County - Total	16,251	32,977	4,085	11

Precinct	DUFF, JENN (NON)		GLOVER, TRISTA GUZMAN	(NON)
0801 SUN TRAILS				
EARLY VOTE	304	53.33%	264	46.32%
ELECTION DAY	54	51.92%	50	48.08%
PROVISIONAL	1	25.00%	3	75.00%
Total	359	52.95%	317	46.76%
Election Wide - Total	6,765	55.66%	5,326	43.82%
County - Total	6,765	55.66%	5,326	43.82%

Precinct	Write-in		Total Votes
0801 SUN TRAILS			
EARLY VOTE	2	0.35%	570
ELECTION DAY	0	0.00%	104
PROVISIONAL	0	0.00%	4
Total	2	0.29%	678
Election Wide - Total	64	0.53%	12,155
County - Total	64	0.53%	12,155

Mesa-QUESTION 1 (Vote for 1)

Precinct	Times Cast	Registered Voters	Undervotes	Overvotes
County				
Election Wide				
0024 APACHE				
EARLY VOTE	1	1	0	0
ELECTION DAY	0	1	0	0
PROVISIONAL	0	1	0	0
Total	1	1	0	0
0026 APACHE WELLS				
EARLY VOTE	3,227	4,868	490	2
ELECTION DAY	440	4,868	99	0
PROVISIONAL	3	4,868	1	0
Total	3,670	4,868	590	2
0028 ARBOLEDA				
EARLY VOTE	2,352	3,971	398	0
ELECTION DAY	450	3,971	109	0
PROVISIONAL	10	3,971	5	0
Total	2,812	3,971	512	0
0038 ASPEN				
EARLY VOTE	143	246	25	0
ELECTION DAY	24	246	6	0
PROVISIONAL	1	246	1	0
Total	168	246	32	0
0042 AUGUSTA RANCH				
EARLY VOTE	1,886	3,659	306	3
ELECTION DAY	379	3,659	70	0
PROVISIONAL	3	3,659	2	0
Total	2,268	3,659	378	3

Precinct	YES (NON)		NON)	Total Votes	
County					
Election Wide					
0024 APACHE					
EARLY VOTE	0	0.00%	1	100.00%	1
ELECTION DAY	0		0		0
PROVISIONAL	0		0		0
Total	0	0.00%	1	100.00%	1
0026 APACHE WELLS					
EARLY VOTE	2,197	80.33%	538	19.67%	2,735
ELECTION DAY	229	67.16%	112	32.84%	341
PROVISIONAL	1	50.00%	1	50.00%	2
Total	2,427	78.85%	651	21.15%	3,078
0028 ARBOLEDA					
EARLY VOTE	1,513	77.43%	441	22.57%	1,954
ELECTION DAY	197	57.77%	144	42.23%	341
PROVISIONAL	5	100.00%	0	0.00%	5
Total	1,715	74.57%	585	25.43%	2,300
0038 ASPEN					
EARLY VOTE	96	81.36%	22	18.64%	118
ELECTION DAY	14	77.78%	4	22.22%	18
PROVISIONAL	0		0		0
Total	110	80.88%	26	19.12%	136
0042 AUGUSTA RANCH					
EARLY VOTE	1,293	81.99%	284	18.01%	1,577
ELECTION DAY	218	70.55%	91	29.45%	309
PROVISIONAL	1	100.00%	0	0.00%	1
Total	1,512	80.13%	375	19.87%	1,887

Precinct	Times Cast	Registered Voters	Undervotes	Overvotes
0047 AZTEC SPRINGS				
EARLY VOTE	2,413	4,435	397	2
ELECTION DAY	404	4,435	74	0
PROVISIONAL	6	4,435	0	0
Total	2,823	4,435	471	2
0066 BLOOM				
EARLY VOTE	522	1,150	75	0
ELECTION DAY	118	1,150	21	0
PROVISIONAL	3	1,150	1	0
Total	643	1,150	97	0
0081 BUCKLEY				
EARLY VOTE	1,092	2,676	168	1
ELECTION DAY	215	2,676	41	0
PROVISIONAL	1	2,676	0	0
Total	1,308	2,676	209	1
0093 CALYPSO				
EARLY VOTE	1,469	2,048	208	1
ELECTION DAY	166	2,048	34	0
PROVISIONAL	4	2,048	1	0
Total	1,639	2,048	243	1
0099 CANDLELIGHT				
EARLY VOTE	1,901	3,062	264	1
ELECTION DAY	313	3,062	59	0
PROVISIONAL	8	3,062	3	0
Total	2,222	3,062	326	1
0102 CANYON RIM				
EARLY VOTE	1,934	3,586	344	0
ELECTION DAY	385	3,586	83	1
PROVISIONAL	8	3,586	2	0
Total	2,327	3,586	429	1

Precinct	YES (NON)		NON)		Total Votes
0047 AZTEC SPRINGS					
EARLY VOTE	1,594	79.15%	420	20.85%	2,014
ELECTION DAY	212	64.24%	118	35.76%	330
PROVISIONAL	2	33.33%	4	66.67%	6
Total	1,808	76.94%	542	23.06%	2,350
0066 BLOOM					
EARLY VOTE	345	77.18%	102	22.82%	447
ELECTION DAY	62	63.92%	35	36.08%	97
PROVISIONAL	1	50.00%	1	50.00%	2
Total	408	74.73%	138	25.27%	546
0081 BUCKLEY					
EARLY VOTE	697	75.51%	226	24.49%	923
ELECTION DAY	129	74.14%	45	25.86%	174
PROVISIONAL	1	100.00%	0	0.00%	1
Total	827	75.32%	271	24.68%	1,098
0093 CALYPSO					
EARLY VOTE	1,006	79.84%	254	20.16%	1,260
ELECTION DAY	92	69.70%	40	30.30%	132
PROVISIONAL	3	100.00%	0	0.00%	3
Total	1,101	78.92%	294	21.08%	1,395
0099 CANDLELIGHT					
EARLY VOTE	1,271	77.69%	365	22.31%	1,636
ELECTION DAY	171	67.32%	83	32.68%	254
PROVISIONAL	3	60.00%	2	40.00%	5
Total	1,445	76.25%	450	23.75%	1,895
0102 CANYON RIM					
EARLY VOTE	1,297	81.57%	293	18.43%	1,590
ELECTION DAY	195	64.78%	106	35.22%	301
PROVISIONAL	4	66.67%	2	33.33%	6
Total	1,496	78.86%	401	21.14%	1,897

Precinct	Times Cast	Registered Voters	Undervotes	Overvotes
0111 CARRIAGE LANE				
EARLY VOTE	1,698	3,074	254	0
ELECTION DAY	290	3,074	57	0
PROVISIONAL	2	3,074	0	0
Total	1,990	3,074	311	0
0118 CENTENNIAL				
EARLY VOTE	857	1,967	142	0
ELECTION DAY	219	1,967	49	0
PROVISIONAL	9	1,967	2	0
Total	1,085	1,967	193	0
0133 CITRUS GARDENS				
EARLY VOTE	1,866	3,513	292	1
ELECTION DAY	295	3,513	57	0
PROVISIONAL	3	3,513	1	0
Total	2,164	3,513	350	1
0134 CITRUS GROVES				
EARLY VOTE	2,735	4,715	399	4
ELECTION DAY	469	4,715	82	0
PROVISIONAL	8	4,715	1	0
Total	3,212	4,715	482	4
0140 CLOVER				
EARLY VOTE	496	1,347	81	0
ELECTION DAY	133	1,347	26	0
PROVISIONAL	4	1,347	1	0
Total	633	1,347	108	0
0141 CLOVIS				
EARLY VOTE	450	864	72	0
ELECTION DAY	84	864	20	0
PROVISIONAL	1	864	0	0
Total	535	864	92	0

Precinct	YES (NON)		(NON)		Total Votes
0111 CARRIAGE LANE					
EARLY VOTE	1,146	79.36%	298	20.64%	1,444
ELECTION DAY	146	62.66%	87	37.34%	233
PROVISIONAL	2	100.00%	0	0.00%	2
Total	1,294	77.07%	385	22.93%	1,679
0118 CENTENNIAL					
EARLY VOTE	560	78.32%	155	21.68%	715
ELECTION DAY	113	66.47%	57	33.53%	170
PROVISIONAL	5	71.43%	2	28.57%	7
Total	678	76.01%	214	23.99%	892
0133 CITRUS GARDENS					
EARLY VOTE	1,220	77.56%	353	22.44%	1,573
ELECTION DAY	152	63.87%	86	36.13%	238
PROVISIONAL	1	50.00%	1	50.00%	2
Total	1,373	75.73%	440	24.27%	1,813
0134 CITRUS GROVES					
EARLY VOTE	1,796	77.02%	536	22.98%	2,332
ELECTION DAY	266	68.73%	121	31.27%	387
PROVISIONAL	4	57.14%	3	42.86%	7
Total	2,066	75.79%	660	24.21%	2,726
0140 CLOVER					
EARLY VOTE	319	76.87%	96	23.13%	415
ELECTION DAY	71	66.36%	36	33.64%	107
PROVISIONAL	3	100.00%	0	0.00%	3
Total	393	74.86%	132	25.14%	525
0141 CLOVIS					
EARLY VOTE	297	78.57%	81	21.43%	378
ELECTION DAY	38	59.38%	26	40.63%	64
PROVISIONAL	1	100.00%	0	0.00%	1
Total	336	75.85%	107	24.15%	443

Precinct	Times Cast	Registered Voters	Undervotes	Overvotes
0145 COLBY				
EARLY VOTE	696	1,058	95	0
ELECTION DAY	96	1,058	16	0
PROVISIONAL	1	1,058	0	0
Total	793	1,058	111	0
0177 COVINA				
EARLY VOTE	1,711	3,121	248	0
ELECTION DAY	369	3,121	95	0
PROVISIONAL	7	3,121	5	0
Total	2,087	3,121	348	0
0185 CRISMON				
EARLY VOTE	2,653	4,647	370	2
ELECTION DAY	554	4,647	120	1
PROVISIONAL	5	4,647	0	0
Total	3,212	4,647	490	3
0186 CROCUS				
EARLY VOTE	1,069	1,800	140	0
ELECTION DAY	173	1,800	36	1
PROVISIONAL	1	1,800	0	0
Total	1,243	1,800	176	1
0195 DALLAS				
EARLY VOTE	150	359	25	0
ELECTION DAY	40	359	9	0
PROVISIONAL	0	359	0	0
Total	190	359	34	0
0205 DENALI				
EARLY VOTE	1,805	3,429	254	0
ELECTION DAY	362	3,429	99	1
PROVISIONAL	2	3,429	1	0
Total	2,169	3,429	354	1

Precinct	YES (NON)		NON)		Total Votes
0145 COLBY					
EARLY VOTE	477	79.37%	124	20.63%	601
ELECTION DAY	60	75.00%	20	25.00%	80
PROVISIONAL	1	100.00%	0	0.00%	1
Total	538	78.89%	144	21.11%	682
0177 COVINA					
EARLY VOTE	1,108	75.73%	355	24.27%	1,463
ELECTION DAY	172	62.77%	102	37.23%	274
PROVISIONAL	1	50.00%	1	50.00%	2
Total	1,281	73.66%	458	26.34%	1,739
0185 CRISMON					
EARLY VOTE	1,816	79.61%	465	20.39%	2,281
ELECTION DAY	293	67.67%	140	32.33%	433
PROVISIONAL	4	80.00%	1	20.00%	5
Total	2,113	77.71%	606	22.29%	2,719
0186 CROCUS					
EARLY VOTE	731	78.69%	198	21.31%	929
ELECTION DAY	71	52.21%	65	47.79%	136
PROVISIONAL	1	100.00%	0	0.00%	1
Total	803	75.33%	263	24.67%	1,066
0195 DALLAS					
EARLY VOTE	91	72.80%	34	27.20%	125
ELECTION DAY	18	58.06%	13	41.94%	31
PROVISIONAL	0		0		0
Total	109	69.87%	47	30.13%	156
0205 DENALI					
EARLY VOTE	1,168	75.31%	383	24.69%	1,551
ELECTION DAY	154	58.78%	108	41.22%	262
PROVISIONAL	1	100.00%	0	0.00%	1
Total	1,323	72.93%	491	27.07%	1,814

Precinct	Times Cast	Registered Voters	Undervotes	Overvotes
0211 DESERT HAVEN				
EARLY VOTE	2,107	3,744	333	1
ELECTION DAY	386	3,744	78	0
PROVISIONAL	0	3,744	0	0
Total	2,493	3,744	411	1
0230 DOBSON RANCH				
EARLY VOTE	2,870	4,696	467	0
ELECTION DAY	458	4,696	90	0
PROVISIONAL	3	4,696	0	0
Total	3,331	4,696	557	0
0241 DUKE				
EARLY VOTE	1,456	2,750	297	0
ELECTION DAY	213	2,750	62	0
PROVISIONAL	10	2,750	8	0
Total	1,679	2,750	367	0
0248 EASTMARK				
EARLY VOTE	2,006	3,333	290	1
ELECTION DAY	377	3,333	71	0
PROVISIONAL	4	3,333	1	0
Total	2,387	3,333	362	1
0249 EASTRIDGE				
EARLY VOTE	1,547	3,213	275	1
ELECTION DAY	319	3,213	68	0
PROVISIONAL	4	3,213	3	0
Total	1,870	3,213	346	1
0257 ELLSWORTH PARK				
EARLY VOTE	855	2,313	128	2
ELECTION DAY	184	2,313	37	0
PROVISIONAL	5	2,313	3	0
Total	1,044	2,313	168	2

					11/21/2022 5:0
Precinct	YES (NON)		NON)	Total Votes	
0211 DESERT HAVEN					
EARLY VOTE	1,359	76.65%	414	23.35%	1,773
ELECTION DAY	191	62.01%	117	37.99%	308
PROVISIONAL	0		0		0
Total	1,550	74.48%	531	25.52%	2,081
0230 DOBSON RANCH					
EARLY VOTE	2,007	83.52%	396	16.48%	2,403
ELECTION DAY	247	67.12%	121	32.88%	368
PROVISIONAL	3	100.00%	0	0.00%	3
Total	2,257	81.36%	517	18.64%	2,774
0241 DUKE					
EARLY VOTE	949	81.88%	210	18.12%	1,159
ELECTION DAY	95	62.91%	56	37.09%	151
PROVISIONAL	1	50.00%	1	50.00%	2
Total	1,045	79.65%	267	20.35%	1,312
0248 EASTMARK					
EARLY VOTE	1,273	74.23%	442	25.77%	1,715
ELECTION DAY	191	62.42%	115	37.58%	306
PROVISIONAL	1	33.33%	2	66.67%	3
Total	1,465	72.38%	559	27.62%	2,024
0249 EASTRIDGE					
EARLY VOTE	974	76.63%	297	23.37%	1,271
ELECTION DAY	147	58.57%	104	41.43%	251
PROVISIONAL	0	0.00%	1	100.00%	1
Total	1,121	73.60%	402	26.40%	1,523
0257 ELLSWORTH PARK					
EARLY VOTE	558	76.97%	167	23.03%	725
ELECTION DAY	100	68.03%	47	31.97%	147
PROVISIONAL	2	100.00%	0	0.00%	2
Total	660	75.51%	214	24.49%	874

Precinct	Times Cast	Registered Voters	Undervotes	Overvotes
0262 ENCLAVE				
EARLY VOTE	2,963	3,895	351	1
ELECTION DAY	249	3,895	47	1
PROVISIONAL	3	3,895	1	0
Total	3,215	3,895	399	2
0263 ENID PARK				
EARLY VOTE	1,986	3,358	300	0
ELECTION DAY	364	3,358	81	0
PROVISIONAL	3	3,358	2	0
Total	2,353	3,358	383	0
0264 ENTZ				
EARLY VOTE	1,870	3,154	296	1
ELECTION DAY	367	3,154	77	0
PROVISIONAL	1	3,154	0	0
Total	2,238	3,154	373	1
0265 ESCALADE				
EARLY VOTE	560	871	77	0
ELECTION DAY	101	871	17	0
PROVISIONAL	1	871	0	0
Total	662	871	94	0
0268 ESCONDIDO				
EARLY VOTE	838	1,716	143	0
ELECTION DAY	179	1,716	53	0
PROVISIONAL	6	1,716	3	0
Total	1,023	1,716	199	0
0270 ESQUIRE				
EARLY VOTE	1,576	4,262	218	1
ELECTION DAY	378	4,262	86	0
PROVISIONAL	8	4,262	1	0
Total	1,962	4,262	305	1

Precinct	YES (NON)		NON)		Total Votes
0262 ENCLAVE					
EARLY VOTE	2,098	80.35%	513	19.65%	2,611
ELECTION DAY	132	65.67%	69	34.33%	201
PROVISIONAL	2	100.00%	0	0.00%	2
Total	2,232	79.32%	582	20.68%	2,814
0263 ENID PARK					
EARLY VOTE	1,318	78.17%	368	21.83%	1,686
ELECTION DAY	189	66.78%	94	33.22%	283
PROVISIONAL	1	100.00%	0	0.00%	1
Total	1,508	76.55%	462	23.45%	1,970
0264 ENTZ					
EARLY VOTE	1,159	73.68%	414	26.32%	1,573
ELECTION DAY	172	59.31%	118	40.69%	290
PROVISIONAL	1	100.00%	0	0.00%	1
Total	1,332	71.46%	532	28.54%	1,864
0265 ESCALADE					
EARLY VOTE	371	76.81%	112	23.19%	483
ELECTION DAY	48	57.14%	36	42.86%	84
PROVISIONAL	1	100.00%	0	0.00%	1
Total	420	73.94%	148	26.06%	568
0268 ESCONDIDO					
EARLY VOTE	541	77.84%	154	22.16%	695
ELECTION DAY	87	69.05%	39	30.95%	126
PROVISIONAL	1	33.33%	2	66.67%	3
Total	629	76.33%	195	23.67%	824
0270 ESQUIRE					
EARLY VOTE	1,071	78.92%	286	21.08%	1,357
ELECTION DAY	217	74.32%	75	25.68%	292
PROVISIONAL	4	57.14%	3	42.86%	7
Total	1,292	78.02%	364	21.98%	1,656

Precinct	Times Cast	Registered Voters	Undervotes	Overvotes
0277 FAIRWAY				
EARLY VOTE	971	2,009	139	1
ELECTION DAY	210	2,009	46	0
PROVISIONAL	2	2,009	1	0
Total	1,183	2,009	186	1
0279 FALCON HILL				
EARLY VOTE	1,300	2,399	184	0
ELECTION DAY	272	2,399	63	0
PROVISIONAL	1	2,399	0	0
Total	1,573	2,399	247	0
0280 FENIMORE				
EARLY VOTE	2,490	4,218	347	2
ELECTION DAY	549	4,218	117	0
PROVISIONAL	4	4,218	1	0
Total	3,043	4,218	465	2
0295 FREMONT				
EARLY VOTE	1,559	2,708	240	1
ELECTION DAY	292	2,708	70	0
PROVISIONAL	2	2,708	2	0
Total	1,853	2,708	312	1
0303 GARY				
EARLY VOTE	1,660	2,640	247	0
ELECTION DAY	252	2,640	60	0
PROVISIONAL	1	2,640	0	0
Total	1,913	2,640	307	0
0307 GENE AUTRY				
EARLY VOTE	1,730	2,916	275	0
ELECTION DAY	354	2,916	69	0
PROVISIONAL	5	2,916	1	0
Total	2,089	2,916	345	0

Precinct	YES (NON)		(NON)		Total Votes
0277 FAIRWAY					
EARLY VOTE	659	79.30%	172	20.70%	831
ELECTION DAY	108	65.85%	56	34.15%	164
PROVISIONAL	1	100.00%	0	0.00%	1
Total	768	77.11%	228	22.89%	996
0279 FALCON HILL					
EARLY VOTE	853	76.43%	263	23.57%	1,116
ELECTION DAY	131	62.68%	78	37.32%	209
PROVISIONAL	1	100.00%	0	0.00%	1
Total	985	74.28%	341	25.72%	1,326
0280 FENIMORE					
EARLY VOTE	1,519	70.95%	622	29.05%	2,141
ELECTION DAY	258	59.72%	174	40.28%	432
PROVISIONAL	2	66.67%	1	33.33%	3
Total	1,779	69.06%	797	30.94%	2,576
0295 FREMONT					
EARLY VOTE	1,000	75.87%	318	24.13%	1,318
ELECTION DAY	140	63.06%	82	36.94%	222
PROVISIONAL	0		0		0
Total	1,140	74.03%	400	25.97%	1,540
0303 GARY					
EARLY VOTE	1,128	79.83%	285	20.17%	1,413
ELECTION DAY	124	64.58%	68	35.42%	192
PROVISIONAL	1	100.00%	0	0.00%	1
Total	1,253	78.02%	353	21.98%	1,606
0307 GENE AUTRY					
EARLY VOTE	1,094	75.19%	361	24.81%	1,455
ELECTION DAY	158	55.44%	127	44.56%	285
PROVISIONAL	3	75.00%	1	25.00%	4
Total	1,255	71.96%	489	28.04%	1,744

Precinct	Times Cast	Registered Voters	Undervotes	Overvotes
0321 GLENVIEW				
EARLY VOTE	2,206	3,568	300	1
ELECTION DAY	381	3,568	77	0
PROVISIONAL	6	3,568	5	0
Total	2,593	3,568	382	1
0325 GOLDEN HILLS				
EARLY VOTE	2,199	5,116	360	0
ELECTION DAY	492	5,116	97	1
PROVISIONAL	7	5,116	2	0
Total	2,698	5,116	459	1
0336 GREENFIELD PARK				
EARLY VOTE	2,923	5,487	472	0
ELECTION DAY	593	5,487	119	0
PROVISIONAL	11	5,487	3	0
Total	3,527	5,487	594	0
0342 GROVES				
EARLY VOTE	2,768	4,628	410	1
ELECTION DAY	435	4,628	100	0
PROVISIONAL	3	4,628	0	0
Total	3,206	4,628	510	1
0344 GUERRERO				
EARLY VOTE	1,112	3,425	199	0
ELECTION DAY	246	3,425	57	0
PROVISIONAL	6	3,425	2	0
Total	1,364	3,425	258	0
0351 HARMONY PARK				
EARLY VOTE	2,312	4,392	340	1
ELECTION DAY	473	4,392	104	0
PROVISIONAL	6	4,392	1	0
Total	2,791	4,392	445	1

Precinct	YES (NON)		NON)		Total Votes
0321 GLENVIEW					
EARLY VOTE	1,505	79.00%	400	21.00%	1,905
ELECTION DAY	191	62.83%	113	37.17%	304
PROVISIONAL	0	0.00%	1	100.00%	1
Total	1,696	76.74%	514	23.26%	2,210
0325 GOLDEN HILLS					
EARLY VOTE	1,448	78.74%	391	21.26%	1,839
ELECTION DAY	247	62.69%	147	37.31%	394
PROVISIONAL	3	60.00%	2	40.00%	5
Total	1,698	75.87%	540	24.13%	2,238
0336 GREENFIELD PARK					
EARLY VOTE	1,897	77.40%	554	22.60%	2,451
ELECTION DAY	301	63.50%	173	36.50%	474
PROVISIONAL	5	62.50%	3	37.50%	8
Total	2,203	75.11%	730	24.89%	2,933
0342 GROVES					
EARLY VOTE	1,900	80.61%	457	19.39%	2,357
ELECTION DAY	198	59.10%	137	40.90%	335
PROVISIONAL	2	66.67%	1	33.33%	3
Total	2,100	77.92%	595	22.08%	2,695
0344 GUERRERO					
EARLY VOTE	678	74.26%	235	25.74%	913
ELECTION DAY	134	70.90%	55	29.10%	189
PROVISIONAL	0	0.00%	4	100.00%	4
Total	812	73.42%	294	26.58%	1,106
0351 HARMONY PARK					
EARLY VOTE	1,545	78.39%	426	21.61%	1,971
ELECTION DAY	233	63.14%	136	36.86%	369
PROVISIONAL	3	60.00%	2	40.00%	5
Total	1,781	75.95%	564	24.05%	2,345

Precinct	Times Cast	Registered Voters	Undervotes	Overvotes
0353 HARRIS				
EARLY VOTE	403	1,093	74	0
ELECTION DAY	143	1,093	40	0
PROVISIONAL	1	1,093	1	0
Total	547	1,093	115	0
0359 HAWES				
EARLY VOTE	0	0	0	0
ELECTION DAY	0	0	0	0
PROVISIONAL	0	0	0	0
Total	0	0	0	0
0362 HERITAGE				
EARLY VOTE	1,405	3,858	235	0
ELECTION DAY	339	3,858	104	0
PROVISIONAL	1	3,858	0	0
Total	1,745	3,858	339	0
0364 HERMOSA VISTA				
EARLY VOTE	2,373	3,366	332	0
ELECTION DAY	296	3,366	64	0
PROVISIONAL	0	3,366	0	0
Total	2,669	3,366	396	0
0375 HOHOKAM PARK				
EARLY VOTE	1,279	2,924	202	2
ELECTION DAY	274	2,924	50	0
PROVISIONAL	6	2,924	2	0
Total	1,559	2,924	254	2
0394 INDIAN SPRINGS				
EARLY VOTE	1,565	4,298	240	1
ELECTION DAY	394	4,298	85	1
PROVISIONAL	7	4,298	1	0
Total	1,966	4,298	326	2

					11/21/2022 5:
Precinct	YES (NON)		(NON)		Total Votes
0353 HARRIS					
EARLY VOTE	251	76.29%	78	23.71%	329
ELECTION DAY	70	67.96%	33	32.04%	103
PROVISIONAL	0		0		0
Total	321	74.31%	111	25.69%	432
0359 HAWES					
EARLY VOTE	0		0		0
ELECTION DAY	0		0		0
PROVISIONAL	0		0		0
Total	0		0		0
0362 HERITAGE					
EARLY VOTE	911	77.86%	259	22.14%	1,170
ELECTION DAY	162	68.94%	73	31.06%	235
PROVISIONAL	1	100.00%	0	0.00%	1
Total	1,074	76.39%	332	23.61%	1,406
0364 HERMOSA VISTA					
EARLY VOTE	1,637	80.21%	404	19.79%	2,041
ELECTION DAY	156	67.24%	76	32.76%	232
PROVISIONAL	0		0		0
Total	1,793	78.88%	480	21.12%	2,273
0375 HOHOKAM PARK					
EARLY VOTE	801	74.51%	274	25.49%	1,075
ELECTION DAY	156	69.64%	68	30.36%	224
PROVISIONAL	3	75.00%	1	25.00%	4
Total	960	73.68%	343	26.32%	1,303
0394 INDIAN SPRINGS					
EARLY VOTE	1,060	80.06%	264	19.94%	1,324
ELECTION DAY	241	78.25%	67	21.75%	308
PROVISIONAL	5	83.33%	1	16.67%	6
Total	1,306	79.73%	332	20.27%	1,638

Precinct	Times Cast	Registered Voters	Undervotes	Overvotes
0422 KLEINMAN				
EARLY VOTE	1,696	4,823	284	1
ELECTION DAY	427	4,823	109	0
PROVISIONAL	9	4,823	1	0
Total	2,132	4,823	394	1
0438 LAS SENDAS				
EARLY VOTE	2,466	3,609	370	1
ELECTION DAY	322	3,609	68	0
PROVISIONAL	0	3,609	0	0
Total	2,788	3,609	438	1
0444 LEGACY				
EARLY VOTE	1,174	2,196	166	0
ELECTION DAY	219	2,196	58	0
PROVISIONAL	4	2,196	2	0
Total	1,397	2,196	226	0
0445 LEHI				
EARLY VOTE	1,306	2,351	158	0
ELECTION DAY	313	2,351	57	0
PROVISIONAL	3	2,351	0	0
Total	1,622	2,351	215	0
0456 LOBO				
EARLY VOTE	1,721	3,198	253	2
ELECTION DAY	344	3,198	74	0
PROVISIONAL	4	3,198	1	0
Total	2,069	3,198	328	2
0464 LONGBOW				
EARLY VOTE	1,692	2,723	255	0
ELECTION DAY	273	2,723	50	0
PROVISIONAL	1	2,723	0	0
Total	1,966	2,723	305	0

Precinct	YES (NON)		(NON)		Total Votes
0422 KLEINMAN					
EARLY VOTE	1,071	75.90%	340	24.10%	1,411
ELECTION DAY	228	71.70%	90	28.30%	318
PROVISIONAL	5	62.50%	3	37.50%	8
Total	1,304	75.07%	433	24.93%	1,737
0438 LAS SENDAS					
EARLY VOTE	1,710	81.62%	385	18.38%	2,095
ELECTION DAY	164	64.57%	90	35.43%	254
PROVISIONAL	0		0		0
Total	1,874	79.78%	475	20.22%	2,349
0444 LEGACY					
EARLY VOTE	810	80.36%	198	19.64%	1,008
ELECTION DAY	100	62.11%	61	37.89%	161
PROVISIONAL	2	100.00%	0	0.00%	2
Total	912	77.88%	259	22.12%	1,171
0445 LEHI					
EARLY VOTE	855	74.48%	293	25.52%	1,148
ELECTION DAY	150	58.59%	106	41.41%	256
PROVISIONAL	2	66.67%	1	33.33%	3
Total	1,007	71.57%	400	28.43%	1,407
0456 LOBO					
EARLY VOTE	1,179	80.42%	287	19.58%	1,466
ELECTION DAY	184	68.15%	86	31.85%	270
PROVISIONAL	3	100.00%	0	0.00%	3
Total	1,366	78.55%	373	21.45%	1,739
0464 LONGBOW					
EARLY VOTE	1,105	76.90%	332	23.10%	1,437
ELECTION DAY	136	60.99%	87	39.01%	223
PROVISIONAL	1	100.00%	0	0.00%	1
Total	1,242	74.77%	419	25.23%	1,661

Precinct	Times Cast	Registered Voters	Undervotes	Overvotes
0466 LONGMORE				
EARLY VOTE	502	1,442	112	0
ELECTION DAY	163	1,442	42	0
PROVISIONAL	2	1,442	1	0
Total	667	1,442	155	0
0468 LOS ALAMOS				
EARLY VOTE	1,620	2,967	302	0
ELECTION DAY	335	2,967	81	0
PROVISIONAL	3	2,967	1	0
Total	1,958	2,967	384	0
0500 MCAFEE PLACE				
EARLY VOTE	559	1,403	71	0
ELECTION DAY	106	1,403	21	0
PROVISIONAL	2	1,403	1	0
Total	667	1,403	93	0
0510 MESA GRAND				
EARLY VOTE	691	1,386	99	0
ELECTION DAY	165	1,386	30	0
PROVISIONAL	0	1,386	0	0
Total	856	1,386	129	0
0511 MESA LINDA				
EARLY VOTE	1,040	2,736	128	1
ELECTION DAY	254	2,736	49	0
PROVISIONAL	4	2,736	1	0
Total	1,298	2,736	178	1
0512 MESA VISTA				
EARLY VOTE	1,794	3,391	298	0
ELECTION DAY	352	3,391	75	0
PROVISIONAL	5	3,391	2	0
Total	2,151	3,391	375	0

Precinct	YES (NON)		(NON)		Total Votes
0466 LONGMORE					
EARLY VOTE	322	82.56%	68	17.44%	390
ELECTION DAY	81	66.94%	40	33.06%	121
PROVISIONAL	1	100.00%	0	0.00%	1
Total	404	78.91%	108	21.09%	512
0468 LOS ALAMOS					
EARLY VOTE	998	75.72%	320	24.28%	1,318
ELECTION DAY	166	65.35%	88	34.65%	254
PROVISIONAL	2	100.00%	0	0.00%	2
Total	1,166	74.08%	408	25.92%	1,574
0500 MCAFEE PLACE					
EARLY VOTE	369	75.61%	119	24.39%	488
ELECTION DAY	54	63.53%	31	36.47%	85
PROVISIONAL	1	100.00%	0	0.00%	1
Total	424	73.87%	150	26.13%	574
0510 MESA GRAND					
EARLY VOTE	462	78.04%	130	21.96%	592
ELECTION DAY	103	76.30%	32	23.70%	135
PROVISIONAL	0		0		0
Total	565	77.72%	162	22.28%	727
0511 MESA LINDA					
EARLY VOTE	693	76.07%	218	23.93%	911
ELECTION DAY	142	69.27%	63	30.73%	205
PROVISIONAL	3	100.00%	0	0.00%	3
Total	838	74.89%	281	25.11%	1,119
0512 MESA VISTA					
EARLY VOTE	1,154	77.14%	342	22.86%	1,496
ELECTION DAY	182	65.70%	95	34.30%	277
PROVISIONAL	2	66.67%	1	33.33%	3
Total	1,338	75.34%	438	24.66%	1,776

Precinct	Times Cast	Registered Voters	Undervotes	Overvotes
0561 NVP 15				
EARLY VOTE	0	0	0	0
ELECTION DAY	0	0	0	0
PROVISIONAL	0	0	0	0
Total	0	0	0	0
0568 NVP 21				
EARLY VOTE	0	0	0	0
ELECTION DAY	0	0	0	0
PROVISIONAL	0	0	0	0
Total	0	0	0	0
0578 OAK PARK				
EARLY VOTE	356	1,221	65	0
ELECTION DAY	100	1,221	11	0
PROVISIONAL	2	1,221	0	0
Total	458	1,221	76	0
0583 OASIS				
EARLY VOTE	828	1,723	119	0
ELECTION DAY	188	1,723	42	0
PROVISIONAL	2	1,723	0	0
Total	1,018	1,723	161	0
0585 OLD WEST				
EARLY VOTE	1,520	3,271	271	0
ELECTION DAY	348	3,271	108	0
PROVISIONAL	4	3,271	1	0
Total	1,872	3,271	380	0
0597 OVAL				
EARLY VOTE	1,253	2,270	216	0
ELECTION DAY	281	2,270	66	0
PROVISIONAL	2	2,270	1	0
Total	1,536	2,270	283	0

Precinct	YES (NON)		(NON)		Total Votes
0561 NVP 15					
EARLY VOTE	0		0		0
ELECTION DAY	0		0		0
PROVISIONAL	0		0		0
Total	0		0		0
0568 NVP 21					
EARLY VOTE	0		0		0
ELECTION DAY	0		0		0
PROVISIONAL	0		0		0
Total	0		0		0
0578 OAK PARK					
EARLY VOTE	223	76.63%	68	23.37%	291
ELECTION DAY	60	67.42%	29	32.58%	89
PROVISIONAL	2	100.00%	0	0.00%	2
Total	285	74.61%	97	25.39%	382
0583 OASIS					
EARLY VOTE	552	77.86%	157	22.14%	709
ELECTION DAY	99	67.81%	47	32.19%	146
PROVISIONAL	2	100.00%	0	0.00%	2
Total	653	76.20%	204	23.80%	857
0585 OLD WEST					
EARLY VOTE	973	77.90%	276	22.10%	1,249
ELECTION DAY	158	65.83%	82	34.17%	240
PROVISIONAL	2	66.67%	1	33.33%	3
Total	1,133	75.94%	359	24.06%	1,492
0597 OVAL					
EARLY VOTE	805	77.63%	232	22.37%	1,037
ELECTION DAY	148	68.84%	67	31.16%	215
PROVISIONAL	1	100.00%	0	0.00%	1
Total	954	76.14%	299	23.86%	1,253

Precinct	Times Cast	Registered Voters	Undervotes	Overvotes
0598 PAINTED MOUNTAIN				
EARLY VOTE	1,540	2,619	226	0
ELECTION DAY	289	2,619	67	0
PROVISIONAL	5	2,619	1	0
Total	1,834	2,619	294	0
0602 PALM GARDENS				
EARLY VOTE	193	485	20	0
ELECTION DAY	50	485	9	0
PROVISIONAL	2	485	1	0
Total	245	485	30	0
0603 PALM HARBOR				
EARLY VOTE	675	1,612	100	0
ELECTION DAY	155	1,612	27	0
PROVISIONAL	3	1,612	2	0
Total	833	1,612	129	0
0605 PALM SHADOWS				
EARLY VOTE	1,314	2,778	215	1
ELECTION DAY	269	2,778	56	0
PROVISIONAL	5	2,778	1	0
Total	1,588	2,778	272	1
0621 PARKWOOD				
EARLY VOTE	1,206	2,118	244	0
ELECTION DAY	269	2,118	64	0
PROVISIONAL	1	2,118	1	0
Total	1,476	2,118	309	0
0632 PENNY LANE				
EARLY VOTE	458	1,360	75	0
ELECTION DAY	101	1,360	28	0
PROVISIONAL	2	1,360	0	0
Total	561	1,360	103	0

					Total Votes
Precinct	YES (NON)		(NON)		Total
0598 PAINTED MOUNTAIN	, -				
EARLY VOTE	996	75.80%	318	24.20%	1,314
ELECTION DAY	157	70.72%	65	29.28%	222
PROVISIONAL	3	75.00%	1	25.00%	4
Total	1,156	75.06%	384	24.94%	1,540
0602 PALM GARDENS					
EARLY VOTE	128	73.99%	45	26.01%	173
ELECTION DAY	25	60.98%	16	39.02%	41
PROVISIONAL	1	100.00%	0	0.00%	1
Total	154	71.63%	61	28.37%	215
0603 PALM HARBOR					
EARLY VOTE	440	76.52%	135	23.48%	575
ELECTION DAY	82	64.06%	46	35.94%	128
PROVISIONAL	1	100.00%	0	0.00%	1
Total	523	74.29%	181	25.71%	704
0605 PALM SHADOWS					
EARLY VOTE	836	76.14%	262	23.86%	1,098
ELECTION DAY	140	65.73%	73	34.27%	213
PROVISIONAL	4	100.00%	0	0.00%	4
Total	980	74.52%	335	25.48%	1,315
0621 PARKWOOD					
EARLY VOTE	755	78.48%	207	21.52%	962
ELECTION DAY	139	67.80%	66	32.20%	205
PROVISIONAL	0		0		0
Total	894	76.61%	273	23.39%	1,167
0632 PENNY LANE					
EARLY VOTE	292	76.24%	91	23.76%	383
ELECTION DAY	49	67.12%	24	32.88%	73
PROVISIONAL	2	100.00%	0	0.00%	2
Total	343	74.89%	115	25.11%	458

Precinct	Times Cast	Registered Voters	Undervotes	Overvotes
0640 PILGRIM				
EARLY VOTE	2,979	5,837	441	3
ELECTION DAY	560	5,837	124	0
PROVISIONAL	22	5,837	3	0
Total	3,561	5,837	568	3
0656 PORTER				
EARLY VOTE	1,241	2,685	158	1
ELECTION DAY	274	2,685	45	0
PROVISIONAL	8	2,685	4	0
Total	1,523	2,685	207	1
0658 PORTOBELLO				
EARLY VOTE	1,636	2,799	274	0
ELECTION DAY	267	2,799	54	0
PROVISIONAL	3	2,799	1	0
Total	1,906	2,799	329	0
0676 RED MOUNTAIN				
EARLY VOTE	2,418	3,661	318	0
ELECTION DAY	429	3,661	67	0
PROVISIONAL	0	3,661	0	0
Total	2,847	3,661	385	0
0680 REED PARK				
EARLY VOTE	626	1,640	78	0
ELECTION DAY	151	1,640	26	0
PROVISIONAL	4	1,640	0	0
Total	781	1,640	104	0
0683 REGAL				
EARLY VOTE	2,030	2,670	268	0
ELECTION DAY	265	2,670	52	0
PROVISIONAL	1	2,670	1	0
Total	2,296	2,670	321	0

Precinct	YES (NON)		(NON)		Total Votes
0640 PILGRIM					
EARLY VOTE	1,990	78.50%	545	21.50%	2,535
ELECTION DAY	274	62.84%	162	37.16%	436
PROVISIONAL	14	73.68%	5	26.32%	19
Total	2,278	76.19%	712	23.81%	2,990
0656 PORTER					
EARLY VOTE	827	76.43%	255	23.57%	1,082
ELECTION DAY	148	64.63%	81	35.37%	229
PROVISIONAL	3	75.00%	1	25.00%	4
Total	978	74.37%	337	25.63%	1,315
0658 PORTOBELLO					
EARLY VOTE	1,102	80.91%	260	19.09%	1,362
ELECTION DAY	144	67.61%	69	32.39%	213
PROVISIONAL	1	50.00%	1	50.00%	2
Total	1,247	79.07%	330	20.93%	1,577
0676 RED MOUNTAIN					
EARLY VOTE	1,668	79.43%	432	20.57%	2,100
ELECTION DAY	235	64.92%	127	35.08%	362
PROVISIONAL	0		0		0
Total	1,903	77.29%	559	22.71%	2,462
0680 REED PARK					
EARLY VOTE	417	76.09%	131	23.91%	548
ELECTION DAY	79	63.20%	46	36.80%	125
PROVISIONAL	3	75.00%	1	25.00%	4
Total	499	73.71%	178	26.29%	677
0683 REGAL					
EARLY VOTE	1,361	77.24%	401	22.76%	1,762
ELECTION DAY	140	65.73%	73	34.27%	213
PROVISIONAL	0		0		0
Total	1,501	76.00%	474	24.00%	1,975

Precinct	Times Cast	Registered Voters	Undervotes	Overvotes
0695 RIVERVIEW				
EARLY VOTE	1,565	3,426	291	0
ELECTION DAY	345	3,426	71	0
PROVISIONAL	3	3,426	1	0
Total	1,913	3,426	363	0
0697 ROADMASTER				
EARLY VOTE	741	1,496	123	1
ELECTION DAY	194	1,496	43	0
PROVISIONAL	4	1,496	2	0
Total	939	1,496	168	1
0723 SAN MICHELLE				
EARLY VOTE	2,859	5,266	471	0
ELECTION DAY	578	5,266	133	0
PROVISIONAL	5	5,266	2	0
Total	3,442	5,266	606	0
0725 SAN MONTEGO				
EARLY VOTE	147	319	31	0
ELECTION DAY	37	319	5	0
PROVISIONAL	0	319	0	0
Total	184	319	36	0
0752 SHEFFIELD				
EARLY VOTE	252	458	38	0
ELECTION DAY	47	458	10	0
PROVISIONAL	2	458	1	0
Total	301	458	49	0
0792 STRADA				
EARLY VOTE	40	84	4	0
ELECTION DAY	4	84	1	0
PROVISIONAL	0	84	0	0
Total	44	84	5	0

Precinct	YES (NON)		NON)		Total Votes
0695 RIVERVIEW					
EARLY VOTE	980	76.92%	294	23.08%	1,274
ELECTION DAY	182	66.42%	92	33.58%	274
PROVISIONAL	1	50.00%	1	50.00%	2
Total	1,163	75.03%	387	24.97%	1,550
0697 ROADMASTER					
EARLY VOTE	487	78.93%	130	21.07%	617
ELECTION DAY	93	61.59%	58	38.41%	151
PROVISIONAL	2	100.00%	0	0.00%	2
Total	582	75.58%	188	24.42%	770
0723 SAN MICHELLE					
EARLY VOTE	1,887	79.02%	501	20.98%	2,388
ELECTION DAY	306	68.76%	139	31.24%	445
PROVISIONAL	2	66.67%	1	33.33%	3
Total	2,195	77.40%	641	22.60%	2,836
0725 SAN MONTEGO					
EARLY VOTE	80	68.97%	36	31.03%	116
ELECTION DAY	21	65.63%	11	34.38%	32
PROVISIONAL	0		0		0
Total	101	68.24%	47	31.76%	148
0752 SHEFFIELD					
EARLY VOTE	190	88.79%	24	11.21%	214
ELECTION DAY	29	78.38%	8	21.62%	37
PROVISIONAL	0	0.00%	1	100.00%	1
Total	219	86.90%	33	13.10%	252
0792 STRADA	1.0				
EARLY VOTE	27	75.00%	9	25.00%	36
ELECTION DAY	2	66.67%	1	33.33%	3
PROVISIONAL	0	00.0770	0	22.3370	0
Total	29	74.36%	10	25.64%	39

Precinct	Times Cast	Registered Voters	Undervotes	Overvotes
0801 SUN TRAILS				
EARLY VOTE	2,424	4,799	378	2
ELECTION DAY	526	4,799	103	0
PROVISIONAL	10	4,799	0	0
Total	2,960	4,799	481	2
0810 SUNLAND VILLAGE				
EARLY VOTE	3,584	5,782	555	0
ELECTION DAY	566	5,782	90	1
PROVISIONAL	1	5,782	0	0
Total	4,151	5,782	645	1
0833 TIERRA ESTE				
EARLY VOTE	1,168	2,136	162	0
ELECTION DAY	226	2,136	42	1
PROVISIONAL	7	2,136	3	0
Total	1,401	2,136	207	1
0840 TONTO				
EARLY VOTE	2,418	4,376	334	1
ELECTION DAY	554	4,376	121	0
PROVISIONAL	4	4,376	0	0
Total	2,976	4,376	455	1
0848 TRES				
EARLY VOTE	0	0	0	0
ELECTION DAY	0	0	0	0
PROVISIONAL	0	0	0	0
Total	0	0	0	0
0861 USERY PASS				
EARLY VOTE	1,103	1,638	162	1
ELECTION DAY	181	1,638	55	0
PROVISIONAL	2	1,638	0	0
Total	1,286	1,638	217	1

Precinct	YES (NON)		NON)		Total Votes
0801 SUN TRAILS	, 0				
EARLY VOTE	1,559	76.27%	485	23.73%	2,044
ELECTION DAY	255	60.28%	168	39.72%	423
PROVISIONAL	9	90.00%	1	10.00%	10
Total	1,823	73.60%	654	26.40%	2,477
0810 SUNLAND VILLAGE					
EARLY VOTE	2,393	79.00%	636	21.00%	3,029
ELECTION DAY	305	64.21%	170	35.79%	475
PROVISIONAL	0	0.00%	1	100.00%	1
Total	2,698	76.98%	807	23.02%	3,505
0833 TIERRA ESTE					
EARLY VOTE	798	79.32%	208	20.68%	1,006
ELECTION DAY	109	59.56%	74	40.44%	183
PROVISIONAL	3	75.00%	1	25.00%	4
Total	910	76.28%	283	23.72%	1,193
0840 TONTO					
EARLY VOTE	1,602	76.91%	481	23.09%	2,083
ELECTION DAY	262	60.51%	171	39.49%	433
PROVISIONAL	2	50.00%	2	50.00%	4
Total	1,866	74.05%	654	25.95%	2,520
0848 TRES					
EARLY VOTE	0		0		0
ELECTION DAY	0		0		0
PROVISIONAL	0		0		0
Total	0		0		0
0861 USERY PASS					
EARLY VOTE	734	78.09%	206	21.91%	940
ELECTION DAY	77	61.11%	49	38.89%	126
PROVISIONAL	1	50.00%	1	50.00%	2
Total	812	76.03%	256	23.97%	1,068

Precinct	Times Cast	Registered Voters	Undervotes	Overvotes
0863 VALENCIA GROVES				
EARLY VOTE	1,650	3,186	245	0
ELECTION DAY	347	3,186	62	0
PROVISIONAL	0	3,186	0	0
Total	1,997	3,186	307	0
0886 WATER WORKS				
EARLY VOTE	1,871	3,322	293	1
ELECTION DAY	401	3,322	81	0
PROVISIONAL	2	3,322	0	0
Total	2,274	3,322	374	1
0901 WESTWOOD				
EARLY VOTE	1,334	2,811	172	0
ELECTION DAY	291	2,811	53	0
PROVISIONAL	5	2,811	1	0
Total	1,630	2,811	226	0
0909 WIER				
EARLY VOTE	802	1,344	120	0
ELECTION DAY	102	1,344	21	0
PROVISIONAL	1	1,344	0	0
Total	905	1,344	141	0
0916 WILLIAMS FIELD				
EARLY VOTE	1,624	3,032	258	0
ELECTION DAY	350	3,032	66	0
PROVISIONAL	10	3,032	3	0
Total	1,984	3,032	327	0
0927 WOODGLEN				
EARLY VOTE	1,984	3,625	333	0
ELECTION DAY	392	3,625	100	0
PROVISIONAL	5	3,625	1	0
Total	2,381	3,625	434	0
Election Wide - Total	174,444	274,020	28,452	60
County - Total	174,444	274,020	28,452	60

				11/21/2022 5:0
YES (NON)		(NON)		Total Votes
1,087	77.37%	318	22.63%	1,405
170	59.65%	115	40.35%	285
0		0		0
1,257	74.38%	433	25.62%	1,690
1,294	82.05%	283	17.95%	1,577
224	70.00%	96	30.00%	320
2	100.00%	0	0.00%	2
1,520	80.04%	379	19.96%	1,899
936	80.55%	226	19.45%	1,162
178	74.79%	60	25.21%	238
2	50.00%	2	50.00%	4
1,116	79.49%	288	20.51%	1,404
542	79.47%	140	20.53%	682
59	72.84%	22	27.16%	81
1	100.00%	0	0.00%	1
602	78.80%	162	21.20%	764
1,025	75.04%	341	24.96%	1,366
160	56.34%	124	43.66%	284
7	100.00%	0	0.00%	7
1,192	71.94%	465	28.06%	1,657
1,364	82.62%	287	17.38%	1,651
208	71.23%	84	28.77%	292
4	100.00%	0	0.00%	4
1,576	80.95%	371	19.05%	1,947
111,173	76.18%	34,759	23.82%	145,932
111,173	76.18%	34,759	23.82%	145,932
	1,087 170 0 1,257 1,294 224 224 224 224 224 224 224 23 1,200 1,520 1,520 1,116 201 1,025 160 7 1,025 160 7 1,025 160 7 1,192 1,364 208 4 1,364 208	170 59.65% 0 1,257 74.38% 1,257 74.38% 1,254 82.05% 1,224 70.00% 2 100.00% 1,520 80.04% 1,520 80.04% 1,520 80.05% 1,520 80.05% 1,178 74.79% 2 50.00% 1,178 74.79% 2 50.00% 1,116 79.49% 2 50.00% 1,116 79.49% 2 79.47% 3 72.84% 1,010 72.84% 100.00% 78.80% 4 100.00% 1,025 75.04% 1,025 75.04% 1,025 75.04% 1,025 75.04% 1,025 75.04% 1,025 75.04% 1,025 75.04% 1,026 71.94% 1,1,02	Image: select	Image Image Image Image 1,087 77.37% 318 22.63% 170 59.65% 115 40.35% 0 0 0 0 1,257 74.38% 433 25.62% 1,257 74.38% 433 25.62% 1,254 82.05% 283 17.95% 224 70.00% 96 30.00% 2100.00% 0 0.00% 0.00% 1,520 80.04% 379 19.96% 1 100.00% 226 19.45% 936 80.55% 226 19.45% 111 74.79% 600 25.21% 1 79.47% 140 20.53% 1 79.47% 140 20.53% 1 79.47% 140 20.53% 1 100.00% 0 0.00% 602 78.80% 162 21.20% 1 100.00% 0 0.00%

Mesa-QUESTION 2 (Vote for 1)

Precinct	Times Cast	Registered Voters	Undervotes	Overvotes
County				
Election Wide				
0024 APACHE				
EARLY VOTE	1	1	0	0
ELECTION DAY	0	1	0	0
PROVISIONAL	0	1	0	0
Total	1	1	0	0
0026 APACHE WELLS				
EARLY VOTE	3,227	4,868	347	1
ELECTION DAY	440	4,868	76	0
PROVISIONAL	3	4,868	1	0
Total	3,670	4,868	424	1
0028 ARBOLEDA				
EARLY VOTE	2,352	3,971	214	0
ELECTION DAY	450	3,971	63	0
PROVISIONAL	10	3,971	3	0
Total	2,812	3,971	280	0
0038 ASPEN				
EARLY VOTE	143	246	19	0
ELECTION DAY	24	246	4	0
PROVISIONAL	1	246	1	0
Total	168	246	24	0
0042 AUGUSTA RANCH				
EARLY VOTE	1,886	3,659	249	1
ELECTION DAY	379	3,659	56	0
PROVISIONAL	3	3,659	1	0
Total	2,268	3,659	306	1

Precinct	BOND APPROVAL, YES (NON)		BOND APPROVAL, NO	Total Votes	
County					
Election Wide					
0024 APACHE					
EARLY VOTE	0	0.00%	1	100.00%	1
ELECTION DAY	0		0		0
PROVISIONAL	0		0		0
Total	0	0.00%	1	100.00%	1
0026 APACHE WELLS					
EARLY VOTE	2,118	73.57%	761	26.43%	2,879
ELECTION DAY	232	63.74%	132	36.26%	364
PROVISIONAL	1	50.00%	1	50.00%	2
Total	2,351	72.45%	894	27.55%	3,245
0028 ARBOLEDA					
EARLY VOTE	1,395	65.25%	743	34.75%	2,138
ELECTION DAY	226	58.40%	161	41.60%	387
PROVISIONAL	7	100.00%	0	0.00%	7
Total	1,628	64.30%	904	35.70%	2,532
0038 ASPEN					
EARLY VOTE	93	75.00%	31	25.00%	124
ELECTION DAY	16	80.00%	4	20.00%	20
PROVISIONAL	0		0		0
Total	109	75.69%	35	24.31%	144
0042 AUGUSTA RANCH					
EARLY VOTE	1,267	77.44%	369	22.56%	1,636
ELECTION DAY	226	69.97%	97	30.03%	323
PROVISIONAL	2	100.00%	0	0.00%	2
Total	1,495	76.24%	466	23.76%	1,961

Precinct	Times Cast	Registered Voters	Undervotes	Overvotes
0047 AZTEC SPRINGS				
EARLY VOTE	2,413	4,435	309	0
ELECTION DAY	404	4,435	62	0
PROVISIONAL	6	4,435	0	0
Total	2,823	4,435	371	0
0066 BLOOM				
EARLY VOTE	522	1,150	60	0
ELECTION DAY	118	1,150	17	0
PROVISIONAL	3	1,150	1	0
Total	643	1,150	78	0
0081 BUCKLEY				
EARLY VOTE	1,092	2,676	126	3
ELECTION DAY	215	2,676	34	0
PROVISIONAL	1	2,676	0	0
Total	1,308	2,676	160	3
0093 CALYPSO				
EARLY VOTE	1,469	2,048	158	0
ELECTION DAY	166	2,048	31	0
PROVISIONAL	4	2,048	1	0
Total	1,639	2,048	190	0
0099 CANDLELIGHT				
EARLY VOTE	1,901	3,062	201	0
ELECTION DAY	313	3,062	55	1
PROVISIONAL	8	3,062	2	0
Total	2,222	3,062	258	1
0102 CANYON RIM				
EARLY VOTE	1,934	3,586	249	2
ELECTION DAY	385	3,586	65	0
PROVISIONAL	8	3,586	2	0
Total	2,327	3,586	316	2

Precinct	BOND APPROVAL, YES	(NON)	BOND APPROVAL, NO	(NON)	Total Votes
0047 AZTEC SPRINGS					
EARLY VOTE	1,585	75.33%	519	24.67%	2,104
ELECTION DAY	226	66.08%	116	33.92%	342
PROVISIONAL	2	33.33%	4	66.67%	6
Total	1,813	73.94%	639	26.06%	2,452
0066 BLOOM					
EARLY VOTE	315	68.18%	147	31.82%	462
ELECTION DAY	67	66.34%	34	33.66%	101
PROVISIONAL	2	100.00%	0	0.00%	2
Total	384	67.96%	181	32.04%	565
0081 BUCKLEY					
EARLY VOTE	670	69.57%	293	30.43%	963
ELECTION DAY	113	62.43%	68	37.57%	181
PROVISIONAL	1	100.00%	0	0.00%	1
Total	784	68.47%	361	31.53%	1,145
0093 CALYPSO					
EARLY VOTE	1,014	77.35%	297	22.65%	1,311
ELECTION DAY	87	64.44%	48	35.56%	135
PROVISIONAL	3	100.00%	0	0.00%	3
Total	1,104	76.19%	345	23.81%	1,449
0099 CANDLELIGHT					
EARLY VOTE	1,157	68.06%	543	31.94%	1,700
ELECTION DAY	146	56.81%	111	43.19%	257
PROVISIONAL	1	16.67%	5	83.33%	6
Total	1,304	66.43%	659	33.57%	1,963
0102 CANYON RIM					
EARLY VOTE	1,220	72.49%	463	27.51%	1,683
ELECTION DAY	196	61.25%	124	38.75%	320
PROVISIONAL	3	50.00%	3	50.00%	6
Total	1,419	70.63%	590	29.37%	2,009

Precinct	Times Cast	Registered Voters	Undervotes	Overvotes
0111 CARRIAGE LANE				
EARLY VOTE	1,698	3,074	202	2
ELECTION DAY	290	3,074	44	0
PROVISIONAL	2	3,074	0	0
Total	1,990	3,074	246	2
0118 CENTENNIAL				
EARLY VOTE	857	1,967	99	0
ELECTION DAY	219	1,967	34	0
PROVISIONAL	9	1,967	2	0
Total	1,085	1,967	135	0
0133 CITRUS GARDENS				
EARLY VOTE	1,866	3,513	225	1
ELECTION DAY	295	3,513	47	0
PROVISIONAL	3	3,513	1	0
Total	2,164	3,513	273	1
0134 CITRUS GROVES				
EARLY VOTE	2,735	4,715	309	1
ELECTION DAY	469	4,715	70	0
PROVISIONAL	8	4,715	0	0
Total	3,212	4,715	379	1
0140 CLOVER				
EARLY VOTE	496	1,347	54	0
ELECTION DAY	133	1,347	16	0
PROVISIONAL	4	1,347	1	0
Total	633	1,347	71	0
0141 CLOVIS				
EARLY VOTE	450	864	63	0
ELECTION DAY	84	864	15	0
PROVISIONAL	1	864	0	0
Total	535	864	78	0

					11/21/2022 5.0
Precinct	BOND APPROVAL, YES (NON)		BOND APPROVAL, NO	Total Votes	
0111 CARRIAGE LANE					
EARLY VOTE	1,060	70.95%	434	29.05%	1,494
ELECTION DAY	147	59.76%	99	40.24%	246
PROVISIONAL	0	0.00%	2	100.00%	2
Total	1,207	69.29%	535	30.71%	1,742
0118 CENTENNIAL					
EARLY VOTE	531	70.05%	227	29.95%	758
ELECTION DAY	118	63.78%	67	36.22%	185
PROVISIONAL	4	57.14%	3	42.86%	7
Total	653	68.74%	297	31.26%	950
0133 CITRUS GARDENS					
EARLY VOTE	1,224	74.63%	416	25.37%	1,640
ELECTION DAY	155	62.50%	93	37.50%	248
PROVISIONAL	1	50.00%	1	50.00%	2
Total	1,380	73.02%	510	26.98%	1,890
0134 CITRUS GROVES					
EARLY VOTE	1,851	76.33%	574	23.67%	2,425
ELECTION DAY	277	69.42%	122	30.58%	399
PROVISIONAL	3	37.50%	5	62.50%	8
Total	2,131	75.25%	701	24.75%	2,832
0140 CLOVER					
EARLY VOTE	287	64.93%	155	35.07%	442
ELECTION DAY	68	58.12%	49	41.88%	117
PROVISIONAL	1	33.33%	2	66.67%	3
Total	356	63.35%	206	36.65%	562
0141 CLOVIS					
EARLY VOTE	279	72.09%	108	27.91%	387
ELECTION DAY	42	60.87%	27	39.13%	69
PROVISIONAL	0	0.00%	1	100.00%	1
Total	321	70.24%	136	29.76%	457

Precinct	Times Cast	Registered Voters	Undervotes	Overvotes
0145 COLBY				
EARLY VOTE	696	1,058	75	0
ELECTION DAY	96	1,058	16	0
PROVISIONAL	1	1,058	0	0
Total	793	1,058	91	0
0177 COVINA				
EARLY VOTE	1,711	3,121	135	0
ELECTION DAY	369	3,121	55	0
PROVISIONAL	7	3,121	2	0
Total	2,087	3,121	192	0
0185 CRISMON				
EARLY VOTE	2,653	4,647	287	0
ELECTION DAY	554	4,647	85	0
PROVISIONAL	5	4,647	0	0
Total	3,212	4,647	372	0
0186 CROCUS				
EARLY VOTE	1,069	1,800	106	0
ELECTION DAY	173	1,800	26	0
PROVISIONAL	1	1,800	0	0
Total	1,243	1,800	132	0
0195 DALLAS				
EARLY VOTE	150	359	26	0
ELECTION DAY	40	359	7	0
PROVISIONAL	0	359	0	0
Total	190	359	33	0
0205 DENALI				
EARLY VOTE	1,805	3,429	173	0
ELECTION DAY	362	3,429	64	0
PROVISIONAL	2	3,429	1	0
Total	2,169	3,429	238	0

Precinct	BOND APPROVAL, YES (NON)		BOND APPROVAL, NO (NON)		Total Votes
0145 COLBY					
EARLY VOTE	493	79.39%	128	20.61%	621
ELECTION DAY	53	66.25%	27	33.75%	80
PROVISIONAL	1	100.00%	0	0.00%	1
Total	547	77.92%	155	22.08%	702
0177 COVINA					
EARLY VOTE	1,065	67.58%	511	32.42%	1,576
ELECTION DAY	191	60.83%	123	39.17%	314
PROVISIONAL	4	80.00%	1	20.00%	5
Total	1,260	66.49%	635	33.51%	1,895
0185 CRISMON					
EARLY VOTE	1,715	72.49%	651	27.51%	2,366
ELECTION DAY	302	64.39%	167	35.61%	469
PROVISIONAL	4	80.00%	1	20.00%	5
Total	2,021	71.16%	819	28.84%	2,840
0186 CROCUS					
EARLY VOTE	679	70.51%	284	29.49%	963
ELECTION DAY	80	54.42%	67	45.58%	147
PROVISIONAL	1	100.00%	0	0.00%	1
Total	760	68.41%	351	31.59%	1,111
0195 DALLAS					
EARLY VOTE	90	72.58%	34	27.42%	124
ELECTION DAY	20	60.61%	13	39.39%	33
PROVISIONAL	0		0		0
Total	110	70.06%	47	29.94%	157
0205 DENALI					
EARLY VOTE	1,131	69.30%	501	30.70%	1,632
ELECTION DAY	163	54.70%	135	45.30%	298
PROVISIONAL	1	100.00%	0	0.00%	1
Total	1,295	67.06%	636	32.94%	1,931

Precinct	Times Cast	Registered Voters	Undervotes	Overvotes
0211 DESERT HAVEN				
EARLY VOTE	2,107	3,744	205	0
ELECTION DAY	386	3,744	59	0
PROVISIONAL	0	3,744	0	0
Total	2,493	3,744	264	0
0230 DOBSON RANCH				
EARLY VOTE	2,870	4,696	366	0
ELECTION DAY	458	4,696	71	0
PROVISIONAL	3	4,696	0	0
Total	3,331	4,696	437	0
0241 DUKE				
EARLY VOTE	1,456	2,750	180	0
ELECTION DAY	213	2,750	28	0
PROVISIONAL	10	2,750	3	0
Total	1,679	2,750	211	0
0248 EASTMARK				
EARLY VOTE	2,006	3,333	189	1
ELECTION DAY	377	3,333	44	0
PROVISIONAL	4	3,333	1	0
Total	2,387	3,333	234	1
0249 EASTRIDGE				
EARLY VOTE	1,547	3,213	212	0
ELECTION DAY	319	3,213	50	0
PROVISIONAL	4	3,213	3	0
Total	1,870	3,213	265	0
0257 ELLSWORTH PARK				
EARLY VOTE	855	2,313	119	1
ELECTION DAY	184	2,313	33	1
PROVISIONAL	5	2,313	1	0
Total	1,044	2,313	153	2

					11/21/2022 5.0
Precinct	BOND APPROVAL, YES	(NON)	BOND APPROVAL, NO	(NON)	Total Votes
0211 DESERT HAVEN					
EARLY VOTE	1,352	71.08%	550	28.92%	1,902
ELECTION DAY	216	66.06%	111	33.94%	327
PROVISIONAL	0		0		0
Total	1,568	70.35%	661	29.65%	2,229
0230 DOBSON RANCH					
EARLY VOTE	1,853	74.00%	651	26.00%	2,504
ELECTION DAY	251	64.86%	136	35.14%	387
PROVISIONAL	3	100.00%	0	0.00%	3
Total	2,107	72.81%	787	27.19%	2,894
0241 DUKE					
EARLY VOTE	935	73.28%	341	26.72%	1,276
ELECTION DAY	120	64.86%	65	35.14%	185
PROVISIONAL	5	71.43%	2	28.57%	7
Total	1,060	72.21%	408	27.79%	1,468
0248 EASTMARK					
EARLY VOTE	1,284	70.70%	532	29.30%	1,816
ELECTION DAY	227	68.17%	106	31.83%	333
PROVISIONAL	1	33.33%	2	66.67%	3
Total	1,512	70.26%	640	29.74%	2,152
0249 EASTRIDGE					
EARLY VOTE	946	70.86%	389	29.14%	1,335
ELECTION DAY	150	55.76%	119	44.24%	269
PROVISIONAL	0	0.00%	1	100.00%	1
Total	1,096	68.29%	509	31.71%	1,605
0257 ELLSWORTH PARK					
EARLY VOTE	443	60.27%	292	39.73%	735
ELECTION DAY	92	61.33%	58	38.67%	150
PROVISIONAL	3	75.00%	1	25.00%	4
Total	538	60.52%	351	39.48%	889

Precinct	Times Cast	Registered Voters	Undervotes	Overvotes
0262 ENCLAVE				
EARLY VOTE	2,963	3,895	255	0
ELECTION DAY	249	3,895	31	0
PROVISIONAL	3	3,895	1	0
Total	3,215	3,895	287	0
0263 ENID PARK				
EARLY VOTE	1,986	3,358	235	0
ELECTION DAY	364	3,358	64	0
PROVISIONAL	3	3,358	1	0
Total	2,353	3,358	300	0
0264 ENTZ				
EARLY VOTE	1,870	3,154	233	1
ELECTION DAY	367	3,154	55	0
PROVISIONAL	1	3,154	0	0
Total	2,238	3,154	288	1
0265 ESCALADE				
EARLY VOTE	560	871	40	0
ELECTION DAY	101	871	12	0
PROVISIONAL	1	871	0	0
Total	662	871	52	0
0268 ESCONDIDO				
EARLY VOTE	838	1,716	104	1
ELECTION DAY	179	1,716	41	0
PROVISIONAL	6	1,716	3	0
Total	1,023	1,716	148	1
0270 ESQUIRE				
EARLY VOTE	1,576	4,262	163	0
ELECTION DAY	378	4,262	73	0
PROVISIONAL	8	4,262	1	0
Total	1,962	4,262	237	0

Precinct	BOND APPROVAL, YES (NON)		BOND APPROVAL, NO	Total Votes	
0262 ENCLAVE					
EARLY VOTE	2,014	74.37%	694	25.63%	2,708
ELECTION DAY	124	56.88%	94	43.12%	218
PROVISIONAL	2	100.00%	0	0.00%	2
Total	2,140	73.09%	788	26.91%	2,928
0263 ENID PARK					
EARLY VOTE	1,254	71.62%	497	28.38%	1,751
ELECTION DAY	179	59.67%	121	40.33%	300
PROVISIONAL	1	50.00%	1	50.00%	2
Total	1,434	69.85%	619	30.15%	2,053
0264 ENTZ					
EARLY VOTE	1,044	63.81%	592	36.19%	1,636
ELECTION DAY	183	58.65%	129	41.35%	312
PROVISIONAL	1	100.00%	0	0.00%	1
Total	1,228	63.01%	721	36.99%	1,949
0265 ESCALADE					
EARLY VOTE	370	71.15%	150	28.85%	520
ELECTION DAY	54	60.67%	35	39.33%	89
PROVISIONAL	1	100.00%	0	0.00%	1
Total	425	69.67%	185	30.33%	610
0268 ESCONDIDO					
EARLY VOTE	531	72.44%	202	27.56%	733
ELECTION DAY	92	66.67%	46	33.33%	138
PROVISIONAL	2	66.67%	1	33.33%	3
Total	625	71.51%	249	28.49%	874
0270 ESQUIRE					
EARLY VOTE	991	70.13%	422	29.87%	1,413
ELECTION DAY	192	62.95%	113	37.05%	305
PROVISIONAL	3	42.86%	4	57.14%	7
Total	1,186	68.75%	539	31.25%	1,725

Precinct	Times Cast	Registered Voters	Undervotes	Overvotes
0277 FAIRWAY				
EARLY VOTE	971	2,009	110	0
ELECTION DAY	210	2,009	33	0
PROVISIONAL	2	2,009	1	0
Total	1,183	2,009	144	0
0279 FALCON HILL				
EARLY VOTE	1,300	2,399	136	1
ELECTION DAY	272	2,399	51	1
PROVISIONAL	1	2,399	0	0
Total	1,573	2,399	187	2
0280 FENIMORE				
EARLY VOTE	2,490	4,218	264	0
ELECTION DAY	549	4,218	108	0
PROVISIONAL	4	4,218	1	0
Total	3,043	4,218	373	0
0295 FREMONT				
EARLY VOTE	1,559	2,708	195	1
ELECTION DAY	292	2,708	63	0
PROVISIONAL	2	2,708	2	0
Total	1,853	2,708	260	1
0303 GARY				
EARLY VOTE	1,660	2,640	192	1
ELECTION DAY	252	2,640	47	0
PROVISIONAL	1	2,640	0	0
Total	1,913	2,640	239	1
0307 GENE AUTRY				
EARLY VOTE	1,730	2,916	190	0
ELECTION DAY	354	2,916	57	0
PROVISIONAL	5	2,916	1	0
Total	2,089	2,916	248	0

					11/21/2022 5.0
Precinct	BOND APPROVAL, YES (NON)		BOND APPROVAL, NO (NON)		Total Votes
0277 FAIRWAY					
EARLY VOTE	576	66.90%	285	33.10%	861
ELECTION DAY	104	58.76%	73	41.24%	177
PROVISIONAL	0	0.00%	1	100.00%	1
Total	680	65.45%	359	34.55%	1,039
0279 FALCON HILL					
EARLY VOTE	753	64.75%	410	35.25%	1,163
ELECTION DAY	130	59.09%	90	40.91%	220
PROVISIONAL	1	100.00%	0	0.00%	1
Total	884	63.87%	500	36.13%	1,384
0280 FENIMORE					
EARLY VOTE	1,478	66.40%	748	33.60%	2,226
ELECTION DAY	254	57.60%	187	42.40%	441
PROVISIONAL	1	33.33%	2	66.67%	3
Total	1,733	64.91%	937	35.09%	2,670
0295 FREMONT					
EARLY VOTE	948	69.55%	415	30.45%	1,363
ELECTION DAY	143	62.45%	86	37.55%	229
PROVISIONAL	0		0		0
Total	1,091	68.53%	501	31.47%	1,592
0303 GARY					
EARLY VOTE	1,076	73.35%	391	26.65%	1,467
ELECTION DAY	134	65.37%	71	34.63%	205
PROVISIONAL	1	100.00%	0	0.00%	1
Total	1,211	72.38%	462	27.62%	1,673
0307 GENE AUTRY					
EARLY VOTE	1,014	65.84%	526	34.16%	1,540
ELECTION DAY	155	52.19%	142	47.81%	297
PROVISIONAL	3	75.00%	1	25.00%	4
Total	1,172	63.66%	669	36.34%	1,841

Precinct	Times Cast	Registered Voters	Undervotes	Overvotes
0321 GLENVIEW				
EARLY VOTE	2,206	3,568	225	1
ELECTION DAY	381	3,568	65	0
PROVISIONAL	6	3,568	3	0
Total	2,593	3,568	293	1
0325 GOLDEN HILLS				
EARLY VOTE	2,199	5,116	283	1
ELECTION DAY	492	5,116	90	0
PROVISIONAL	7	5,116	1	0
Total	2,698	5,116	374	1
0336 GREENFIELD PARK				
EARLY VOTE	2,923	5,487	367	0
ELECTION DAY	593	5,487	96	1
PROVISIONAL	11	5,487	4	0
Total	3,527	5,487	467	1
0342 GROVES				
EARLY VOTE	2,768	4,628	322	0
ELECTION DAY	435	4,628	84	1
PROVISIONAL	3	4,628	0	0
Total	3,206	4,628	406	1
0344 GUERRERO				
EARLY VOTE	1,112	3,425	140	0
ELECTION DAY	246	3,425	39	0
PROVISIONAL	6	3,425	1	0
Total	1,364	3,425	180	0
0351 HARMONY PARK				
EARLY VOTE	2,312	4,392	256	0
ELECTION DAY	473	4,392	77	0
PROVISIONAL	6	4,392	1	0
Total	2,791	4,392	334	0

					11,21,2022 31
Precinct	BOND APPROVAL, YES (NON)		BOND APPROVAL, NO	Total Votes	
0321 GLENVIEW					
EARLY VOTE	1,372	69.29%	608	30.71%	1,980
ELECTION DAY	175	55.38%	141	44.62%	316
PROVISIONAL	1	33.33%	2	66.67%	3
Total	1,548	67.33%	751	32.67%	2,299
0325 GOLDEN HILLS					
EARLY VOTE	1,387	72.43%	528	27.57%	1,915
ELECTION DAY	250	62.19%	152	37.81%	402
PROVISIONAL	3	50.00%	3	50.00%	6
Total	1,640	70.60%	683	29.40%	2,323
0336 GREENFIELD PARK					
EARLY VOTE	1,765	69.05%	791	30.95%	2,556
ELECTION DAY	274	55.24%	222	44.76%	496
PROVISIONAL	6	85.71%	1	14.29%	7
Total	2,045	66.85%	1,014	33.15%	3,059
0342 GROVES					
EARLY VOTE	1,706	69.75%	740	30.25%	2,446
ELECTION DAY	205	58.57%	145	41.43%	350
PROVISIONAL	2	66.67%	1	33.33%	3
Total	1,913	68.35%	886	31.65%	2,799
0344 GUERRERO					
EARLY VOTE	661	68.00%	311	32.00%	972
ELECTION DAY	132	63.77%	75	36.23%	207
PROVISIONAL	0	0.00%	5	100.00%	5
Total	793	66.98%	391	33.02%	1,184
0351 HARMONY PARK					
EARLY VOTE	1,408	68.48%	648	31.52%	2,056
ELECTION DAY	246	62.12%	150	37.88%	396
PROVISIONAL	2	40.00%	3	60.00%	5
Total	1,656	67.40%	801	32.60%	2,457

Precinct	Times Cast	Registered Voters	Undervotes	Overvotes
0353 HARRIS				
EARLY VOTE	403	1,093	54	0
ELECTION DAY	143	1,093	30	0
PROVISIONAL	1	1,093	0	0
Total	547	1,093	84	0
0359 HAWES				
EARLY VOTE	0	0	0	0
ELECTION DAY	0	0	0	0
PROVISIONAL	0	0	0	0
Total	0	0	0	0
0362 HERITAGE				
EARLY VOTE	1,405	3,858	167	0
ELECTION DAY	339	3,858	73	0
PROVISIONAL	1	3,858	1	0
Total	1,745	3,858	241	0
0364 HERMOSA VISTA				
EARLY VOTE	2,373	3,366	256	0
ELECTION DAY	296	3,366	48	0
PROVISIONAL	0	3,366	0	0
Total	2,669	3,366	304	0
0375 HOHOKAM PARK				
EARLY VOTE	1,279	2,924	158	0
ELECTION DAY	274	2,924	42	0
PROVISIONAL	6	2,924	0	0
Total	1,559	2,924	200	0
0394 INDIAN SPRINGS				
EARLY VOTE	1,565	4,298	183	1
ELECTION DAY	394	4,298	67	0
PROVISIONAL	7	4,298	2	0
Total	1,966	4,298	252	1

Precinct	BOND APPROVAL, YES (NON)		BOND APPROVAL, NO	Total Votes	
0353 HARRIS					
EARLY VOTE	229	65.62%	120	34.38%	349
ELECTION DAY	69	61.06%	44	38.94%	113
PROVISIONAL	1	100.00%	0	0.00%	1
Total	299	64.58%	164	35.42%	463
0359 HAWES					
EARLY VOTE	0		0		0
ELECTION DAY	0		0		0
PROVISIONAL	0		0		0
Total	0		0		0
0362 HERITAGE					
EARLY VOTE	885	71.49%	353	28.51%	1,238
ELECTION DAY	170	63.91%	96	36.09%	266
PROVISIONAL	0		0		0
Total	1,055	70.15%	449	29.85%	1,504
0364 HERMOSA VISTA					
EARLY VOTE	1,514	71.52%	603	28.48%	2,117
ELECTION DAY	142	57.26%	106	42.74%	248
PROVISIONAL	0		0		0
Total	1,656	70.02%	709	29.98%	2,365
0375 HOHOKAM PARK					
EARLY VOTE	732	65.30%	389	34.70%	1,121
ELECTION DAY	138	59.48%	94	40.52%	232
PROVISIONAL	5	83.33%	1	16.67%	6
Total	875	64.39%	484	35.61%	1,359
0394 INDIAN SPRINGS					
EARLY VOTE	972	70.38%	409	29.62%	1,381
ELECTION DAY	218	66.67%	109	33.33%	327
PROVISIONAL	4	80.00%	1	20.00%	5
Total	1,194	69.70%	519	30.30%	1,713

Precinct	Times Cast	Registered Voters	Undervotes	Overvotes
0422 KLEINMAN				
EARLY VOTE	1,696	4,823	209	2
ELECTION DAY	427	4,823	63	0
PROVISIONAL	9	4,823	1	0
Total	2,132	4,823	273	2
0438 LAS SENDAS				
EARLY VOTE	2,466	3,609	271	2
ELECTION DAY	322	3,609	54	0
PROVISIONAL	0	3,609	0	0
Total	2,788	3,609	325	2
0444 LEGACY				
EARLY VOTE	1,174	2,196	123	0
ELECTION DAY	219	2,196	39	0
PROVISIONAL	4	2,196	0	0
Total	1,397	2,196	162	0
0445 LEHI				
EARLY VOTE	1,306	2,351	138	1
ELECTION DAY	313	2,351	48	0
PROVISIONAL	3	2,351	0	0
Total	1,622	2,351	186	1
0456 LOBO				
EARLY VOTE	1,721	3,198	210	0
ELECTION DAY	344	3,198	56	0
PROVISIONAL	4	3,198	1	0
Total	2,069	3,198	267	0
0464 LONGBOW				
EARLY VOTE	1,692	2,723	184	1
ELECTION DAY	273	2,723	37	1
PROVISIONAL	1	2,723	0	0
Total	1,966	2,723	221	2

Precinct	BOND APPROVAL, YES	(NON)	BOND APPROVAL, NO		Total Votes
0422 KLEINMAN					
EARLY VOTE	991	66.73%	494	33.27%	1,485
ELECTION DAY	247	67.86%	117	32.14%	364
PROVISIONAL	7	87.50%	1	12.50%	8
Total	1,245	67.04%	612	32.96%	1,857
0438 LAS SENDAS					
EARLY VOTE	1,545	70.45%	648	29.55%	2,193
ELECTION DAY	169	63.06%	99	36.94%	268
PROVISIONAL	0		0		0
Total	1,714	69.65%	747	30.35%	2,461
0444 LEGACY					
EARLY VOTE	742	70.60%	309	29.40%	1,051
ELECTION DAY	116	64.44%	64	35.56%	180
PROVISIONAL	4	100.00%	0	0.00%	4
Total	862	69.80%	373	30.20%	1,235
0445 LEHI					
EARLY VOTE	762	65.30%	405	34.70%	1,167
ELECTION DAY	136	51.32%	129	48.68%	265
PROVISIONAL	1	33.33%	2	66.67%	3
Total	899	62.65%	536	37.35%	1,435
0456 LOBO					
EARLY VOTE	1,108	73.33%	403	26.67%	1,511
ELECTION DAY	192	66.67%	96	33.33%	288
PROVISIONAL	1	33.33%	2	66.67%	3
Total	1,301	72.20%	501	27.80%	1,802
0464 LONGBOW					
EARLY VOTE	994	65.96%	513	34.04%	1,507
ELECTION DAY	134	57.02%	101	42.98%	235
PROVISIONAL	1	100.00%	0	0.00%	1
Total	1,129	64.77%	614	35.23%	1,743

Precinct	Times Cast	Registered Voters	Undervotes	Overvotes
0466 LONGMORE				
EARLY VOTE	502	1,442	69	0
ELECTION DAY	163	1,442	26	0
PROVISIONAL	2	1,442	1	0
Total	667	1,442	96	0
0468 LOS ALAMOS				
EARLY VOTE	1,620	2,967	180	0
ELECTION DAY	335	2,967	41	0
PROVISIONAL	3	2,967	1	0
Total	1,958	2,967	222	0
0500 MCAFEE PLACE				
EARLY VOTE	559	1,403	54	0
ELECTION DAY	106	1,403	15	0
PROVISIONAL	2	1,403	1	0
Total	667	1,403	70	0
0510 MESA GRAND				
EARLY VOTE	691	1,386	77	0
ELECTION DAY	165	1,386	25	0
PROVISIONAL	0	1,386	0	0
Total	856	1,386	102	0
0511 MESA LINDA				
EARLY VOTE	1,040	2,736	105	0
ELECTION DAY	254	2,736	38	0
PROVISIONAL	4	2,736	1	0
Total	1,298	2,736	144	0
0512 MESA VISTA				
EARLY VOTE	1,794	3,391	221	1
ELECTION DAY	352	3,391	54	0
PROVISIONAL	5	3,391	1	0
Total	2,151	3,391	276	1

Precinct	BOND APPROVAL, YES	(NON)	BOND APPROVAL, NO	(NON)	Total Votes
0466 LONGMORE					
EARLY VOTE	309	71.36%	124	28.64%	433
ELECTION DAY	87	63.50%	50	36.50%	137
PROVISIONAL	0	0.00%	1	100.00%	1
Total	396	69.35%	175	30.65%	571
0468 LOS ALAMOS					
EARLY VOTE	958	66.53%	482	33.47%	1,440
ELECTION DAY	171	58.16%	123	41.84%	294
PROVISIONAL	0	0.00%	2	100.00%	2
Total	1,129	65.03%	607	34.97%	1,736
0500 MCAFEE PLACE					
EARLY VOTE	316	62.57%	189	37.43%	505
ELECTION DAY	54	59.34%	37	40.66%	91
PROVISIONAL	1	100.00%	0	0.00%	1
Total	371	62.14%	226	37.86%	597
0510 MESA GRAND					
EARLY VOTE	411	66.94%	203	33.06%	614
ELECTION DAY	95	67.86%	45	32.14%	140
PROVISIONAL	0		0		0
Total	506	67.11%	248	32.89%	754
0511 MESA LINDA					
EARLY VOTE	623	66.63%	312	33.37%	935
ELECTION DAY	140	64.81%	76	35.19%	216
PROVISIONAL	2	66.67%	1	33.33%	3
Total	765	66.29%	389	33.71%	1,154
0512 MESA VISTA					
EARLY VOTE	1,057	67.24%	515	32.76%	1,572
ELECTION DAY	182	61.07%	116	38.93%	298
PROVISIONAL	2	50.00%	2	50.00%	4
Total	1,241	66.22%	633	33.78%	1,874

Precinct	Times Cast	Registered Voters	Undervotes	Overvotes
0561 NVP 15				
EARLY VOTE	0	0	0	0
ELECTION DAY	0	0	0	0
PROVISIONAL	0	0	0	0
Total	0	0	0	0
0568 NVP 21				
EARLY VOTE	0	0	0	0
ELECTION DAY	0	0	0	0
PROVISIONAL	0	0	0	0
Total	0	0	0	0
0578 OAK PARK				
EARLY VOTE	356	1,221	51	0
ELECTION DAY	100	1,221	7	0
PROVISIONAL	2	1,221	0	0
Total	458	1,221	58	0
0583 OASIS				
EARLY VOTE	828	1,723	92	0
ELECTION DAY	188	1,723	34	0
PROVISIONAL	2	1,723	0	0
Total	1,018	1,723	126	0
0585 OLD WEST				
EARLY VOTE	1,520	3,271	155	1
ELECTION DAY	348	3,271	56	0
PROVISIONAL	4	3,271	1	0
Total	1,872	3,271	212	1
0597 OVAL	, -			
EARLY VOTE	1,253	2,270	136	0
ELECTION DAY	281	2,270	40	0
PROVISIONAL	2	2,270	1	0
Total	1,536	2,270	177	0

					11/21/2022 5.0
Precinct	BOND APPROVAL, YES (NON)		BOND APPROVAL, NO	Total Votes	
0561 NVP 15					
EARLY VOTE	0		0		0
ELECTION DAY	0		0		0
PROVISIONAL	0		0		0
Total	0		0		0
0568 NVP 21					
EARLY VOTE	0		0		0
ELECTION DAY	0		0		0
PROVISIONAL	0		0		0
Total	0		0		0
0578 OAK PARK					
EARLY VOTE	199	65.25%	106	34.75%	305
ELECTION DAY	55	59.14%	38	40.86%	93
PROVISIONAL	2	100.00%	0	0.00%	2
Total	256	64.00%	144	36.00%	400
0583 OASIS					
EARLY VOTE	511	69.43%	225	30.57%	736
ELECTION DAY	103	66.88%	51	33.12%	154
PROVISIONAL	2	100.00%	0	0.00%	2
Total	616	69.06%	276	30.94%	892
0585 OLD WEST					
EARLY VOTE	926	67.89%	438	32.11%	1,364
ELECTION DAY	198	67.81%	94	32.19%	292
PROVISIONAL	2	66.67%	1	33.33%	3
Total	1,126	67.87%	533	32.13%	1,659
0597 OVAL					
EARLY VOTE	838	75.02%	279	24.98%	1,117
ELECTION DAY	169	70.12%	72	29.88%	241
PROVISIONAL	1	100.00%	0	0.00%	1
Total	1,008	74.17%	351	25.83%	1,359

Precinct	Times Cast	Registered Voters	Undervotes	Overvotes
0598 PAINTED MOUNTAIN				
EARLY VOTE	1,540	2,619	177	1
ELECTION DAY	289	2,619	53	0
PROVISIONAL	5	2,619	1	0
Total	1,834	2,619	231	1
0602 PALM GARDENS				
EARLY VOTE	193	485	19	0
ELECTION DAY	50	485	7	0
PROVISIONAL	2	485	1	0
Total	245	485	27	0
0603 PALM HARBOR				
EARLY VOTE	675	1,612	76	1
ELECTION DAY	155	1,612	23	0
PROVISIONAL	3	1,612	2	0
Total	833	1,612	101	1
0605 PALM SHADOWS				
EARLY VOTE	1,314	2,778	167	2
ELECTION DAY	269	2,778	41	0
PROVISIONAL	5	2,778	1	0
Total	1,588	2,778	209	2
0621 PARKWOOD				
EARLY VOTE	1,206	2,118	171	0
ELECTION DAY	269	2,118	44	0
PROVISIONAL	1	2,118	1	0
Total	1,476	2,118	216	0
0632 PENNY LANE	,	,		
EARLY VOTE	458	1,360	54	0
ELECTION DAY	101	1,360	23	0
PROVISIONAL	2	1,360	0	0
Total	561	1,360	77	0

					11/21/2022 5.
Precinct	BOND APPROVAL, YES (NON)		BOND APPROVAL, NO (NON)		Total Votes
0598 PAINTED MOUNTAIN					
EARLY VOTE	942	69.16%	420	30.84%	1,362
ELECTION DAY	152	64.41%	84	35.59%	236
PROVISIONAL	3	75.00%	1	25.00%	4
Total	1,097	68.48%	505	31.52%	1,602
0602 PALM GARDENS					
EARLY VOTE	104	59.77%	70	40.23%	174
ELECTION DAY	30	69.77%	13	30.23%	43
PROVISIONAL	0	0.00%	1	100.00%	1
Total	134	61.47%	84	38.53%	218
0603 PALM HARBOR					
EARLY VOTE	394	65.89%	204	34.11%	598
ELECTION DAY	69	52.27%	63	47.73%	132
PROVISIONAL	1	100.00%	0	0.00%	1
Total	464	63.47%	267	36.53%	731
0605 PALM SHADOWS					
EARLY VOTE	837	73.10%	308	26.90%	1,145
ELECTION DAY	152	66.67%	76	33.33%	228
PROVISIONAL	4	100.00%	0	0.00%	4
Total	993	72.11%	384	27.89%	1,377
0621 PARKWOOD					
EARLY VOTE	716	69.18%	319	30.82%	1,035
ELECTION DAY	149	66.22%	76	33.78%	225
PROVISIONAL	0		0		0
Total	865	68.65%	395	31.35%	1,260
0632 PENNY LANE					
EARLY VOTE	275	68.07%	129	31.93%	404
ELECTION DAY	50	64.10%	28	35.90%	78
PROVISIONAL	1	50.00%	1	50.00%	2
Total	326	67.36%	158	32.64%	484

Precinct	Times Cast	Registered Voters	Undervotes	Overvotes
0640 PILGRIM				
EARLY VOTE	2,979	5,837	348	2
ELECTION DAY	560	5,837	106	0
PROVISIONAL	22	5,837	2	0
Total	3,561	5,837	456	2
0656 PORTER				
EARLY VOTE	1,241	2,685	109	0
ELECTION DAY	274	2,685	40	0
PROVISIONAL	8	2,685	4	0
Total	1,523	2,685	153	0
0658 PORTOBELLO				
EARLY VOTE	1,636	2,799	204	0
ELECTION DAY	267	2,799	47	0
PROVISIONAL	3	2,799	1	0
Total	1,906	2,799	252	0
0676 RED MOUNTAIN				
EARLY VOTE	2,418	3,661	230	0
ELECTION DAY	429	3,661	55	0
PROVISIONAL	0	3,661	0	0
Total	2,847	3,661	285	0
0680 REED PARK				
EARLY VOTE	626	1,640	61	0
ELECTION DAY	151	1,640	21	0
PROVISIONAL	4	1,640	0	0
Total	781	1,640	82	0
0683 REGAL				
EARLY VOTE	2,030	2,670	182	1
ELECTION DAY	265	2,670	36	0
PROVISIONAL	1	2,670	1	0
Total	2,296	2,670	219	1

Precinct	BOND APPROVAL, YES (NON)		BOND APPROVAL, NO	Total Votes	
0640 PILGRIM					
EARLY VOTE	1,931	73.45%	698	26.55%	2,629
ELECTION DAY	295	64.98%	159	35.02%	454
PROVISIONAL	10	50.00%	10	50.00%	20
Total	2,236	72.06%	867	27.94%	3,103
0656 PORTER					
EARLY VOTE	733	64.75%	399	35.25%	1,132
ELECTION DAY	115	49.15%	119	50.85%	234
PROVISIONAL	4	100.00%	0	0.00%	4
Total	852	62.19%	518	37.81%	1,370
0658 PORTOBELLO					
EARLY VOTE	1,111	77.58%	321	22.42%	1,432
ELECTION DAY	153	69.55%	67	30.45%	220
PROVISIONAL	2	100.00%	0	0.00%	2
Total	1,266	76.54%	388	23.46%	1,654
0676 RED MOUNTAIN					
EARLY VOTE	1,560	71.30%	628	28.70%	2,188
ELECTION DAY	237	63.37%	137	36.63%	374
PROVISIONAL	0		0		0
Total	1,797	70.14%	765	29.86%	2,562
0680 REED PARK					
EARLY VOTE	389	68.85%	176	31.15%	565
ELECTION DAY	76	58.46%	54	41.54%	130
PROVISIONAL	4	100.00%	0	0.00%	4
Total	469	67.10%	230	32.90%	699
0683 REGAL					
EARLY VOTE	1,310	70.93%	537	29.07%	1,847
ELECTION DAY	144	62.88%	85	37.12%	229
PROVISIONAL	0		0		0
Total	1,454	70.04%	622	29.96%	2,076

Precinct	Times Cast	Registered Voters	Undervotes	Overvotes
0695 RIVERVIEW				
EARLY VOTE	1,565	3,426	224	0
ELECTION DAY	345	3,426	58	0
PROVISIONAL	3	3,426	1	0
Total	1,913	3,426	283	0
0697 ROADMASTER				
EARLY VOTE	741	1,496	81	0
ELECTION DAY	194	1,496	30	0
PROVISIONAL	4	1,496	1	0
Total	939	1,496	112	0
0723 SAN MICHELLE				
EARLY VOTE	2,859	5,266	364	0
ELECTION DAY	578	5,266	103	0
PROVISIONAL	5	5,266	2	0
Total	3,442	5,266	469	0
0725 SAN MONTEGO				
EARLY VOTE	147	319	21	0
ELECTION DAY	37	319	5	0
PROVISIONAL	0	319	0	0
Total	184	319	26	0
0752 SHEFFIELD				
EARLY VOTE	252	458	28	0
ELECTION DAY	47	458	6	0
PROVISIONAL	2	458	1	0
Total	301	458	35	0
0792 STRADA				
EARLY VOTE	40	84	4	0
ELECTION DAY	4	84	0	0
PROVISIONAL	0	84	0	0
Total	44	84	4	0

					11/21/2022 5.0
Precinct	BOND APPROVAL, YES (NON)		BOND APPROVAL, NO	Total Votes	
0695 RIVERVIEW					
EARLY VOTE	934	69.65%	407	30.35%	1,341
ELECTION DAY	184	64.11%	103	35.89%	287
PROVISIONAL	1	50.00%	1	50.00%	2
Total	1,119	68.65%	511	31.35%	1,630
0697 ROADMASTER					
EARLY VOTE	460	69.70%	200	30.30%	660
ELECTION DAY	112	68.29%	52	31.71%	164
PROVISIONAL	3	100.00%	0	0.00%	3
Total	575	69.53%	252	30.47%	827
0723 SAN MICHELLE					
EARLY VOTE	1,822	73.03%	673	26.97%	2,495
ELECTION DAY	322	67.79%	153	32.21%	475
PROVISIONAL	1	33.33%	2	66.67%	3
Total	2,145	72.15%	828	27.85%	2,973
0725 SAN MONTEGO					
EARLY VOTE	87	69.05%	39	30.95%	126
ELECTION DAY	15	46.88%	17	53.13%	32
PROVISIONAL	0		0		0
Total	102	64.56%	56	35.44%	158
0752 SHEFFIELD					
EARLY VOTE	162	72.32%	62	27.68%	224
ELECTION DAY	34	82.93%	7	17.07%	41
PROVISIONAL	1	100.00%	0	0.00%	1
Total	197	74.06%	69	25.94%	266
0792 STRADA					
EARLY VOTE	24	66.67%	12	33.33%	36
ELECTION DAY	2	50.00%	2	50.00%	4
PROVISIONAL	0		0		0
Total	26	65.00%	14	35.00%	40

Precinct	Times Cast	Registered Voters	Undervotes	Overvotes
0801 SUN TRAILS				
EARLY VOTE	2,424	4,799	278	2
ELECTION DAY	526	4,799	84	0
PROVISIONAL	10	4,799	0	0
Total	2,960	4,799	362	2
0810 SUNLAND VILLAGE				
EARLY VOTE	3,584	5,782	427	0
ELECTION DAY	566	5,782	64	0
PROVISIONAL	1	5,782	0	0
Total	4,151	5,782	491	0
0833 TIERRA ESTE				
EARLY VOTE	1,168	2,136	130	0
ELECTION DAY	226	2,136	34	0
PROVISIONAL	7	2,136	3	0
Total	1,401	2,136	167	0
0840 TONTO				
EARLY VOTE	2,418	4,376	251	1
ELECTION DAY	554	4,376	98	0
PROVISIONAL	4	4,376	0	0
Total	2,976	4,376	349	1
0848 TRES				
EARLY VOTE	0	0	0	0
ELECTION DAY	0	0	0	0
PROVISIONAL	0	0	0	0
Total	0	0	0	0
0861 USERY PASS				
EARLY VOTE	1,103	1,638	122	0
ELECTION DAY	181	1,638	44	0
PROVISIONAL	2	1,638	0	0
Total	1,286	1,638	166	0

					11/21/2022 5.0
Precinct	BOND APPROVAL, YES	(NON)	BOND APPROVAL, NO	(NON)	Total Votes
0801 SUN TRAILS					
EARLY VOTE	1,495	69.73%	649	30.27%	2,144
ELECTION DAY	257	58.14%	185	41.86%	442
PROVISIONAL	8	80.00%	2	20.00%	10
Total	1,760	67.80%	836	32.20%	2,596
0810 SUNLAND VILLAGE					
EARLY VOTE	2,299	72.82%	858	27.18%	3,157
ELECTION DAY	293	58.37%	209	41.63%	502
PROVISIONAL	0	0.00%	1	100.00%	1
Total	2,592	70.82%	1,068	29.18%	3,660
0833 TIERRA ESTE					
EARLY VOTE	740	71.29%	298	28.71%	1,038
ELECTION DAY	106	55.21%	86	44.79%	192
PROVISIONAL	1	25.00%	3	75.00%	4
Total	847	68.64%	387	31.36%	1,234
0840 TONTO					
EARLY VOTE	1,518	70.08%	648	29.92%	2,166
ELECTION DAY	272	59.65%	184	40.35%	456
PROVISIONAL	1	25.00%	3	75.00%	4
Total	1,791	68.20%	835	31.80%	2,626
0848 TRES					
EARLY VOTE	0		0		0
ELECTION DAY	0		0		0
PROVISIONAL	0		0		0
Total	0		0		0
0861 USERY PASS					
EARLY VOTE	718	73.19%	263	26.81%	981
ELECTION DAY	78	56.93%	59	43.07%	137
PROVISIONAL	1	50.00%	1	50.00%	2
Total	797	71.16%	323	28.84%	1,120

Precinct	Times Cast	Registered Voters	Undervotes	Overvotes
0863 VALENCIA GROVES				
EARLY VOTE	1,650	3,186	193	1
ELECTION DAY	347	3,186	53	0
PROVISIONAL	0	3,186	0	0
Total	1,997	3,186	246	1
0886 WATER WORKS				
EARLY VOTE	1,871	3,322	222	0
ELECTION DAY	401	3,322	60	0
PROVISIONAL	2	3,322	0	0
Total	2,274	3,322	282	0
0901 WESTWOOD				
EARLY VOTE	1,334	2,811	124	0
ELECTION DAY	291	2,811	37	0
PROVISIONAL	5	2,811	1	0
Total	1,630	2,811	162	0
0909 WIER				
EARLY VOTE	802	1,344	75	0
ELECTION DAY	102	1,344	18	0
PROVISIONAL	1	1,344	0	0
Total	905	1,344	93	0
0916 WILLIAMS FIELD				
EARLY VOTE	1,624	3,032	196	0
ELECTION DAY	350	3,032	52	1
PROVISIONAL	10	3,032	3	0
Total	1,984	3,032	251	1
0927 WOODGLEN				
EARLY VOTE	1,984	3,625	272	2
ELECTION DAY	392	3,625	85	1
PROVISIONAL	5	3,625	1	0
Total	2,381	3,625	358	3
Election Wide - Total	174,444	274,020	21,190	50
County - Total	174,444	274,020	21,190	50

					11/21/2022 5:0
Precinct	BOND APPROVAL, YES (NON)		BOND APPROVAL, NO (NON)		Total Votes
0863 VALENCIA GROVES					
EARLY VOTE	988	67.86%	468	32.14%	1,456
ELECTION DAY	164	55.78%	130	44.22%	294
PROVISIONAL	0		0		0
Total	1,152	65.83%	598	34.17%	1,750
0886 WATER WORKS					
EARLY VOTE	1,180	71.56%	469	28.44%	1,649
ELECTION DAY	237	69.50%	104	30.50%	341
PROVISIONAL	2	100.00%	0	0.00%	2
Total	1,419	71.23%	573	28.77%	1,992
0901 WESTWOOD					
EARLY VOTE	880	72.73%	330	27.27%	1,210
ELECTION DAY	180	70.87%	74	29.13%	254
PROVISIONAL	3	75.00%	1	25.00%	4
Total	1,063	72.41%	405	27.59%	1,468
0909 WIER					
EARLY VOTE	562	77.30%	165	22.70%	727
ELECTION DAY	60	71.43%	24	28.57%	84
PROVISIONAL	1	100.00%	0	0.00%	1
Total	623	76.72%	189	23.28%	812
0916 WILLIAMS FIELD					
EARLY VOTE	937	65.62%	491	34.38%	1,428
ELECTION DAY	167	56.23%	130	43.77%	297
PROVISIONAL	6	85.71%	1	14.29%	7
Total	1,110	64.09%	622	35.91%	1,732
0927 WOODGLEN					
EARLY VOTE	1,243	72.69%	467	27.31%	1,710
ELECTION DAY	201	65.69%	105	34.31%	306
PROVISIONAL	4	100.00%	0	0.00%	4
Total	1,448	71.68%	572	28.32%	2,020
Election Wide - Total	106,079	69.24%	47,125	30.76%	153,204
County - Total	106,079	69.24%	47,125	30.76%	153,204

Mesa-PROPOSITION 476 (Vote for 1)

Precinct	Times Cast	Registered Voters	Undervotes	Overvotes
County				
Election Wide				
0024 APACHE				
EARLY VOTE	1	1	0	0
ELECTION DAY	0	1	0	0
PROVISIONAL	0	1	0	0
Total	1	1	0	0
0026 APACHE WELLS				
EARLY VOTE	3,227	4,868	508	2
ELECTION DAY	440	4,868	107	2
PROVISIONAL	3	4,868	2	0
Total	3,670	4,868	617	4
0028 ARBOLEDA				
EARLY VOTE	2,352	3,971	340	1
ELECTION DAY	450	3,971	77	0
PROVISIONAL	10	3,971	4	0
Total	2,812	3,971	421	1
0038 ASPEN				
EARLY VOTE	143	246	23	0
ELECTION DAY	24	246	7	0
PROVISIONAL	1	246	1	0
Total	168	246	31	0
0042 AUGUSTA RANCH				
EARLY VOTE	1,886	3,659	311	0
ELECTION DAY	379	3,659	81	0
PROVISIONAL	3	3,659	1	0
Total	2,268	3,659	393	0

Precinct	YES (NON)		(NON)		Total Votes
County					
Election Wide					
0024 APACHE					
EARLY VOTE	0	0.00%	1	100.00%	1
ELECTION DAY	0		0		0
PROVISIONAL	0		0		0
Total	0	0.00%	1	100.00%	1
0026 APACHE WELLS					
EARLY VOTE	1,858	68.38%	859	31.62%	2,717
ELECTION DAY	162	48.94%	169	51.06%	331
PROVISIONAL	0	0.00%	1	100.00%	1
Total	2,020	66.25%	1,029	33.75%	3,049
0028 ARBOLEDA					
EARLY VOTE	1,295	64.40%	716	35.60%	2,011
ELECTION DAY	158	42.36%	215	57.64%	373
PROVISIONAL	6	100.00%	0	0.00%	6
Total	1,459	61.05%	931	38.95%	2,390
0038 ASPEN					
EARLY VOTE	83	69.17%	37	30.83%	120
ELECTION DAY	13	76.47%	4	23.53%	17
PROVISIONAL	0		0		0
Total	96	70.07%	41	29.93%	137
0042 AUGUSTA RANCH					
EARLY VOTE	1,117	70.92%	458	29.08%	1,575
ELECTION DAY	177	59.40%	121	40.60%	298
PROVISIONAL	2	100.00%	0	0.00%	2
Total	1,296	69.12%	579	30.88%	1,875

	ast	pa	otes	es
Precinct	Times Cast	Registered Voters	Undervotes	Overvotes
0047 AZTEC SPRINGS				
EARLY VOTE	2,413	4,435	414	5
ELECTION DAY	404	4,435	80	0
PROVISIONAL	6	4,435	1	0
Total	2,823	4,435	495	5
0066 BLOOM				
EARLY VOTE	522	1,150	65	0
ELECTION DAY	118	1,150	23	0
PROVISIONAL	3	1,150	1	0
Total	643	1,150	89	0
0081 BUCKLEY				
EARLY VOTE	1,092	2,676	167	1
ELECTION DAY	215	2,676	46	0
PROVISIONAL	1	2,676	0	0
Total	1,308	2,676	213	1
0093 CALYPSO				
EARLY VOTE	1,469	2,048	216	1
ELECTION DAY	166	2,048	35	0
PROVISIONAL	4	2,048	1	0
Total	1,639	2,048	252	1
0099 CANDLELIGHT				
EARLY VOTE	1,901	3,062	281	0
ELECTION DAY	313	3,062	61	0
PROVISIONAL	8	3,062	1	1
Total	2,222	3,062	343	1
0102 CANYON RIM				
EARLY VOTE	1,934	3,586	320	0
ELECTION DAY	385	3,586	92	0
PROVISIONAL	8	3,586	3	0
Total	2,327	3,586	415	0

Precinct	YES (NON)		(NON)		Total Votes
0047 AZTEC SPRINGS					
EARLY VOTE	1,379	69.16%	615	30.84%	1,994
ELECTION DAY	184	56.79%	140	43.21%	324
PROVISIONAL	2	40.00%	3	60.00%	5
Total	1,565	67.37%	758	32.63%	2,323
0066 BLOOM					
EARLY VOTE	296	64.77%	161	35.23%	457
ELECTION DAY	49	51.58%	46	48.42%	95
PROVISIONAL	1	50.00%	1	50.00%	2
Total	346	62.45%	208	37.55%	554
0081 BUCKLEY					
EARLY VOTE	647	70.02%	277	29.98%	924
ELECTION DAY	104	61.54%	65	38.46%	169
PROVISIONAL	1	100.00%	0	0.00%	1
Total	752	68.74%	342	31.26%	1,094
0093 CALYPSO					
EARLY VOTE	899	71.81%	353	28.19%	1,252
ELECTION DAY	70	53.44%	61	46.56%	131
PROVISIONAL	3	100.00%	0	0.00%	3
Total	972	70.13%	414	29.87%	1,386
0099 CANDLELIGHT					
EARLY VOTE	1,091	67.35%	529	32.65%	1,620
ELECTION DAY	111	44.05%	141	55.95%	252
PROVISIONAL	3	50.00%	3	50.00%	6
Total	1,205	64.16%	673	35.84%	1,878
0102 CANYON RIM					
EARLY VOTE	1,112	68.90%	502	31.10%	1,614
ELECTION DAY	159	54.27%	134	45.73%	293
PROVISIONAL	4	80.00%	1	20.00%	5
Total	1,275	66.68%	637	33.32%	1,912

Precinct	Times Cast	Registered Voters	Undervotes	Overvotes
0111 CARRIAGE LANE				
EARLY VOTE	1,698	3,074	263	0
ELECTION DAY	290	3,074	65	1
PROVISIONAL	2	3,074	0	0
Total	1,990	3,074	328	1
0118 CENTENNIAL				
EARLY VOTE	857	1,967	149	1
ELECTION DAY	219	1,967	52	0
PROVISIONAL	9	1,967	3	0
Total	1,085	1,967	204	1
0133 CITRUS GARDENS				
EARLY VOTE	1,866	3,513	320	2
ELECTION DAY	295	3,513	59	0
PROVISIONAL	3	3,513	1	0
Total	2,164	3,513	380	2
0134 CITRUS GROVES				
EARLY VOTE	2,735	4,715	426	2
ELECTION DAY	469	4,715	91	0
PROVISIONAL	8	4,715	1	0
Total	3,212	4,715	518	2
0140 CLOVER				
EARLY VOTE	496	1,347	79	0
ELECTION DAY	133	1,347	26	0
PROVISIONAL	4	1,347	1	0
Total	633	1,347	106	0
0141 CLOVIS				
EARLY VOTE	450	864	77	0
ELECTION DAY	84	864	22	0
PROVISIONAL	1	864	0	0
Total	535	864	99	0

Precinct	YES (NON)		NON)		Total Votes
0111 CARRIAGE LANE					
EARLY VOTE	989	68.92%	446	31.08%	1,435
ELECTION DAY	130	58.04%	94	41.96%	224
PROVISIONAL	1	50.00%	1	50.00%	2
Total	1,120	67.43%	541	32.57%	1,661
0118 CENTENNIAL					
EARLY VOTE	481	68.03%	226	31.97%	707
ELECTION DAY	92	55.09%	75	44.91%	167
PROVISIONAL	4	66.67%	2	33.33%	6
Total	577	65.57%	303	34.43%	880
0133 CITRUS GARDENS					
EARLY VOTE	1,099	71.18%	445	28.82%	1,544
ELECTION DAY	141	59.75%	95	40.25%	236
PROVISIONAL	2	100.00%	0	0.00%	2
Total	1,242	69.70%	540	30.30%	1,782
0134 CITRUS GROVES					
EARLY VOTE	1,608	69.70%	699	30.30%	2,307
ELECTION DAY	240	63.49%	138	36.51%	378
PROVISIONAL	5	71.43%	2	28.57%	7
Total	1,853	68.83%	839	31.17%	2,692
0140 CLOVER					
EARLY VOTE	276	66.19%	141	33.81%	417
ELECTION DAY	53	49.53%	54	50.47%	107
PROVISIONAL	2	66.67%	1	33.33%	3
Total	331	62.81%	196	37.19%	527
0141 CLOVIS					
EARLY VOTE	240	64.34%	133	35.66%	373
ELECTION DAY	31	50.00%	31	50.00%	62
PROVISIONAL	0	0.00%	1	100.00%	1
Total	271	62.16%	165	37.84%	436

Precinct	Times Cast	Registered Voters	Undervotes	Overvotes
0145 COLBY				
EARLY VOTE	696	1,058	118	0
ELECTION DAY	96	1,058	23	0
PROVISIONAL	1	1,058	0	0
Total	793	1,058	141	0
0177 COVINA				
EARLY VOTE	1,711	3,121	221	0
ELECTION DAY	369	3,121	74	0
PROVISIONAL	7	3,121	1	0
Total	2,087	3,121	296	0
0185 CRISMON				
EARLY VOTE	2,653	4,647	396	2
ELECTION DAY	554	4,647	118	1
PROVISIONAL	5	4,647	1	0
Total	3,212	4,647	515	3
0186 CROCUS				
EARLY VOTE	1,069	1,800	147	3
ELECTION DAY	173	1,800	31	0
PROVISIONAL	1	1,800	1	0
Total	1,243	1,800	179	3
0195 DALLAS				
EARLY VOTE	150	359	32	0
ELECTION DAY	40	359	10	0
PROVISIONAL	0	359	0	0
Total	190	359	42	0
0205 DENALI				
EARLY VOTE	1,805	3,429	238	0
ELECTION DAY	362	3,429	88	0
PROVISIONAL	2	3,429	1	0
Total	2,169	3,429	327	0

Precinct	YES (NON)		ON (NON)		Total Votes
0145 COLBY					
EARLY VOTE	427	73.88%	151	26.12%	578
ELECTION DAY	46	63.01%	27	36.99%	73
PROVISIONAL	1	100.00%	0	0.00%	1
Total	474	72.70%	178	27.30%	652
0177 COVINA					
EARLY VOTE	932	62.55%	558	37.45%	1,490
ELECTION DAY	143	48.47%	152	51.53%	295
PROVISIONAL	3	50.00%	3	50.00%	6
Total	1,078	60.19%	713	39.81%	1,791
0185 CRISMON					
EARLY VOTE	1,585	70.29%	670	29.71%	2,255
ELECTION DAY	256	58.85%	179	41.15%	435
PROVISIONAL	2	50.00%	2	50.00%	4
Total	1,843	68.41%	851	31.59%	2,694
0186 CROCUS					
EARLY VOTE	633	68.88%	286	31.12%	919
ELECTION DAY	72	50.70%	70	49.30%	142
PROVISIONAL	0		0		0
Total	705	66.45%	356	33.55%	1,061
0195 DALLAS					
EARLY VOTE	76	64.41%	42	35.59%	118
ELECTION DAY	14	46.67%	16	53.33%	30
PROVISIONAL	0		0		0
Total	90	60.81%	58	39.19%	148
0205 DENALI					
EARLY VOTE	1,065	67.96%	502	32.04%	1,567
ELECTION DAY	137	50.00%	137	50.00%	274
PROVISIONAL	1	100.00%	0	0.00%	1
Total	1,203	65.31%	639	34.69%	1,842

Precinct	Times Cast	Registered Voters	Undervotes	Overvotes
0211 DESERT HAVEN				
EARLY VOTE	2,107	3,744	346	2
ELECTION DAY	386	3,744	95	0
PROVISIONAL	0	3,744	0	0
Total	2,493	3,744	441	2
0230 DOBSON RANCH				
EARLY VOTE	2,870	4,696	498	0
ELECTION DAY	458	4,696	112	0
PROVISIONAL	3	4,696	0	0
Total	3,331	4,696	610	0
0241 DUKE				
EARLY VOTE	1,456	2,750	267	0
ELECTION DAY	213	2,750	43	0
PROVISIONAL	10	2,750	2	0
Total	1,679	2,750	312	0
0248 EASTMARK				
EARLY VOTE	2,006	3,333	329	0
ELECTION DAY	377	3,333	77	0
PROVISIONAL	4	3,333	1	0
Total	2,387	3,333	407	0
0249 EASTRIDGE				
EARLY VOTE	1,547	3,213	257	1
ELECTION DAY	319	3,213	61	0
PROVISIONAL	4	3,213	3	0
Total	1,870	3,213	321	1
0257 ELLSWORTH PARK				
EARLY VOTE	855	2,313	132	1
ELECTION DAY	184	2,313	39	0
PROVISIONAL	5	2,313	3	0
Total	1,044	2,313	174	1

Precinct	YES (NON)		NON)		Total Votes
0211 DESERT HAVEN					
EARLY VOTE	1,216	69.13%	543	30.87%	1,759
ELECTION DAY	139	47.77%	152	52.23%	291
PROVISIONAL	0		0		0
Total	1,355	66.10%	695	33.90%	2,050
0230 DOBSON RANCH					
EARLY VOTE	1,708	72.01%	664	27.99%	2,372
ELECTION DAY	190	54.91%	156	45.09%	346
PROVISIONAL	0	0.00%	3	100.00%	3
Total	1,898	69.75%	823	30.25%	2,721
0241 DUKE					
EARLY VOTE	869	73.09%	320	26.91%	1,189
ELECTION DAY	101	59.41%	69	40.59%	170
PROVISIONAL	6	75.00%	2	25.00%	8
Total	976	71.40%	391	28.60%	1,367
0248 EASTMARK					
EARLY VOTE	1,165	69.47%	512	30.53%	1,677
ELECTION DAY	173	57.67%	127	42.33%	300
PROVISIONAL	0	0.00%	3	100.00%	3
Total	1,338	67.58%	642	32.42%	1,980
0249 EASTRIDGE					
EARLY VOTE	857	66.49%	432	33.51%	1,289
ELECTION DAY	123	47.67%	135	52.33%	258
PROVISIONAL	0	0.00%	1	100.00%	1
Total	980	63.31%	568	36.69%	1,548
0257 ELLSWORTH PARK					
EARLY VOTE	452	62.60%	270	37.40%	722
ELECTION DAY	84	57.93%	61	42.07%	145
PROVISIONAL	1	50.00%	1	50.00%	2
Total	537	61.80%	332	38.20%	869

Precinct	Times Cast	Registered Voters	Undervotes	Overvotes
0262 ENCLAVE				
EARLY VOTE	2,963	3,895	377	1
ELECTION DAY	249	3,895	46	0
PROVISIONAL	3	3,895	1	0
Total	3,215	3,895	424	1
0263 ENID PARK				
EARLY VOTE	1,986	3,358	333	1
ELECTION DAY	364	3,358	87	0
PROVISIONAL	3	3,358	1	0
Total	2,353	3,358	421	1
0264 ENTZ				
EARLY VOTE	1,870	3,154	323	0
ELECTION DAY	367	3,154	80	1
PROVISIONAL	1	3,154	0	0
Total	2,238	3,154	403	1
0265 ESCALADE				
EARLY VOTE	560	871	78	0
ELECTION DAY	101	871	22	0
PROVISIONAL	1	871	0	0
Total	662	871	100	0
0268 ESCONDIDO				
EARLY VOTE	838	1,716	133	0
ELECTION DAY	179	1,716	57	0
PROVISIONAL	6	1,716	3	0
Total	1,023	1,716	193	0
0270 ESQUIRE				
EARLY VOTE	1,576	4,262	216	0
ELECTION DAY	378	4,262	95	1
PROVISIONAL	8	4,262	1	0
Total	1,962	4,262	312	1

Precinct	YES (NON)		NON)		Total Votes
0262 ENCLAVE					
EARLY VOTE	1,785	69.05%	800	30.95%	2,585
ELECTION DAY	101	49.75%	102	50.25%	203
PROVISIONAL	0	0.00%	2	100.00%	2
Total	1,886	67.60%	904	32.40%	2,790
0263 ENID PARK					
EARLY VOTE	1,139	68.95%	513	31.05%	1,652
ELECTION DAY	148	53.43%	129	46.57%	277
PROVISIONAL	1	50.00%	1	50.00%	2
Total	1,288	66.70%	643	33.30%	1,931
0264 ENTZ					
EARLY VOTE	983	63.54%	564	36.46%	1,547
ELECTION DAY	150	52.45%	136	47.55%	286
PROVISIONAL	0	0.00%	1	100.00%	1
Total	1,133	61.78%	701	38.22%	1,834
0265 ESCALADE					
EARLY VOTE	337	69.92%	145	30.08%	482
ELECTION DAY	41	51.90%	38	48.10%	79
PROVISIONAL	1	100.00%	0	0.00%	1
Total	379	67.44%	183	32.56%	562
0268 ESCONDIDO					
EARLY VOTE	496	70.35%	209	29.65%	705
ELECTION DAY	66	54.10%	56	45.90%	122
PROVISIONAL	2	66.67%	1	33.33%	3
Total	564	67.95%	266	32.05%	830
0270 ESQUIRE					
EARLY VOTE	975	71.69%	385	28.31%	1,360
ELECTION DAY	188	66.67%	94	33.33%	282
PROVISIONAL	6	85.71%	1	14.29%	7
Total	1,169	70.89%	480	29.11%	1,649

Precinct	Times Cast	Registered Voters	Undervotes	Overvotes
0277 FAIRWAY				
EARLY VOTE	971	2,009	154	0
ELECTION DAY	210	2,009	48	0
PROVISIONAL	2	2,009	1	0
Total	1,183	2,009	203	0
0279 FALCON HILL				
EARLY VOTE	1,300	2,399	209	1
ELECTION DAY	272	2,399	75	1
PROVISIONAL	1	2,399	0	0
Total	1,573	2,399	284	2
0280 FENIMORE				
EARLY VOTE	2,490	4,218	353	2
ELECTION DAY	549	4,218	133	0
PROVISIONAL	4	4,218	1	0
Total	3,043	4,218	487	2
0295 FREMONT				
EARLY VOTE	1,559	2,708	267	1
ELECTION DAY	292	2,708	68	0
PROVISIONAL	2	2,708	2	0
Total	1,853	2,708	337	1
0303 GARY				
EARLY VOTE	1,660	2,640	278	0
ELECTION DAY	252	2,640	55	0
PROVISIONAL	1	2,640	0	0
Total	1,913	2,640	333	0
0307 GENE AUTRY				
EARLY VOTE	1,730	2,916	253	0
ELECTION DAY	354	2,916	73	0
PROVISIONAL	5	2,916	1	0
Total	2,089	2,916	327	0

Precinct	YES (NON)		NON)		Total Votes
0277 FAIRWAY					
EARLY VOTE	572	70.01%	245	29.99%	817
ELECTION DAY	98	60.49%	64	39.51%	162
PROVISIONAL	1	100.00%	0	0.00%	1
Total	671	68.47%	309	31.53%	980
0279 FALCON HILL					
EARLY VOTE	697	63.94%	393	36.06%	1,090
ELECTION DAY	112	57.14%	84	42.86%	196
PROVISIONAL	1	100.00%	0	0.00%	1
Total	810	62.94%	477	37.06%	1,287
0280 FENIMORE					
EARLY VOTE	1,339	62.72%	796	37.28%	2,135
ELECTION DAY	232	55.77%	184	44.23%	416
PROVISIONAL	2	66.67%	1	33.33%	3
Total	1,573	61.59%	981	38.41%	2,554
0295 FREMONT					
EARLY VOTE	874	67.70%	417	32.30%	1,291
ELECTION DAY	117	52.23%	107	47.77%	224
PROVISIONAL	0		0		0
Total	991	65.41%	524	34.59%	1,515
0303 GARY					
EARLY VOTE	959	69.39%	423	30.61%	1,382
ELECTION DAY	100	50.76%	97	49.24%	197
PROVISIONAL	0	0.00%	1	100.00%	1
Total	1,059	67.03%	521	32.97%	1,580
0307 GENE AUTRY					
EARLY VOTE	957	64.79%	520	35.21%	1,477
ELECTION DAY	118	41.99%	163	58.01%	281
PROVISIONAL	2	50.00%	2	50.00%	4
Total	1,077	61.12%	685	38.88%	1,762

Precinct	Times Cast	Registered Voters	Undervotes	Overvotes
0321 GLENVIEW				
EARLY VOTE	2,206	3,568	321	2
ELECTION DAY	381	3,568	75	0
PROVISIONAL	6	3,568	5	0
Total	2,593	3,568	401	2
0325 GOLDEN HILLS				
EARLY VOTE	2,199	5,116	364	0
ELECTION DAY	492	5,116	100	0
PROVISIONAL	7	5,116	2	0
Total	2,698	5,116	466	0
0336 GREENFIELD PARK				
EARLY VOTE	2,923	5,487	514	2
ELECTION DAY	593	5,487	125	0
PROVISIONAL	11	5,487	2	0
Total	3,527	5,487	641	2
0342 GROVES				
EARLY VOTE	2,768	4,628	461	1
ELECTION DAY	435	4,628	95	0
PROVISIONAL	3	4,628	0	0
Total	3,206	4,628	556	1
0344 GUERRERO				
EARLY VOTE	1,112	3,425	164	0
ELECTION DAY	246	3,425	53	0
PROVISIONAL	6	3,425	1	0
Total	1,364	3,425	218	0
0351 HARMONY PARK				
EARLY VOTE	2,312	4,392	354	2
ELECTION DAY	473	4,392	111	0
PROVISIONAL	6	4,392	2	0
Total	2,791	4,392	467	2

Precinct	YES (NON)		NON)		Total Votes
0321 GLENVIEW					
EARLY VOTE	1,213	64.42%	670	35.58%	1,883
ELECTION DAY	131	42.81%	175	57.19%	306
PROVISIONAL	1	100.00%	0	0.00%	1
Total	1,345	61.42%	845	38.58%	2,190
0325 GOLDEN HILLS					
EARLY VOTE	1,271	69.26%	564	30.74%	1,835
ELECTION DAY	218	55.61%	174	44.39%	392
PROVISIONAL	3	60.00%	2	40.00%	5
Total	1,492	66.85%	740	33.15%	2,232
0336 GREENFIELD PARK					
EARLY VOTE	1,602	66.56%	805	33.44%	2,407
ELECTION DAY	246	52.56%	222	47.44%	468
PROVISIONAL	7	77.78%	2	22.22%	9
Total	1,855	64.32%	1,029	35.68%	2,884
0342 GROVES					
EARLY VOTE	1,501	65.09%	805	34.91%	2,306
ELECTION DAY	170	50.00%	170	50.00%	340
PROVISIONAL	1	33.33%	2	66.67%	3
Total	1,672	63.12%	977	36.88%	2,649
0344 GUERRERO					
EARLY VOTE	660	69.62%	288	30.38%	948
ELECTION DAY	115	59.59%	78	40.41%	193
PROVISIONAL	2	40.00%	3	60.00%	5
Total	777	67.80%	369	32.20%	1,146
0351 HARMONY PARK					
EARLY VOTE	1,306	66.77%	650	33.23%	1,956
ELECTION DAY	221	61.05%	141	38.95%	362
PROVISIONAL	0	0.00%	4	100.00%	4
Total	1,527	65.76%	795	34.24%	2,322

	ast	pa	otes	es
Precinct	Times Cast	Registered Voters	Undervotes	Overvotes
0353 HARRIS	F	⊻ >		0
EARLY VOTE	403	1,093	80	1
ELECTION DAY	143	1,093	42	0
PROVISIONAL	1	1,093	1	0
Total	547	1,093	123	1
0359 HAWES		.,		
EARLY VOTE	0	0	0	0
ELECTION DAY	0	0	0	0
PROVISIONAL	0	0	0	0
Total	0	0	0	0
0362 HERITAGE				
EARLY VOTE	1,405	3,858	217	0
ELECTION DAY	339	3,858	86	0
PROVISIONAL	1	3,858	1	0
Total	1,745	3,858	304	0
0364 HERMOSA VISTA				
EARLY VOTE	2,373	3,366	344	1
ELECTION DAY	296	3,366	63	0
PROVISIONAL	0	3,366	0	0
Total	2,669	3,366	407	1
0375 HOHOKAM PARK				
EARLY VOTE	1,279	2,924	197	0
ELECTION DAY	274	2,924	57	0
PROVISIONAL	6	2,924	1	0
Total	1,559	2,924	255	0
0394 INDIAN SPRINGS				
EARLY VOTE	1,565	4,298	257	0
ELECTION DAY	394	4,298	86	0
PROVISIONAL	7	4,298	1	0
Total	1,966	4,298	344	0

Precinct	YES (NON)		NON)	Total Votes	
0353 HARRIS					
EARLY VOTE	223	69.25%	99	30.75%	322
ELECTION DAY	55	54.46%	46	45.54%	101
PROVISIONAL	0		0		0
Total	278	65.72%	145	34.28%	423
0359 HAWES					
EARLY VOTE	0		0		0
ELECTION DAY	0		0		0
PROVISIONAL	0		0		0
Total	0		0		0
0362 HERITAGE					
EARLY VOTE	847	71.30%	341	28.70%	1,188
ELECTION DAY	152	60.08%	101	39.92%	253
PROVISIONAL	0		0		0
Total	999	69.33%	442	30.67%	1,441
0364 HERMOSA VISTA					
EARLY VOTE	1,351	66.62%	677	33.38%	2,028
ELECTION DAY	117	50.21%	116	49.79%	233
PROVISIONAL	0		0		0
Total	1,468	64.93%	793	35.07%	2,261
0375 HOHOKAM PARK					
EARLY VOTE	731	67.56%	351	32.44%	1,082
ELECTION DAY	127	58.53%	90	41.47%	217
PROVISIONAL	3	60.00%	2	40.00%	5
Total	861	66.03%	443	33.97%	1,304
0394 INDIAN SPRINGS					
EARLY VOTE	975	74.54%	333	25.46%	1,308
ELECTION DAY	195	63.31%	113	36.69%	308
PROVISIONAL	2	33.33%	4	66.67%	6
Total	1,172	72.26%	450	27.74%	1,622

	Times Cast	Registered Voters	Undervotes	Overvotes
Precinct	Time	Regi	Unde	Over
0422 KLEINMAN				
EARLY VOTE	1,696	4,823	265	1
ELECTION DAY	427	4,823	84	0
PROVISIONAL	9	4,823	1	0
Total	2,132	4,823	350	1
0438 LAS SENDAS				
EARLY VOTE	2,466	3,609	416	0
ELECTION DAY	322	3,609	76	1
PROVISIONAL	0	3,609	0	0
Total	2,788	3,609	492	1
0444 LEGACY				
EARLY VOTE	1,174	2,196	171	0
ELECTION DAY	219	2,196	58	0
PROVISIONAL	4	2,196	3	0
Total	1,397	2,196	232	0
0445 LEHI				
EARLY VOTE	1,306	2,351	181	3
ELECTION DAY	313	2,351	61	2
PROVISIONAL	3	2,351	0	0
Total	1,622	2,351	242	5
0456 LOBO				
EARLY VOTE	1,721	3,198	284	0
ELECTION DAY	344	3,198	77	1
PROVISIONAL	4	3,198	1	0
Total	2,069	3,198	362	1
0464 LONGBOW				
EARLY VOTE	1,692	2,723	270	0
ELECTION DAY	273	2,723	54	0
PROVISIONAL	1	2,723	0	0
Total	1,966	2,723	324	0

Precinct	YES (NON)		(NON)		Total Votes
0422 KLEINMAN					
EARLY VOTE	972	67.97%	458	32.03%	1,430
ELECTION DAY	226	65.89%	117	34.11%	343
PROVISIONAL	5	62.50%	3	37.50%	8
Total	1,203	67.55%	578	32.45%	1,781
0438 LAS SENDAS					
EARLY VOTE	1,418	69.17%	632	30.83%	2,050
ELECTION DAY	108	44.08%	137	55.92%	245
PROVISIONAL	0		0		0
Total	1,526	66.49%	769	33.51%	2,295
0444 LEGACY					
EARLY VOTE	669	66.70%	334	33.30%	1,003
ELECTION DAY	75	46.58%	86	53.42%	161
PROVISIONAL	1	100.00%	0	0.00%	1
Total	745	63.95%	420	36.05%	1,165
0445 LEHI					
EARLY VOTE	655	58.38%	467	41.62%	1,122
ELECTION DAY	112	44.80%	138	55.20%	250
PROVISIONAL	2	66.67%	1	33.33%	3
Total	769	55.93%	606	44.07%	1,375
0456 LOBO					
EARLY VOTE	988	68.75%	449	31.25%	1,437
ELECTION DAY	152	57.14%	114	42.86%	266
PROVISIONAL	2	66.67%	1	33.33%	3
Total	1,142	66.94%	564	33.06%	1,706
0464 LONGBOW					
EARLY VOTE	899	63.22%	523	36.78%	1,422
ELECTION DAY	103	47.03%	116	52.97%	219
PROVISIONAL	1	100.00%	0	0.00%	1
Total	1,003	61.08%	639	38.92%	1,642

Precinct	Times Cast	Registered Voters	Undervotes	Overvotes
0466 LONGMORE				
EARLY VOTE	502	1,442	97	0
ELECTION DAY	163	1,442	31	0
PROVISIONAL	2	1,442	1	0
Total	667	1,442	129	0
0468 LOS ALAMOS				
EARLY VOTE	1,620	2,967	281	3
ELECTION DAY	335	2,967	57	0
PROVISIONAL	3	2,967	1	0
Total	1,958	2,967	339	3
0500 MCAFEE PLACE				
EARLY VOTE	559	1,403	79	0
ELECTION DAY	106	1,403	21	0
PROVISIONAL	2	1,403	1	0
Total	667	1,403	101	0
0510 MESA GRAND				
EARLY VOTE	691	1,386	113	0
ELECTION DAY	165	1,386	31	0
PROVISIONAL	0	1,386	0	0
Total	856	1,386	144	0
0511 MESA LINDA				
EARLY VOTE	1,040	2,736	126	2
ELECTION DAY	254	2,736	46	0
PROVISIONAL	4	2,736	1	0
Total	1,298	2,736	173	2
0512 MESA VISTA				
EARLY VOTE	1,794	3,391	313	1
ELECTION DAY	352	3,391	77	0
PROVISIONAL	5	3,391	1	0
Total	2,151	3,391	391	1

Precinct	YES (NON)		NON)		Total Votes
0466 LONGMORE					
EARLY VOTE	298	73.58%	107	26.42%	405
ELECTION DAY	75	56.82%	57	43.18%	132
PROVISIONAL	1	100.00%	0	0.00%	1
Total	374	69.52%	164	30.48%	538
0468 LOS ALAMOS					
EARLY VOTE	832	62.28%	504	37.72%	1,336
ELECTION DAY	133	47.84%	145	52.16%	278
PROVISIONAL	2	100.00%	0	0.00%	2
Total	967	59.84%	649	40.16%	1,616
0500 MCAFEE PLACE					
EARLY VOTE	306	63.75%	174	36.25%	480
ELECTION DAY	54	63.53%	31	36.47%	85
PROVISIONAL	1	100.00%	0	0.00%	1
Total	361	63.78%	205	36.22%	566
0510 MESA GRAND					
EARLY VOTE	380	65.74%	198	34.26%	578
ELECTION DAY	76	56.72%	58	43.28%	134
PROVISIONAL	0		0		0
Total	456	64.04%	256	35.96%	712
0511 MESA LINDA					
EARLY VOTE	596	65.35%	316	34.65%	912
ELECTION DAY	116	55.77%	92	44.23%	208
PROVISIONAL	2	66.67%	1	33.33%	3
Total	714	63.58%	409	36.42%	1,123
0512 MESA VISTA					
EARLY VOTE	971	65.61%	509	34.39%	1,480
ELECTION DAY	156	56.73%	119	43.27%	275
PROVISIONAL	2	50.00%	2	50.00%	4
Total	1,129	64.18%	630	35.82%	1,759

Precinct	Times Cast	Registered Voters	Undervotes	Overvotes
0561 NVP 15				
EARLY VOTE	0	0	0	0
ELECTION DAY	0	0	0	0
PROVISIONAL	0	0	0	0
Total	0	0	0	0
0568 NVP 21				
EARLY VOTE	0	0	0	0
ELECTION DAY	0	0	0	0
PROVISIONAL	0	0	0	0
Total	0	0	0	0
0578 OAK PARK				
EARLY VOTE	356	1,221	61	0
ELECTION DAY	100	1,221	18	0
PROVISIONAL	2	1,221	0	0
Total	458	1,221	79	0
0583 OASIS				
EARLY VOTE	828	1,723	122	0
ELECTION DAY	188	1,723	43	0
PROVISIONAL	2	1,723	0	0
Total	1,018	1,723	165	0
0585 OLD WEST				
EARLY VOTE	1,520	3,271	223	3
ELECTION DAY	348	3,271	82	0
PROVISIONAL	4	3,271	1	0
Total	1,872	3,271	306	3
0597 OVAL				
EARLY VOTE	1,253	2,270	225	1
ELECTION DAY	281	2,270	61	0
PROVISIONAL	2	2,270	1	0
Total	1,536	2,270	287	1

Precinct	YES (NON)		ON (NON)		Total Votes
0561 NVP 15					
EARLY VOTE	0		0		0
ELECTION DAY	0		0		0
PROVISIONAL	0		0		0
Total	0		0		0
0568 NVP 21					
EARLY VOTE	0		0		0
ELECTION DAY	0		0		0
PROVISIONAL	0		0		0
Total	0		0		0
0578 OAK PARK					
EARLY VOTE	209	70.85%	86	29.15%	295
ELECTION DAY	49	59.76%	33	40.24%	82
PROVISIONAL	2	100.00%	0	0.00%	2
Total	260	68.60%	119	31.40%	379
0583 OASIS					
EARLY VOTE	469	66.43%	237	33.57%	706
ELECTION DAY	89	61.38%	56	38.62%	145
PROVISIONAL	2	100.00%	0	0.00%	2
Total	560	65.65%	293	34.35%	853
0585 OLD WEST					
EARLY VOTE	884	68.32%	410	31.68%	1,294
ELECTION DAY	142	53.38%	124	46.62%	266
PROVISIONAL	1	33.33%	2	66.67%	3
Total	1,027	65.71%	536	34.29%	1,563
0597 OVAL					
EARLY VOTE	715	69.62%	312	30.38%	1,027
ELECTION DAY	135	61.36%	85	38.64%	220
PROVISIONAL	0	0.00%	1	100.00%	1
Total	850	68.11%	398	31.89%	1,248

Precinct	Times Cast	Registered Voters	Undervotes	Overvotes
0598 PAINTED MOUNTAIN				
EARLY VOTE	1,540	2,619	246	1
ELECTION DAY	289	2,619	72	0
PROVISIONAL	5	2,619	2	0
Total	1,834	2,619	320	1
0602 PALM GARDENS				
EARLY VOTE	193	485	25	0
ELECTION DAY	50	485	10	0
PROVISIONAL	2	485	1	0
Total	245	485	36	0
0603 PALM HARBOR				
EARLY VOTE	675	1,612	112	0
ELECTION DAY	155	1,612	24	0
PROVISIONAL	3	1,612	2	0
Total	833	1,612	138	0
0605 PALM SHADOWS				
EARLY VOTE	1,314	2,778	213	0
ELECTION DAY	269	2,778	58	0
PROVISIONAL	5	2,778	1	0
Total	1,588	2,778	272	0
0621 PARKWOOD				
EARLY VOTE	1,206	2,118	244	0
ELECTION DAY	269	2,118	66	0
PROVISIONAL	1	2,118	1	0
Total	1,476	2,118	311	0
0632 PENNY LANE				
EARLY VOTE	458	1,360	71	0
ELECTION DAY	101	1,360	24	0
PROVISIONAL	2	1,360	0	0
Total	561	1,360	95	0

Precinct	YES (NON)		NON)		Total Votes
0598 PAINTED MOUNTAIN					
EARLY VOTE	889	68.75%	404	31.25%	1,293
ELECTION DAY	124	57.14%	93	42.86%	217
PROVISIONAL	2	66.67%	1	33.33%	3
Total	1,015	67.09%	498	32.91%	1,513
0602 PALM GARDENS					
EARLY VOTE	114	67.86%	54	32.14%	168
ELECTION DAY	24	60.00%	16	40.00%	40
PROVISIONAL	0	0.00%	1	100.00%	1
Total	138	66.03%	71	33.97%	209
0603 PALM HARBOR					
EARLY VOTE	368	65.36%	195	34.64%	563
ELECTION DAY	65	49.62%	66	50.38%	131
PROVISIONAL	1	100.00%	0	0.00%	1
Total	434	62.45%	261	37.55%	695
0605 PALM SHADOWS					
EARLY VOTE	763	69.30%	338	30.70%	1,101
ELECTION DAY	121	57.35%	90	42.65%	211
PROVISIONAL	2	50.00%	2	50.00%	4
Total	886	67.33%	430	32.67%	1,316
0621 PARKWOOD					
EARLY VOTE	671	69.75%	291	30.25%	962
ELECTION DAY	115	56.65%	88	43.35%	203
PROVISIONAL	0		0		0
Total	786	67.47%	379	32.53%	1,165
0632 PENNY LANE					
EARLY VOTE	253	65.37%	134	34.63%	387
ELECTION DAY	50	64.94%	27	35.06%	77
PROVISIONAL	1	50.00%	1	50.00%	2
Total	304	65.24%	162	34.76%	466

Precinct	Times Cast	Registered Voters	Undervotes	Overvotes
0640 PILGRIM				
EARLY VOTE	2,979	5,837	427	2
ELECTION DAY	560	5,837	126	0
PROVISIONAL	22	5,837	2	0
Total	3,561	5,837	555	2
0656 PORTER				
EARLY VOTE	1,241	2,685	182	1
ELECTION DAY	274	2,685	48	0
PROVISIONAL	8	2,685	3	0
Total	1,523	2,685	233	1
0658 PORTOBELLO				
EARLY VOTE	1,636	2,799	257	0
ELECTION DAY	267	2,799	59	1
PROVISIONAL	3	2,799	1	0
Total	1,906	2,799	317	1
0676 RED MOUNTAIN				
EARLY VOTE	2,418	3,661	378	1
ELECTION DAY	429	3,661	73	0
PROVISIONAL	0	3,661	0	0
Total	2,847	3,661	451	1
0680 REED PARK				
EARLY VOTE	626	1,640	89	0
ELECTION DAY	151	1,640	26	0
PROVISIONAL	4	1,640	1	0
Total	781	1,640	116	0
0683 REGAL				
EARLY VOTE	2,030	2,670	303	0
ELECTION DAY	265	2,670	59	1
PROVISIONAL	1	2,670	1	0
Total	2,296	2,670	363	1

Precinct	YES (NON)		NON)		Total Votes
0640 PILGRIM					
EARLY VOTE	1,787	70.08%	763	29.92%	2,550
ELECTION DAY	241	55.53%	193	44.47%	434
PROVISIONAL	13	65.00%	7	35.00%	20
Total	2,041	67.94%	963	32.06%	3,004
0656 PORTER					
EARLY VOTE	685	64.74%	373	35.26%	1,058
ELECTION DAY	109	48.23%	117	51.77%	226
PROVISIONAL	3	60.00%	2	40.00%	5
Total	797	61.83%	492	38.17%	1,289
0658 PORTOBELLO					
EARLY VOTE	993	72.01%	386	27.99%	1,379
ELECTION DAY	127	61.35%	80	38.65%	207
PROVISIONAL	2	100.00%	0	0.00%	2
Total	1,122	70.65%	466	29.35%	1,588
0676 RED MOUNTAIN					
EARLY VOTE	1,408	69.05%	631	30.95%	2,039
ELECTION DAY	187	52.53%	169	47.47%	356
PROVISIONAL	0		0		0
Total	1,595	66.60%	800	33.40%	2,395
0680 REED PARK					
EARLY VOTE	356	66.29%	181	33.71%	537
ELECTION DAY	66	52.80%	59	47.20%	125
PROVISIONAL	3	100.00%	0	0.00%	3
Total	425	63.91%	240	36.09%	665
0683 REGAL					
EARLY VOTE	1,249	72.32%	478	27.68%	1,727
ELECTION DAY	113	55.12%	92	44.88%	205
PROVISIONAL	0		0		0
Total	1,362	70.50%	570	29.50%	1,932

Precinct	Times Cast	Registered Voters	Undervotes	Overvotes
0695 RIVERVIEW				
EARLY VOTE	1,565	3,426	288	0
ELECTION DAY	345	3,426	75	0
PROVISIONAL	3	3,426	0	0
Total	1,913	3,426	363	0
0697 ROADMASTER				
EARLY VOTE	741	1,496	123	0
ELECTION DAY	194	1,496	43	0
PROVISIONAL	4	1,496	3	0
Total	939	1,496	169	0
0723 SAN MICHELLE				
EARLY VOTE	2,859	5,266	505	1
ELECTION DAY	578	5,266	141	1
PROVISIONAL	5	5,266	0	0
Total	3,442	5,266	646	2
0725 SAN MONTEGO				
EARLY VOTE	147	319	33	0
ELECTION DAY	37	319	8	0
PROVISIONAL	0	319	0	0
Total	184	319	41	0
0752 SHEFFIELD				
EARLY VOTE	252	458	43	0
ELECTION DAY	47	458	11	0
PROVISIONAL	2	458	1	0
Total	301	458	55	0
0792 STRADA				
EARLY VOTE	40	84	3	0
ELECTION DAY	4	84	1	0
PROVISIONAL	0	84	0	0
Total	44	84	4	0

Precinct	YES (NON)		NON)		Total Votes
0695 RIVERVIEW					
EARLY VOTE	906	70.95%	371	29.05%	1,277
ELECTION DAY	159	58.89%	111	41.11%	270
PROVISIONAL	1	33.33%	2	66.67%	3
Total	1,066	68.77%	484	31.23%	1,550
0697 ROADMASTER					
EARLY VOTE	443	71.68%	175	28.32%	618
ELECTION DAY	90	59.60%	61	40.40%	151
PROVISIONAL	0	0.00%	1	100.00%	1
Total	533	69.22%	237	30.78%	770
0723 SAN MICHELLE					
EARLY VOTE	1,667	70.85%	686	29.15%	2,353
ELECTION DAY	258	59.17%	178	40.83%	436
PROVISIONAL	3	60.00%	2	40.00%	5
Total	1,928	69.01%	866	30.99%	2,794
0725 SAN MONTEGO					
EARLY VOTE	78	68.42%	36	31.58%	114
ELECTION DAY	15	51.72%	14	48.28%	29
PROVISIONAL	0		0		0
Total	93	65.03%	50	34.97%	143
0752 SHEFFIELD					
EARLY VOTE	161	77.03%	48	22.97%	209
ELECTION DAY	26	72.22%	10	27.78%	36
PROVISIONAL	1	100.00%	0	0.00%	1
Total	188	76.42%	58	23.58%	246
0792 STRADA					
EARLY VOTE	24	64.86%	13	35.14%	37
ELECTION DAY	1	33.33%	2	66.67%	3
PROVISIONAL	0		0		0
Total	25	62.50%	15	37.50%	40

Precinct	Times Cast	Registered Voters	Undervotes	Overvotes
0801 SUN TRAILS				
EARLY VOTE	2,424	4,799	386	0
ELECTION DAY	526	4,799	102	0
PROVISIONAL	10	4,799	0	0
Total	2,960	4,799	488	0
0810 SUNLAND VILLAGE				
EARLY VOTE	3,584	5,782	558	0
ELECTION DAY	566	5,782	96	0
PROVISIONAL	1	5,782	0	0
Total	4,151	5,782	654	0
0833 TIERRA ESTE				
EARLY VOTE	1,168	2,136	203	0
ELECTION DAY	226	2,136	51	0
PROVISIONAL	7	2,136	3	0
Total	1,401	2,136	257	0
0840 TONTO				
EARLY VOTE	2,418	4,376	368	2
ELECTION DAY	554	4,376	128	0
PROVISIONAL	4	4,376	0	0
Total	2,976	4,376	496	2
0848 TRES				
EARLY VOTE	0	0	0	0
ELECTION DAY	0	0	0	0
PROVISIONAL	0	0	0	0
Total	0	0	0	0
0861 USERY PASS				
EARLY VOTE	1,103	1,638	177	0
ELECTION DAY	181	1,638	45	0
PROVISIONAL	2	1,638	0	0
Total	1,286	1,638	222	0

Precinct	YES (NON)		NON)		Total Votes
0801 SUN TRAILS					
EARLY VOTE	1,383	67.86%	655	32.14%	2,038
ELECTION DAY	237	55.90%	187	44.10%	424
PROVISIONAL	6	60.00%	4	40.00%	10
Total	1,626	65.78%	846	34.22%	2,472
0810 SUNLAND VILLAGE					
EARLY VOTE	2,040	67.42%	986	32.58%	3,026
ELECTION DAY	243	51.70%	227	48.30%	470
PROVISIONAL	0	0.00%	1	100.00%	1
Total	2,283	65.28%	1,214	34.72%	3,497
0833 TIERRA ESTE					
EARLY VOTE	656	67.98%	309	32.02%	965
ELECTION DAY	80	45.71%	95	54.29%	175
PROVISIONAL	3	75.00%	1	25.00%	4
Total	739	64.60%	405	35.40%	1,144
0840 TONTO					
EARLY VOTE	1,402	68.46%	646	31.54%	2,048
ELECTION DAY	216	50.70%	210	49.30%	426
PROVISIONAL	1	25.00%	3	75.00%	4
Total	1,619	65.33%	859	34.67%	2,478
0848 TRES					
EARLY VOTE	0		0		0
ELECTION DAY	0		0		0
PROVISIONAL	0		0		0
Total	0		0		0
0861 USERY PASS					
EARLY VOTE	623	67.28%	303	32.72%	926
ELECTION DAY	70	51.47%	66	48.53%	136
PROVISIONAL	1	50.00%	1	50.00%	2
Total	694	65.23%	370	34.77%	1,064

Precinct	Times Cast	Registered Voters	Undervotes	Overvotes
0863 VALENCIA GROVES				
EARLY VOTE	1,650	3,186	250	1
ELECTION DAY	347	3,186	75	0
PROVISIONAL	0	3,186	0	0
Total	1,997	3,186	325	1
0886 WATER WORKS				
EARLY VOTE	1,871	3,322	291	0
ELECTION DAY	401	3,322	77	1
PROVISIONAL	2	3,322	1	0
Total	2,274	3,322	369	1
0901 WESTWOOD				
EARLY VOTE	1,334	2,811	188	2
ELECTION DAY	291	2,811	56	0
PROVISIONAL	5	2,811	1	0
Total	1,630	2,811	245	2
0909 WIER				
EARLY VOTE	802	1,344	116	0
ELECTION DAY	102	1,344	28	0
PROVISIONAL	1	1,344	0	0
Total	905	1,344	144	0
0916 WILLIAMS FIELD				
EARLY VOTE	1,624	3,032	256	0
ELECTION DAY	350	3,032	74	1
PROVISIONAL	10	3,032	4	0
Total	1,984	3,032	334	1
0927 WOODGLEN				
EARLY VOTE	1,984	3,625	334	0
ELECTION DAY	392	3,625	108	1
PROVISIONAL	5	3,625	1	0
Total	2,381	3,625	443	1
Election Wide - Total	174,444	274,020	29,253	82
County - Total	174,444	274,020	29,253	82

Precinct	YES (NON)		(NON)		Total Votes
0863 VALENCIA GROVES					
EARLY VOTE	926	66.19%	473	33.81%	1,399
ELECTION DAY	⁷ 130	47.79%	142	52.21%	272
PROVISIONAL	. 0		0		0
Tota	1,056	63.20%	615	36.80%	1,671
0886 WATER WORKS					
EARLY VOTE	1,126	71.27%	454	28.73%	1,580
ELECTION DAY	197	60.99%	126	39.01%	323
PROVISIONAL	. 1	100.00%	0	0.00%	1
Tota	1,324	69.54%	580	30.46%	1,904
0901 WESTWOOD					
EARLY VOTE	811	70.89%	333	29.11%	1,144
ELECTION DAY	' 147	62.55%	88	37.45%	235
PROVISIONAL	. 3	75.00%	1	25.00%	4
Tota	961	69.49%	422	30.51%	1,383
0909 WIER					
EARLY VOTE	479	69.83%	207	30.17%	686
ELECTION DAY	45	60.81%	29	39.19%	74
PROVISIONAL	. 1	100.00%	0	0.00%	1
Tota	525	68.99%	236	31.01%	761
0916 WILLIAMS FIELD					
EARLY VOTE	855	62.50%	513	37.50%	1,368
ELECTION DAY	136	49.45%	139	50.55%	275
PROVISIONAL	. 3	50.00%	3	50.00%	6
Tota	994	60.28%	655	39.72%	1,649
0927 WOODGLEN					
EARLY VOTE	1,222	74.06%	428	25.94%	1,650
ELECTION DAY	171	60.42%	112	39.58%	283
PROVISIONAL	. 3	75.00%	1	25.00%	4
Tota	1,396	72.07%	541	27.93%	1,937
Election Wide - Tota	95,944	66.12%	49,165	33.88%	145,109
County - Tota	95,944	66.12%	49,165	33.88%	145,109

Mesa-PROPOSITION 477 (Vote for 1)

Precinct	Times Cast	Registered Voters	Undervotes	Overvotes
County				
Election Wide				
0024 APACHE				
EARLY VOTE	1	1	0	0
ELECTION DAY	0	1	0	0
PROVISIONAL	0	1	0	0
Total	1	1	0	0
0026 APACHE WELLS				
EARLY VOTE	3,227	4,868	544	0
ELECTION DAY	440	4,868	107	0
PROVISIONAL	3	4,868	2	0
Total	3,670	4,868	653	0
0028 ARBOLEDA				
EARLY VOTE	2,352	3,971	351	0
ELECTION DAY	450	3,971	92	0
PROVISIONAL	10	3,971	4	0
Total	2,812	3,971	447	0
0038 ASPEN				
EARLY VOTE	143	246	24	1
ELECTION DAY	24	246	6	0
PROVISIONAL	1	246	1	0
Total	168	246	31	1
0042 AUGUSTA RANCH				
EARLY VOTE	1,886	3,659	356	1
ELECTION DAY	379	3,659	84	0
PROVISIONAL	3	3,659	2	0
Total	2,268	3,659	442	1

Precinct	YES (NON)		NON)		Total Votes
County					
Election Wide					
0024 APACHE					
EARLY VOTE	0	0.00%	1	100.00%	
ELECTION DAY	0		0		(
PROVISIONAL	0		0		(
Total	0	0.00%	1	100.00%	
0026 APACHE WELLS					
EARLY VOTE	1,969	73.39%	714	26.61%	2,683
ELECTION DAY	195	58.56%	138	41.44%	333
PROVISIONAL	0	0.00%	1	100.00%	
Total	2,164	71.73%	853	28.27%	3,01
0028 ARBOLEDA					
EARLY VOTE	1,382	69.07%	619	30.93%	2,00
ELECTION DAY	174	48.60%	184	51.40%	358
PROVISIONAL	6	100.00%	0	0.00%	
Total	1,562	66.05%	803	33.95%	2,365
0038 ASPEN					
EARLY VOTE	88	74.58%	30	25.42%	118
ELECTION DAY	15	83.33%	3	16.67%	18
PROVISIONAL	0		0		(
Total	103	75.74%	33	24.26%	130
0042 AUGUSTA RANCH					
EARLY VOTE	1,127	73.71%	402	26.29%	1,529
ELECTION DAY	197	66.78%	98	33.22%	29
PROVISIONAL	1	100.00%	0	0.00%	
Total	1,325	72.60%	500	27.40%	1,82

Precinct	Times Cast	Registered Voters	Undervotes	Overvotes
0047 AZTEC SPRINGS				
EARLY VOTE	2,413	4,435	439	3
ELECTION DAY	404	4,435	87	1
PROVISIONAL	6	4,435	1	0
Total	2,823	4,435	527	4
0066 BLOOM				
EARLY VOTE	522	1,150	77	0
ELECTION DAY	118	1,150	22	0
PROVISIONAL	3	1,150	1	0
Total	643	1,150	100	0
0081 BUCKLEY				
EARLY VOTE	1,092	2,676	184	1
ELECTION DAY	215	2,676	45	0
PROVISIONAL	1	2,676	0	0
Total	1,308	2,676	229	1
0093 CALYPSO				
EARLY VOTE	1,469	2,048	226	0
ELECTION DAY	166	2,048	33	0
PROVISIONAL	4	2,048	0	0
Total	1,639	2,048	259	0
0099 CANDLELIGHT				
EARLY VOTE	1,901	3,062	311	1
ELECTION DAY	313	3,062	59	0
PROVISIONAL	8	3,062	2	0
Total	2,222	3,062	372	1
0102 CANYON RIM				
EARLY VOTE	1,934	3,586	407	0
ELECTION DAY	385	3,586	100	0
PROVISIONAL	8	3,586	3	0
Total	2,327	3,586	510	0

Precinct	YES (NON)		NON)		Total Votes
0047 AZTEC SPRINGS					
EARLY VOTE	1,451	73.62%	520	26.38%	1,971
ELECTION DAY	203	64.24%	113	35.76%	316
PROVISIONAL	3	60.00%	2	40.00%	5
Total	1,657	72.29%	635	27.71%	2,292
0066 BLOOM					
EARLY VOTE	296	66.52%	149	33.48%	445
ELECTION DAY	57	59.38%	39	40.63%	96
PROVISIONAL	1	50.00%	1	50.00%	2
Total	354	65.19%	189	34.81%	543
0081 BUCKLEY					
EARLY VOTE	631	69.57%	276	30.43%	907
ELECTION DAY	117	68.82%	53	31.18%	170
PROVISIONAL	1	100.00%	0	0.00%	1
Total	749	69.48%	329	30.52%	1,078
0093 CALYPSO					
EARLY VOTE	986	79.32%	257	20.68%	1,243
ELECTION DAY	85	63.91%	48	36.09%	133
PROVISIONAL	3	75.00%	1	25.00%	4
Total	1,074	77.83%	306	22.17%	1,380
0099 CANDLELIGHT					
EARLY VOTE	1,109	69.79%	480	30.21%	1,589
ELECTION DAY	138	54.33%	116	45.67%	254
PROVISIONAL	2	33.33%	4	66.67%	6
Total	1,249	67.55%	600	32.45%	1,849
0102 CANYON RIM					
EARLY VOTE	1,072	70.20%	455	29.80%	1,527
ELECTION DAY	178	62.46%	107	37.54%	285
PROVISIONAL	4	80.00%	1	20.00%	5
Total	1,254	69.01%	563	30.99%	1,817

Precinct	Times Cast	Registered Voters	Undervotes	Overvotes
0111 CARRIAGE LANE				
EARLY VOTE	1,698	3,074	281	0
ELECTION DAY	290	3,074	63	0
PROVISIONAL	2	3,074	0	0
Total	1,990	3,074	344	0
0118 CENTENNIAL				
EARLY VOTE	857	1,967	159	0
ELECTION DAY	219	1,967	55	0
PROVISIONAL	9	1,967	3	0
Total	1,085	1,967	217	0
0133 CITRUS GARDENS				
EARLY VOTE	1,866	3,513	336	0
ELECTION DAY	295	3,513	72	0
PROVISIONAL	3	3,513	0	0
Total	2,164	3,513	408	0
0134 CITRUS GROVES				
EARLY VOTE	2,735	4,715	449	0
ELECTION DAY	469	4,715	93	0
PROVISIONAL	8	4,715	1	0
Total	3,212	4,715	543	0
0140 CLOVER				
EARLY VOTE	496	1,347	79	0
ELECTION DAY	133	1,347	20	0
PROVISIONAL	4	1,347	1	0
Total	633	1,347	100	0
0141 CLOVIS				
EARLY VOTE	450	864	92	0
ELECTION DAY	84	864	21	0
PROVISIONAL	1	864	0	0
Total	535	864	113	0

Precinct	YES (NON)		ON NON)		Total Votes
0111 CARRIAGE LANE					
EARLY VOTE	995	70.22%	422	29.78%	1,417
ELECTION DAY	140	61.67%	87	38.33%	227
PROVISIONAL	1	50.00%	1	50.00%	2
Total	1,136	69.02%	510	30.98%	1,646
0118 CENTENNIAL					
EARLY VOTE	483	69.20%	215	30.80%	698
ELECTION DAY	108	65.85%	56	34.15%	164
PROVISIONAL	4	66.67%	2	33.33%	6
Total	595	68.55%	273	31.45%	868
0133 CITRUS GARDENS					
EARLY VOTE	1,134	74.12%	396	25.88%	1,530
ELECTION DAY	144	64.57%	79	35.43%	223
PROVISIONAL	2	66.67%	1	33.33%	3
Total	1,280	72.89%	476	27.11%	1,756
0134 CITRUS GROVES					
EARLY VOTE	1,710	74.80%	576	25.20%	2,286
ELECTION DAY	253	67.29%	123	32.71%	376
PROVISIONAL	4	57.14%	3	42.86%	7
Total	1,967	73.70%	702	26.30%	2,669
0140 CLOVER					
EARLY VOTE	299	71.70%	118	28.30%	417
ELECTION DAY	73	64.60%	40	35.40%	113
PROVISIONAL	2	66.67%	1	33.33%	3
Total	374	70.17%	159	29.83%	533
0141 CLOVIS					
EARLY VOTE	258	72.07%	100	27.93%	358
ELECTION DAY	45	71.43%	18	28.57%	63
PROVISIONAL	1	100.00%	0	0.00%	1
Total	304	72.04%	118	27.96%	422

Precinct	Times Cast	Registered Voters	Undervotes	Overvotes
0145 COLBY				
EARLY VOTE	696	1,058	124	0
ELECTION DAY	96	1,058	24	0
PROVISIONAL	1	1,058	0	0
Total	793	1,058	148	0
0177 COVINA				
EARLY VOTE	1,711	3,121	251	0
ELECTION DAY	369	3,121	64	0
PROVISIONAL	7	3,121	1	0
Total	2,087	3,121	316	0
0185 CRISMON				
EARLY VOTE	2,653	4,647	445	0
ELECTION DAY	554	4,647	134	0
PROVISIONAL	5	4,647	2	0
Total	3,212	4,647	581	0
0186 CROCUS				
EARLY VOTE	1,069	1,800	171	0
ELECTION DAY	173	1,800	32	0
PROVISIONAL	1	1,800	1	0
Total	1,243	1,800	204	0
0195 DALLAS				
EARLY VOTE	150	359	32	0
ELECTION DAY	40	359	9	0
PROVISIONAL	0	359	0	0
Total	190	359	41	0
0205 DENALI				
EARLY VOTE	1,805	3,429	288	0
ELECTION DAY	362	3,429	96	0
PROVISIONAL	2	3,429	1	0
Total	2,169	3,429	385	0

Precinct	YES (NON)		(NON)		Total Votes
0145 COLBY					
EARLY VOTE	445	77.80%	127	22.20%	572
ELECTION DAY	55	76.39%	17	23.61%	72
PROVISIONAL	1	100.00%	0	0.00%	1
Total	501	77.67%	144	22.33%	645
0177 COVINA					
EARLY VOTE	975	66.78%	485	33.22%	1,460
ELECTION DAY	173	56.72%	132	43.28%	305
PROVISIONAL	4	66.67%	2	33.33%	6
Total	1,152	65.05%	619	34.95%	1,771
0185 CRISMON					
EARLY VOTE	1,615	73.14%	593	26.86%	2,208
ELECTION DAY	275	65.48%	145	34.52%	420
PROVISIONAL	3	100.00%	0	0.00%	3
Total	1,893	71.95%	738	28.05%	2,631
0186 CROCUS					
EARLY VOTE	638	71.05%	260	28.95%	898
ELECTION DAY	81	57.45%	60	42.55%	141
PROVISIONAL	0		0		0
Total	719	69.20%	320	30.80%	1,039
0195 DALLAS					
EARLY VOTE	90	76.27%	28	23.73%	118
ELECTION DAY	23	74.19%	8	25.81%	31
PROVISIONAL	0		0		0
Total	113	75.84%	36	24.16%	149
0205 DENALI					
EARLY VOTE	1,031	67.96%	486	32.04%	1,517
ELECTION DAY	140	52.63%	126	47.37%	266
PROVISIONAL	1	100.00%	0	0.00%	1
Total	1,172	65.70%	612	34.30%	1,784

Precinct	Times Cast	Registered Voters	Undervotes	Overvotes
0211 DESERT HAVEN				
EARLY VOTE	2,107	3,744	382	0
ELECTION DAY	386	3,744	105	1
PROVISIONAL	0	3,744	0	0
Total	2,493	3,744	487	1
0230 DOBSON RANCH				
EARLY VOTE	2,870	4,696	527	0
ELECTION DAY	458	4,696	112	0
PROVISIONAL	3	4,696	0	0
Total	3,331	4,696	639	0
0241 DUKE				
EARLY VOTE	1,456	2,750	274	0
ELECTION DAY	213	2,750	46	0
PROVISIONAL	10	2,750	2	0
Total	1,679	2,750	322	0
0248 EASTMARK				
EARLY VOTE	2,006	3,333	368	0
ELECTION DAY	377	3,333	80	0
PROVISIONAL	4	3,333	1	0
Total	2,387	3,333	449	0
0249 EASTRIDGE				
EARLY VOTE	1,547	3,213	283	1
ELECTION DAY	319	3,213	70	0
PROVISIONAL	4	3,213	3	0
Total	1,870	3,213	356	1
0257 ELLSWORTH PARK				
EARLY VOTE	855	2,313	139	0
ELECTION DAY	184	2,313	38	0
PROVISIONAL	5	2,313	3	0
Total	1,044	2,313	180	0

Precinct	YES (NON)		NON)		Total Votes
0211 DESERT HAVEN					
EARLY VOTE	1,204	69.80%	521	30.20%	1,725
ELECTION DAY	166	59.29%	114	40.71%	280
PROVISIONAL	0		0		0
Total	1,370	68.33%	635	31.67%	2,005
0230 DOBSON RANCH					
EARLY VOTE	1,757	74.99%	586	25.01%	2,343
ELECTION DAY	225	65.03%	121	34.97%	346
PROVISIONAL	2	66.67%	1	33.33%	3
Total	1,984	73.70%	708	26.30%	2,692
0241 DUKE					
EARLY VOTE	906	76.65%	276	23.35%	1,182
ELECTION DAY	102	61.08%	65	38.92%	167
PROVISIONAL	6	75.00%	2	25.00%	8
Total	1,014	74.72%	343	25.28%	1,357
0248 EASTMARK					
EARLY VOTE	1,166	71.18%	472	28.82%	1,638
ELECTION DAY	195	65.66%	102	34.34%	297
PROVISIONAL	1	33.33%	2	66.67%	3
Total	1,362	70.28%	576	29.72%	1,938
0249 EASTRIDGE					
EARLY VOTE	876	69.36%	387	30.64%	1,263
ELECTION DAY	139	55.82%	110	44.18%	249
PROVISIONAL	0	0.00%	1	100.00%	1
Total	1,015	67.09%	498	32.91%	1,513
0257 ELLSWORTH PARK	,,,,,				,,,,,,,,,,,,,,,,,,,,,,,,,,,,,,,,,,,,,,,
EARLY VOTE	480	67.04%	236	32.96%	716
ELECTION DAY	85	58.22%	61	41.78%	146
PROVISIONAL	2	100.00%	0	0.00%	2
Total	567	65.63%	297	34.38%	864

Precinct	Times Cast	Registered Voters	Undervotes	Overvotes
0262 ENCLAVE				
EARLY VOTE	2,963	3,895	434	0
ELECTION DAY	249	3,895	49	1
PROVISIONAL	3	3,895	1	0
Total	3,215	3,895	484	1
0263 ENID PARK				
EARLY VOTE	1,986	3,358	373	1
ELECTION DAY	364	3,358	91	0
PROVISIONAL	3	3,358	2	0
Total	2,353	3,358	466	1
0264 ENTZ				
EARLY VOTE	1,870	3,154	376	0
ELECTION DAY	367	3,154	84	1
PROVISIONAL	1	3,154	0	0
Total	2,238	3,154	460	1
0265 ESCALADE				
EARLY VOTE	560	871	90	0
ELECTION DAY	101	871	18	0
PROVISIONAL	1	871	0	0
Total	662	871	108	0
0268 ESCONDIDO				
EARLY VOTE	838	1,716	137	0
ELECTION DAY	179	1,716	46	0
PROVISIONAL	6	1,716	2	0
Total	1,023	1,716	185	0
0270 ESQUIRE				
EARLY VOTE	1,576	4,262	255	2
ELECTION DAY	378	4,262	101	0
PROVISIONAL	8	4,262	0	0
Total	1,962	4,262	356	2

Precinct	YES (NON)		NON)		Total Votes
0262 ENCLAVE					
EARLY VOTE	1,925	76.12%	604	23.88%	2,529
ELECTION DAY	117	58.79%	82	41.21%	199
PROVISIONAL	1	50.00%	1	50.00%	2
Total	2,043	74.84%	687	25.16%	2,730
0263 ENID PARK					
EARLY VOTE	1,159	71.90%	453	28.10%	1,612
ELECTION DAY	163	59.71%	110	40.29%	273
PROVISIONAL	0	0.00%	1	100.00%	1
Total	1,322	70.10%	564	29.90%	1,886
0264 ENTZ					
EARLY VOTE	1,088	72.82%	406	27.18%	1,494
ELECTION DAY	186	65.96%	96	34.04%	282
PROVISIONAL	1	100.00%	0	0.00%	1
Total	1,275	71.75%	502	28.25%	1,777
0265 ESCALADE					
EARLY VOTE	342	72.77%	128	27.23%	470
ELECTION DAY	44	53.01%	39	46.99%	83
PROVISIONAL	1	100.00%	0	0.00%	1
Total	387	69.86%	167	30.14%	554
0268 ESCONDIDO					
EARLY VOTE	516	73.61%	185	26.39%	701
ELECTION DAY	78	58.65%	55	41.35%	133
PROVISIONAL	3	75.00%	1	25.00%	4
Total	597	71.24%	241	28.76%	838
0270 ESQUIRE					
EARLY VOTE	932	70.66%	387	29.34%	1,319
ELECTION DAY	175	63.18%	102	36.82%	277
PROVISIONAL	5	62.50%	3	37.50%	8
Total	1,112	69.33%	492	30.67%	1,604

Precinct	Times Cast	Registered Voters	Undervotes	Overvotes
0277 FAIRWAY				
EARLY VOTE	971	2,009	164	0
ELECTION DAY	210	2,009	51	0
PROVISIONAL	2	2,009	1	0
Total	1,183	2,009	216	0
0279 FALCON HILL				
EARLY VOTE	1,300	2,399	220	0
ELECTION DAY	272	2,399	77	1
PROVISIONAL	1	2,399	0	0
Total	1,573	2,399	297	1
0280 FENIMORE				
EARLY VOTE	2,490	4,218	403	0
ELECTION DAY	549	4,218	137	0
PROVISIONAL	4	4,218	1	0
Total	3,043	4,218	541	0
0295 FREMONT				
EARLY VOTE	1,559	2,708	280	0
ELECTION DAY	292	2,708	77	0
PROVISIONAL	2	2,708	2	0
Total	1,853	2,708	359	0
0303 GARY				
EARLY VOTE	1,660	2,640	284	0
ELECTION DAY	252	2,640	55	0
PROVISIONAL	1	2,640	0	0
Total	1,913	2,640	339	0
0307 GENE AUTRY				
EARLY VOTE	1,730	2,916	281	0
ELECTION DAY	354	2,916	77	0
PROVISIONAL	5	2,916	1	0
Total	2,089	2,916	359	0

Precinct	YES (NON)		(NON)		Total Votes
0277 FAIRWAY					
EARLY VOTE	584	72.37%	223	27.63%	807
ELECTION DAY	107	67.30%	52	32.70%	159
PROVISIONAL	1	100.00%	0	0.00%	1
Total	692	71.56%	275	28.44%	967
0279 FALCON HILL					
EARLY VOTE	756	70.00%	324	30.00%	1,080
ELECTION DAY	112	57.73%	82	42.27%	194
PROVISIONAL	1	100.00%	0	0.00%	1
Total	869	68.16%	406	31.84%	1,275
0280 FENIMORE					
EARLY VOTE	1,343	64.35%	744	35.65%	2,087
ELECTION DAY	237	57.52%	175	42.48%	412
PROVISIONAL	2	66.67%	1	33.33%	3
Total	1,582	63.23%	920	36.77%	2,502
0295 FREMONT					
EARLY VOTE	923	72.17%	356	27.83%	1,279
ELECTION DAY	129	60.00%	86	40.00%	215
PROVISIONAL	0		0		0
Total	1,052	70.41%	442	29.59%	1,494
0303 GARY					
EARLY VOTE	977	71.00%	399	29.00%	1,376
ELECTION DAY	137	69.54%	60	30.46%	197
PROVISIONAL	1	100.00%	0	0.00%	1
Total	1,115	70.84%	459	29.16%	1,574
0307 GENE AUTRY					
EARLY VOTE	956	65.98%	493	34.02%	1,449
ELECTION DAY	149	53.79%	128	46.21%	277
PROVISIONAL	1	25.00%	3	75.00%	4
Total	1,106	63.93%	624	36.07%	1,730

Precinct	Times Cast	Registered Voters	Undervotes	Overvotes
0321 GLENVIEW				
EARLY VOTE	2,206	3,568	357	1
ELECTION DAY	381	3,568	77	0
PROVISIONAL	6	3,568	5	0
Total	2,593	3,568	439	1
0325 GOLDEN HILLS				
EARLY VOTE	2,199	5,116	414	0
ELECTION DAY	492	5,116	110	0
PROVISIONAL	7	5,116	2	0
Total	2,698	5,116	526	0
0336 GREENFIELD PARK				
EARLY VOTE	2,923	5,487	568	0
ELECTION DAY	593	5,487	135	0
PROVISIONAL	11	5,487	2	0
Total	3,527	5,487	705	0
0342 GROVES				
EARLY VOTE	2,768	4,628	519	1
ELECTION DAY	435	4,628	95	0
PROVISIONAL	3	4,628	0	0
Total	3,206	4,628	614	1
0344 GUERRERO				
EARLY VOTE	1,112	3,425	181	0
ELECTION DAY	246	3,425	52	0
PROVISIONAL	6	3,425	1	0
Total	1,364	3,425	234	0
0351 HARMONY PARK				
EARLY VOTE	2,312	4,392	402	0
ELECTION DAY	473	4,392	119	0
PROVISIONAL	6	4,392	1	0
Total	2,791	4,392	522	0

Precinct	YES (NON)		ON (NON)		Total Votes
0321 GLENVIEW					
EARLY VOTE	1,279	69.21%	569	30.79%	1,848
ELECTION DAY	139	45.72%	165	54.28%	304
PROVISIONAL	1	100.00%	0	0.00%	1
Total	1,419	65.91%	734	34.09%	2,153
0325 GOLDEN HILLS					
EARLY VOTE	1,301	72.89%	484	27.11%	1,785
ELECTION DAY	227	59.42%	155	40.58%	382
PROVISIONAL	4	80.00%	1	20.00%	5
Total	1,532	70.53%	640	29.47%	2,172
0336 GREENFIELD PARK					
EARLY VOTE	1,613	68.49%	742	31.51%	2,355
ELECTION DAY	271	59.17%	187	40.83%	458
PROVISIONAL	6	66.67%	3	33.33%	9
Total	1,890	66.97%	932	33.03%	2,822
0342 GROVES					
EARLY VOTE	1,546	68.77%	702	31.23%	2,248
ELECTION DAY	176	51.76%	164	48.24%	340
PROVISIONAL	2	66.67%	1	33.33%	3
Total	1,724	66.54%	867	33.46%	2,591
0344 GUERRERO					
EARLY VOTE	636	68.31%	295	31.69%	931
ELECTION DAY	124	63.92%	70	36.08%	194
PROVISIONAL	2	40.00%	3	60.00%	5
Total	762	67.43%	368	32.57%	1,130
0351 HARMONY PARK					
EARLY VOTE	1,347	70.52%	563	29.48%	1,910
ELECTION DAY	241	68.08%	113	31.92%	354
PROVISIONAL	1	20.00%	4	80.00%	5
Total	1,589	70.03%	680	29.97%	2,269

	Cast	red	otes	tes
D	Times Cast	Registered Voters	Undervotes	Overvotes
Precinct 0353 HARRIS	Ξ	α, >		0
	402	1 002	07	0
EARLY VOTE	403	1,093	87	0
ELECTION DAY	143	1,093	43	0
PROVISIONAL	1	1,093	1	0
Total	547	1,093	131	0
0359 HAWES				
EARLY VOTE	0	0	0	0
ELECTION DAY	0	0	0	0
PROVISIONAL	0	0	0	0
Total	0	0	0	0
0362 HERITAGE				
EARLY VOTE	1,405	3,858	237	0
ELECTION DAY	339	3,858	87	1
PROVISIONAL	1	3,858	1	0
Total	1,745	3,858	325	1
0364 HERMOSA VISTA				
EARLY VOTE	2,373	3,366	391	0
ELECTION DAY	296	3,366	62	0
PROVISIONAL	0	3,366	0	0
Total	2,669	3,366	453	0
0375 HOHOKAM PARK				
EARLY VOTE	1,279	2,924	210	0
ELECTION DAY	274	2,924	59	0
PROVISIONAL	6	2,924	2	0
Total	1,559	2,924	271	0
0394 INDIAN SPRINGS				
EARLY VOTE	1,565	4,298	279	0
ELECTION DAY	394	4,298	94	0
PROVISIONAL	7	4,298	1	0
Total	1,966	4,298	374	0

					11/21/2022 5:
Precinct	YES (NON)		(NON)		Total Votes
0353 HARRIS					
EARLY VOTE	223	70.57%	93	29.43%	316
ELECTION DAY	55	55.00%	45	45.00%	100
PROVISIONAL	0		0		0
Total	278	66.83%	138	33.17%	416
0359 HAWES					
EARLY VOTE	0		0		0
ELECTION DAY	0		0		0
PROVISIONAL	0		0		0
Total	0		0		0
0362 HERITAGE					
EARLY VOTE	800	68.49%	368	31.51%	1,168
ELECTION DAY	172	68.53%	79	31.47%	251
PROVISIONAL	0		0		0
Total	972	68.50%	447	31.50%	1,419
0364 HERMOSA VISTA					
EARLY VOTE	1,457	73.51%	525	26.49%	1,982
ELECTION DAY	147	62.82%	87	37.18%	234
PROVISIONAL	0		0		0
Total	1,604	72.38%	612	27.62%	2,216
0375 HOHOKAM PARK					
EARLY VOTE	724	67.73%	345	32.27%	1,069
ELECTION DAY	141	65.58%	74	34.42%	215
PROVISIONAL	3	75.00%	1	25.00%	4
Total	868	67.39%	420	32.61%	1,288
0394 INDIAN SPRINGS					
EARLY VOTE	916	71.23%	370	28.77%	1,286
ELECTION DAY	193	64.33%	107	35.67%	300
PROVISIONAL	4	66.67%	2	33.33%	6
Total	1,113	69.91%	479	30.09%	1,592

	Times Cast	Registered Voters	Undervotes	Overvotes
Precinct	Ë	Re Z	Ŀ	Ó
0422 KLEINMAN				
EARLY VOTE	1,696	4,823	297	2
ELECTION DAY	427	4,823	99	0
PROVISIONAL	9	4,823	2	0
Total	2,132	4,823	398	2
0438 LAS SENDAS				
EARLY VOTE	2,466	3,609	445	1
ELECTION DAY	322	3,609	73	2
PROVISIONAL	0	3,609	0	0
Total	2,788	3,609	518	3
0444 LEGACY				
EARLY VOTE	1,174	2,196	195	0
ELECTION DAY	219	2,196	57	0
PROVISIONAL	4	2,196	2	0
Total	1,397	2,196	254	0
0445 LEHI				
EARLY VOTE	1,306	2,351	197	0
ELECTION DAY	313	2,351	66	0
PROVISIONAL	3	2,351	0	0
Total	1,622	2,351	263	0
0456 LOBO				
EARLY VOTE	1,721	3,198	305	0
ELECTION DAY	344	3,198	78	0
PROVISIONAL	4	3,198	1	0
Total	2,069	3,198	384	0
0464 LONGBOW				
EARLY VOTE	1,692	2,723	312	1
ELECTION DAY	273	2,723	64	0
PROVISIONAL	1	2,723	0	0
Total	1,966	2,723	376	1

Precinct	YES (NON)		(NON)		Total Votes
0422 KLEINMAN					
EARLY VOTE	982	70.29%	415	29.71%	1,397
ELECTION DAY	227	69.21%	101	30.79%	328
PROVISIONAL	5	71.43%	2	28.57%	7
Total	1,214	70.09%	518	29.91%	1,732
0438 LAS SENDAS					
EARLY VOTE	1,472	72.87%	548	27.13%	2,020
ELECTION DAY	142	57.49%	105	42.51%	247
PROVISIONAL	0		0		0
Total	1,614	71.20%	653	28.80%	2,267
0444 LEGACY					
EARLY VOTE	673	68.74%	306	31.26%	979
ELECTION DAY	96	59.26%	66	40.74%	162
PROVISIONAL	2	100.00%	0	0.00%	2
Total	771	67.45%	372	32.55%	1,143
0445 LEHI					
EARLY VOTE	719	64.83%	390	35.17%	1,109
ELECTION DAY	130	52.63%	117	47.37%	247
PROVISIONAL	2	66.67%	1	33.33%	3
Total	851	62.62%	508	37.38%	1,359
0456 LOBO					
EARLY VOTE	1,018	71.89%	398	28.11%	1,416
ELECTION DAY	178	66.92%	88	33.08%	266
PROVISIONAL	3	100.00%	0	0.00%	3
Total	1,199	71.16%	486	28.84%	1,685
0464 LONGBOW					
EARLY VOTE	959	69.54%	420	30.46%	1,379
ELECTION DAY	106	50.72%	103	49.28%	209
PROVISIONAL	1	100.00%	0	0.00%	1
Total	1,066	67.09%	523	32.91%	1,589

Precinct	Times Cast	Registered Voters	Undervotes	Overvotes
0466 LONGMORE				
EARLY VOTE	502	1,442	98	0
ELECTION DAY	163	1,442	33	0
PROVISIONAL	2	1,442	1	0
Total	667	1,442	132	0
0468 LOS ALAMOS				
EARLY VOTE	1,620	2,967	309	1
ELECTION DAY	335	2,967	61	0
PROVISIONAL	3	2,967	1	0
Total	1,958	2,967	371	1
0500 MCAFEE PLACE				
EARLY VOTE	559	1,403	87	0
ELECTION DAY	106	1,403	23	0
PROVISIONAL	2	1,403	1	0
Total	667	1,403	111	0
0510 MESA GRAND				
EARLY VOTE	691	1,386	125	0
ELECTION DAY	165	1,386	29	0
PROVISIONAL	0	1,386	0	0
Total	856	1,386	154	0
0511 MESA LINDA				
EARLY VOTE	1,040	2,736	139	0
ELECTION DAY	254	2,736	48	0
PROVISIONAL	4	2,736	1	0
Total	1,298	2,736	188	0
0512 MESA VISTA				
EARLY VOTE	1,794	3,391	336	0
ELECTION DAY	352	3,391	76	0
PROVISIONAL	5	3,391	2	0
Total	2,151	3,391	414	0

Precinct	YES (NON)		(NON)		Total Votes
0466 LONGMORE					
EARLY VOTE	308	76.24%	96	23.76%	404
ELECTION DAY	77	59.23%	53	40.77%	130
PROVISIONAL	1	100.00%	0	0.00%	1
Total	386	72.15%	149	27.85%	535
0468 LOS ALAMOS					
EARLY VOTE	866	66.11%	444	33.89%	1,310
ELECTION DAY	156	56.93%	118	43.07%	274
PROVISIONAL	1	50.00%	1	50.00%	2
Total	1,023	64.50%	563	35.50%	1,586
0500 MCAFEE PLACE					
EARLY VOTE	305	64.62%	167	35.38%	472
ELECTION DAY	54	65.06%	29	34.94%	83
PROVISIONAL	1	100.00%	0	0.00%	1
Total	360	64.75%	196	35.25%	556
0510 MESA GRAND					
EARLY VOTE	399	70.49%	167	29.51%	566
ELECTION DAY	82	60.29%	54	39.71%	136
PROVISIONAL	0		0		0
Total	481	68.52%	221	31.48%	702
0511 MESA LINDA					
EARLY VOTE	588	65.26%	313	34.74%	901
ELECTION DAY	134	65.05%	72	34.95%	206
PROVISIONAL	3	100.00%	0	0.00%	3
Total	725	65.32%	385	34.68%	1,110
0512 MESA VISTA					
EARLY VOTE	1,015	69.62%	443	30.38%	1,458
ELECTION DAY	163	59.06%	113	40.94%	276
PROVISIONAL	2	66.67%	1	33.33%	3
Total	1,180	67.93%	557	32.07%	1,737

Precinct	Times Cast	Registered Voters	Undervotes	Overvotes
0561 NVP 15				
EARLY VOTE	0	0	0	0
ELECTION DAY	0	0	0	0
PROVISIONAL	0	0	0	0
Total	0	0	0	0
0568 NVP 21				
EARLY VOTE	0	0	0	0
ELECTION DAY	0	0	0	0
PROVISIONAL	0	0	0	0
Total	0	0	0	0
0578 OAK PARK				
EARLY VOTE	356	1,221	70	0
ELECTION DAY	100	1,221	14	1
PROVISIONAL	2	1,221	0	0
Total	458	1,221	84	1
0583 OASIS				
EARLY VOTE	828	1,723	146	1
ELECTION DAY	188	1,723	45	0
PROVISIONAL	2	1,723	0	0
Total	1,018	1,723	191	1
0585 OLD WEST				
EARLY VOTE	1,520	3,271	257	0
ELECTION DAY	348	3,271	91	0
PROVISIONAL	4	3,271	1	0
Total	1,872	3,271	349	0
0597 OVAL				
EARLY VOTE	1,253	2,270	248	0
ELECTION DAY	281	2,270	63	0
PROVISIONAL	2	2,270	1	0
Total	1,536	2,270	312	0

Precinct	YES (NON)		NON)		Total Votes
0561 NVP 15					
EARLY VOTE	0		0		0
ELECTION DAY	0		0		0
PROVISIONAL	0		0		0
Total	0		0		0
0568 NVP 21					
EARLY VOTE	0		0		0
ELECTION DAY	0		0		0
PROVISIONAL	0		0		0
Total	0		0		0
0578 OAK PARK					
EARLY VOTE	204	71.33%	82	28.67%	286
ELECTION DAY	58	68.24%	27	31.76%	85
PROVISIONAL	2	100.00%	0	0.00%	2
Total	264	70.78%	109	29.22%	373
0583 OASIS					
EARLY VOTE	478	70.19%	203	29.81%	681
ELECTION DAY	96	67.13%	47	32.87%	143
PROVISIONAL	1	50.00%	1	50.00%	2
Total	575	69.61%	251	30.39%	826
0585 OLD WEST					
EARLY VOTE	855	67.70%	408	32.30%	1,263
ELECTION DAY	163	63.42%	94	36.58%	257
PROVISIONAL	1	33.33%	2	66.67%	3
Total	1,019	66.91%	504	33.09%	1,523
0597 OVAL					
EARLY VOTE	728	72.44%	277	27.56%	1,005
ELECTION DAY	127	58.26%	91	41.74%	218
PROVISIONAL	0	0.00%	1	100.00%	1
Total	855	69.85%	369	30.15%	1,224

	t	T	S	
Precinct	Times Cast	Registered Voters	Undervotes	Overvotes
0598 PAINTED MOUNTAIN				
EARLY VOTE	1,540	2,619	276	1
ELECTION DAY	289	2,619	69	0
PROVISIONAL	5	2,619	3	0
Total	1,834	2,619	348	1
0602 PALM GARDENS				
EARLY VOTE	193	485	26	0
ELECTION DAY	50	485	9	0
PROVISIONAL	2	485	1	0
Total	245	485	36	0
0603 PALM HARBOR				
EARLY VOTE	675	1,612	121	0
ELECTION DAY	155	1,612	28	0
PROVISIONAL	3	1,612	2	0
Total	833	1,612	151	0
0605 PALM SHADOWS				
EARLY VOTE	1,314	2,778	248	0
ELECTION DAY	269	2,778	59	0
PROVISIONAL	5	2,778	1	0
Total	1,588	2,778	308	0
0621 PARKWOOD				
EARLY VOTE	1,206	2,118	268	0
ELECTION DAY	269	2,118	66	0
PROVISIONAL	1	2,118	1	0
Total	1,476	2,118	335	0
0632 PENNY LANE				
EARLY VOTE	458	1,360	77	0
ELECTION DAY	101	1,360	27	0
PROVISIONAL	2	1,360	0	0
Total	561	1,360	104	0

Precinct	YES (NON)		NON)		Total Votes
0598 PAINTED MOUNTAIN					
EARLY VOTE	891	70.55%	372	29.45%	1,263
ELECTION DAY	129	58.64%	91	41.36%	220
PROVISIONAL	2	100.00%	0	0.00%	2
Total	1,022	68.82%	463	31.18%	1,485
0602 PALM GARDENS					
EARLY VOTE	111	66.47%	56	33.53%	167
ELECTION DAY	24	58.54%	17	41.46%	41
PROVISIONAL	0	0.00%	1	100.00%	1
Total	135	64.59%	74	35.41%	209
0603 PALM HARBOR					
EARLY VOTE	374	67.51%	180	32.49%	554
ELECTION DAY	77	60.63%	50	39.37%	127
PROVISIONAL	1	100.00%	0	0.00%	1
Total	452	66.28%	230	33.72%	682
0605 PALM SHADOWS					
EARLY VOTE	758	71.11%	308	28.89%	1,066
ELECTION DAY	138	65.71%	72	34.29%	210
PROVISIONAL	3	75.00%	1	25.00%	4
Total	899	70.23%	381	29.77%	1,280
0621 PARKWOOD					
EARLY VOTE	683	72.81%	255	27.19%	938
ELECTION DAY	125	61.58%	78	38.42%	203
PROVISIONAL	0		0		0
Total	808	70.82%	333	29.18%	1,141
0632 PENNY LANE					
EARLY VOTE	248	65.09%	133	34.91%	381
ELECTION DAY	49	66.22%	25	33.78%	74
PROVISIONAL	2	100.00%	0	0.00%	2
Total	299	65.43%	158	34.57%	457

Precinct	Times Cast	Registered Voters	Undervotes	Overvotes
0640 PILGRIM				
EARLY VOTE	2,979	5,837	467	0
ELECTION DAY	560	5,837	129	0
PROVISIONAL	22	5,837	3	0
Total	3,561	5,837	599	0
0656 PORTER				
EARLY VOTE	1,241	2,685	189	0
ELECTION DAY	274	2,685	47	0
PROVISIONAL	8	2,685	3	0
Total	1,523	2,685	239	0
0658 PORTOBELLO				
EARLY VOTE	1,636	2,799	289	1
ELECTION DAY	267	2,799	62	0
PROVISIONAL	3	2,799	1	0
Total	1,906	2,799	352	1
0676 RED MOUNTAIN				
EARLY VOTE	2,418	3,661	396	0
ELECTION DAY	429	3,661	76	0
PROVISIONAL	0	3,661	0	0
Total	2,847	3,661	472	0
0680 REED PARK				
EARLY VOTE	626	1,640	103	0
ELECTION DAY	151	1,640	28	0
PROVISIONAL	4	1,640	1	0
Total	781	1,640	132	0
0683 REGAL				
EARLY VOTE	2,030	2,670	306	0
ELECTION DAY	265	2,670	56	0
PROVISIONAL	1	2,670	1	0
Total	2,296	2,670	363	0

Precinct	YES (NON)		NON)		Total Votes
0640 PILGRIM					
EARLY VOTE	1,833	72.97%	679	27.03%	2,512
ELECTION DAY	263	61.02%	168	38.98%	431
PROVISIONAL	11	57.89%	8	42.11%	19
Total	2,107	71.13%	855	28.87%	2,962
0656 PORTER					
EARLY VOTE	728	69.20%	324	30.80%	1,052
ELECTION DAY	147	64.76%	80	35.24%	227
PROVISIONAL	3	60.00%	2	40.00%	5
Total	878	68.38%	406	31.62%	1,284
0658 PORTOBELLO					
EARLY VOTE	1,027	76.30%	319	23.70%	1,346
ELECTION DAY	140	68.29%	65	31.71%	205
PROVISIONAL	2	100.00%	0	0.00%	2
Total	1,169	75.27%	384	24.73%	1,553
0676 RED MOUNTAIN					
EARLY VOTE	1,468	72.60%	554	27.40%	2,022
ELECTION DAY	233	66.01%	120	33.99%	353
PROVISIONAL	0		0		0
Total	1,701	71.62%	674	28.38%	2,375
0680 REED PARK					
EARLY VOTE	347	66.35%	176	33.65%	523
ELECTION DAY	73	59.35%	50	40.65%	123
PROVISIONAL	3	100.00%	0	0.00%	3
Total	423	65.18%	226	34.82%	649
0683 REGAL					
EARLY VOTE	1,264	73.32%	460	26.68%	1,724
ELECTION DAY	130	62.20%	79	37.80%	209
PROVISIONAL	0		0		0
Total	1,394	72.12%	539	27.88%	1,933

Precinct	Times Cast	Registered Voters	Undervotes	Overvotes
0695 RIVERVIEW				
EARLY VOTE	1,565	3,426	312	0
ELECTION DAY	345	3,426	78	1
PROVISIONAL	3	3,426	0	0
Total	1,913	3,426	390	1
0697 ROADMASTER				
EARLY VOTE	741	1,496	145	0
ELECTION DAY	194	1,496	43	0
PROVISIONAL	4	1,496	1	0
Total	939	1,496	189	0
0723 SAN MICHELLE				
EARLY VOTE	2,859	5,266	545	0
ELECTION DAY	578	5,266	142	0
PROVISIONAL	5	5,266	1	0
Total	3,442	5,266	688	0
0725 SAN MONTEGO				
EARLY VOTE	147	319	34	0
ELECTION DAY	37	319	7	0
PROVISIONAL	0	319	0	0
Total	184	319	41	0
0752 SHEFFIELD				
EARLY VOTE	252	458	52	0
ELECTION DAY	47	458	13	0
PROVISIONAL	2	458	2	0
Total	301	458	67	0
0792 STRADA				
EARLY VOTE	40	84	5	0
ELECTION DAY	4	84	1	0
PROVISIONAL	0	84	0	0
Total	44	84	6	0

Precinct	YES (NON)		NON)		Total Votes
0695 RIVERVIEW					
EARLY VOTE	925	73.82%	328	26.18%	1,253
ELECTION DAY	178	66.92%	88	33.08%	266
PROVISIONAL	1	33.33%	2	66.67%	3
Total	1,104	72.54%	418	27.46%	1,522
0697 ROADMASTER					
EARLY VOTE	417	69.97%	179	30.03%	596
ELECTION DAY	95	62.91%	56	37.09%	151
PROVISIONAL	2	66.67%	1	33.33%	3
Total	514	68.53%	236	31.47%	750
0723 SAN MICHELLE					
EARLY VOTE	1,716	74.16%	598	25.84%	2,314
ELECTION DAY	275	63.07%	161	36.93%	436
PROVISIONAL	2	50.00%	2	50.00%	4
Total	1,993	72.37%	761	27.63%	2,754
0725 SAN MONTEGO					
EARLY VOTE	81	71.68%	32	28.32%	113
ELECTION DAY	17	56.67%	13	43.33%	30
PROVISIONAL	0		0		0
Total	98	68.53%	45	31.47%	143
0752 SHEFFIELD					
EARLY VOTE	151	75.50%	49	24.50%	200
ELECTION DAY	27	79.41%	7	20.59%	34
PROVISIONAL	0		0		0
Total	178	76.07%	56	23.93%	234
0792 STRADA					
EARLY VOTE	25	71.43%	10	28.57%	35
ELECTION DAY	3	100.00%	0	0.00%	3
PROVISIONAL	0		0		0
Total	28	73.68%	10	26.32%	38

Precinct	Times Cast	Registered Voters	Undervotes	Overvotes
0801 SUN TRAILS				
EARLY VOTE	2,424	4,799	408	0
ELECTION DAY	526	4,799	100	0
PROVISIONAL	10	4,799	0	0
Total	2,960	4,799	508	0
0810 SUNLAND VILLAGE				
EARLY VOTE	3,584	5,782	618	1
ELECTION DAY	566	5,782	104	0
PROVISIONAL	1	5,782	0	0
Total	4,151	5,782	722	1
0833 TIERRA ESTE				
EARLY VOTE	1,168	2,136	232	1
ELECTION DAY	226	2,136	48	1
PROVISIONAL	7	2,136	3	0
Total	1,401	2,136	283	2
0840 TONTO				
EARLY VOTE	2,418	4,376	397	0
ELECTION DAY	554	4,376	119	0
PROVISIONAL	4	4,376	0	0
Total	2,976	4,376	516	0
0848 TRES				
EARLY VOTE	0	0	0	0
ELECTION DAY	0	0	0	0
PROVISIONAL	0	0	0	0
Total	0	0	0	0
0861 USERY PASS				
EARLY VOTE	1,103	1,638	201	0
ELECTION DAY	181	1,638	54	0
PROVISIONAL	2	1,638	0	0
Total	1,286	1,638	255	0

					11/21/2022 5:
Precinct	YES (NON)		(NON)		Total Votes
0801 SUN TRAILS					
EARLY VOTE	1,414	70.14%	602	29.86%	2,016
ELECTION DAY	254	59.62%	172	40.38%	426
PROVISIONAL	8	80.00%	2	20.00%	10
Total	1,676	68.35%	776	31.65%	2,452
0810 SUNLAND VILLAGE					
EARLY VOTE	2,142	72.24%	823	27.76%	2,965
ELECTION DAY	246	53.25%	216	46.75%	462
PROVISIONAL	0	0.00%	1	100.00%	1
Total	2,388	69.66%	1,040	30.34%	3,428
0833 TIERRA ESTE					
EARLY VOTE	657	70.27%	278	29.73%	935
ELECTION DAY	103	58.19%	74	41.81%	177
PROVISIONAL	3	75.00%	1	25.00%	4
Total	763	68.37%	353	31.63%	1,116
0840 TONTO					
EARLY VOTE	1,405	69.52%	616	30.48%	2,021
ELECTION DAY	227	52.18%	208	47.82%	435
PROVISIONAL	1	25.00%	3	75.00%	4
Total	1,633	66.38%	827	33.62%	2,460
0848 TRES					
EARLY VOTE	0		0		0
ELECTION DAY	0		0		0
PROVISIONAL	0		0		0
Total	0		0		0
0861 USERY PASS					
EARLY VOTE	636	70.51%	266	29.49%	902
ELECTION DAY	79	62.20%	48	37.80%	127
PROVISIONAL	1	50.00%	1	50.00%	2
Total	716	69.45%	315	30.55%	1,031

Precinct	Times Cast	Registered Voters	Undervotes	Overvotes
0863 VALENCIA GROVES				
EARLY VOTE	1,650	3,186	293	0
ELECTION DAY	347	3,186	74	0
PROVISIONAL	. 0	3,186	0	0
Total	1,997	3,186	367	0
0886 WATER WORKS				
EARLY VOTE	1,871	3,322	349	0
ELECTION DAY	401	3,322	80	1
PROVISIONAL	. 2	3,322	1	0
Total	2,274	3,322	430	1
0901 WESTWOOD				
EARLY VOTE	1,334	2,811	206	0
ELECTION DAY	291	2,811	55	0
PROVISIONAL	. 5	2,811	1	0
Total	1,630	2,811	262	0
0909 WIER				
EARLY VOTE	802	1,344	130	0
ELECTION DAY	102	1,344	22	0
PROVISIONAL	. 1	1,344	0	0
Total	905	1,344	152	0
0916 WILLIAMS FIELD				
EARLY VOTE	1,624	3,032	289	0
ELECTION DAY	350	3,032	71	0
PROVISIONAL	. 10	3,032	3	0
Total	1,984	3,032	363	0
0927 WOODGLEN				
EARLY VOTE	1,984	3,625	370	0
ELECTION DAY	392	3,625	105	0
PROVISIONAL	. 5	3,625	1	0
Total	2,381	3,625	476	0
Election Wide - Total	174,444	274,020	31,820	35
County - Total	174,444	274,020	31,820	35

					ស្ត
	ź		ź		Total Votes
Precinct	YES (NON)		(NON)		Tota
0863 VALENCIA GROVES					
EARLY VOTE	916	67.50%	441	32.50%	1,357
ELECTION DAY	143	52.38%	130	47.62%	273
PROVISIONAL	0		0		0
Total	1,059	64.97%	571	35.03%	1,630
0886 WATER WORKS					
EARLY VOTE	1,099	72.21%	423	27.79%	1,522
ELECTION DAY	209	65.31%	111	34.69%	320
PROVISIONAL	1	100.00%	0	0.00%	1
Total	1,309	71.03%	534	28.97%	1,843
0901 WESTWOOD					
EARLY VOTE	860	76.24%	268	23.76%	1,128
ELECTION DAY	178	75.42%	58	24.58%	236
PROVISIONAL	1	25.00%	3	75.00%	4
Total	1,039	75.95%	329	24.05%	1,368
0909 WIER					
EARLY VOTE	517	76.93%	155	23.07%	672
ELECTION DAY	56	70.00%	24	30.00%	80
PROVISIONAL	1	100.00%	0	0.00%	1
Total	574	76.23%	179	23.77%	753
0916 WILLIAMS FIELD					
EARLY VOTE	989	74.08%	346	25.92%	1,335
ELECTION DAY	194	69.53%	85	30.47%	279
PROVISIONAL	6	85.71%	1	14.29%	7
Total	1,189	73.35%	432	26.65%	1,621
0927 WOODGLEN					
EARLY VOTE	1,167	72.30%	447	27.70%	1,614
ELECTION DAY	179	62.37%	108	37.63%	287
PROVISIONAL	3	75.00%	1	25.00%	4
Total	1,349	70.81%	556	29.19%	1,905
Election Wide - Total	99,392	69.71%	43,197	30.29%	142,589
County - Total	99,392	69.71%	43,197	30.29%	142,589







Reason Code	Description		Count
BS	Bad Signature		2
NS	No Signature		1
L	Returned Late		1
		PRECINCT #0026 TOTAL	4

PRECINCT #0028

Reason Code	Description		Count
BS	Bad Signature		3
NS	No Signature		3
L	Returned Late		2
		PRECINCT #0028 TOTAL	8

PRECINCT #0042

Reason Code	Description		Count
BS	Bad Signature		4
NS	No Signature		1
		PRECINCT #0042 TOTAL	5

PRECINCT #0047

Reason Code	Description		Count
BS	Bad Signature		1
NS	No Signature		3
		PRECINCT #0047 TOTAL	4

PRECINCT #0047 TOTAL

PRECINCT #0066

Reason Code	Description	Count
BS	Bad Signature	1
NS	No Signature	1

PRECINCT #0066 TOTAL

2

Reason Code	Description	Count
BS	Bad Signature	2





NS	No Signature		2
L	Returned Late		1
		PRECINCT #0081 TOTAL	5
		PRECINCT #0099	
Reason Code	Description		Count
BS	Bad Signature		4
		PRECINCT #0099 TOTAL	4
		PRECINCT #0102	
Reason Code	Description		Count
BS	Bad Signature		2
NS	No Signature		5
L	Returned Late		2
		PRECINCT #0102 TOTAL	9
		PRECINCT #0111	
Reason Code	Description		Count
BS	Bad Signature		1
		PRECINCT #0111 TOTAL	1
		PRECINCT #0118	
Reason Code	Description		Count
DC	Pad Signatura		1

Reason Code	Description		Count
BS	Bad Signature		1
NS	No Signature		2
L	Returned Late		1
		PRECINCT #0118 TOTAL	4

Reason Code	Description		Count
BS	Bad Signature		4
NS	No Signature		1
L	Returned Late		3
		PRECINCT #0133 TOTAL	8





Reason Code	Description		Count
BS	Bad Signature		2
NS	No Signature		7
L	Returned Late		3
		PRECINCT #0134 TOTAL	12

PRECINCT #0140

Reason Code	Description		Count
NS	No Signature		1
		PRECINCT #0140 TOTAL	1

PRECINCT #0141			
Reason Code	Description		Count
BS	Bad Signature		1
L	Returned Late		1
		PRECINCT #0141 TOTAL	2

PRECINCT #0145

Reason Code	Description		Count
NS	No Signature		1
		PRECINCT #0145 TOTAL	1

Reason Code	Description		Count
BS	Bad Signature		1
NS	No Signature		1
		PRECINCT #0177 TOTAL	2





PRECINCT #0185			
Reason Code	Description		Count
BS	Bad Signature		2
NS	No Signature		1
L	Returned Late		3
		PRECINCT #0185 TOTAL	6

PRECINCT #0186

Reason Code	Description		Count
NS	No Signature		4
		PRECINCT #0186 TOTAL	4

PRECINCT #0195			
Reason Code	Description		Count
NS	No Signature		1
		PRECINCT #0195 TOTAL	1

PRECINCT #0205

Reason Code	Description	Count
BS	Bad Signature	2
NS	No Signature	1
L	Returned Late	1

PRECINCT #0205 TOTAL

Reason Code	Description		Count
NS	No Signature		3
		PRECINCT #0211 TOTAL	3





PRECINCT #0230

Reason Code	Description		Count
BS	Bad Signature		2
NS	No Signature		3
L	Returned Late		2
		PRECINCT #0230 TOTAL	7

PRECINCT #0230 TOTAL

PRECINCT #0241

Reason Code	Description		Count
BS	Bad Signature		4
NS	No Signature		3
L	Returned Late		2
		PRECINCT #0241 TOTAL	9

PRECINCT #0248

Reason Code	Description		Count
BS	Bad Signature		2
NS	No Signature		2
L	Returned Late		1
		PRECINCT #0248 TOTAL	5

PRECINCT #0249

Reason Code	Description	Count
BS	Bad Signature	2
NS	No Signature	1
L	Returned Late	5

PRECINCT #0249 TOTAL

PRECINCT #0257

Reason Code	Description		Count
BS	Bad Signature		1
L	Returned Late		2
		PRECINCT #0257 TOTAL	3

8





By City District - Me Mesa

PRECINCT #0262 **Reason Code** Description Count 4 BS **Bad Signature** 3 NS No Signature PRECINCT #0262 TOTAL 7 PRECINCT #0263 aasan Cada Description **>** - - - - - 4

Reason Code	Description		Count
L	Returned Late		3
		PRECINCT #0263 TOTAL	3

PRECINCT #0264

Reason Code	Description		Count
BS	Bad Signature		2
NS	No Signature		3
L	Returned Late		2
		PRECINCT #0264 TOTAL	7

PRECINCT #0265

Reason Code	Description		Count
BS	Bad Signature		1
L	Returned Late		1
		PRECINCT #0265 TOTAL	2

PRECINCT #0268

Reason Code	Description	Count
BS	Bad Signature	2
NS	No Signature	1
L	Returned Late	4

PRECINCT #0268 TOTAL

7

Reason Code	Description	Count
BS	Bad Signature	4
NS	No Signature	1



L





Nov 8 2022 General Election

By City District - Me Mesa

Returned Late

PRECINCT #0270 TOTAL

PRECINCT #0277

Reason Code	Description		Count
BS	Bad Signature		2
NS	No Signature		2
L	Returned Late		1
		PRECINCT #0277 TOTAL	5

PRECINCT #0279

Reason Code	Description	Count
BS	Bad Signature	2
NS	No Signature	1
L	Returned Late	2
		F

PRECINCT #0279 TOTAL

5

PRECINCT #0280

Reason Code	Description		Count
BS	Bad Signature		2
L	Returned Late		5
		PRECINCT #0280 TOTAL	7

Reason Code	Description		Count
BS	Bad Signature		1
NS	No Signature		2
		PRECINCT #0295 TOTAL	3







By City District - Me Mesa

PRECINCT #0303

Reason Code	Description		Count
BS	Bad Signature		3
NS	No Signature		1
		PRECINCT #0303 TOTAL	4

PRECINCT #0307

Reason Code	Description		Count
BS	Bad Signature		2
L	Returned Late		1
		PRECINCT #0307 TOTAL	3

PRECINCT #0321

Reason Code	Description		Count
BS	Bad Signature		6
NS	No Signature		2
L	Returned Late		3
		PRECINCT #0321 TOTAL	11

PRECINCT #0325

Reason Code	Description		Count
NS	No Signature		6
L	Returned Late		2
		PRECINCT #0325 TOTAL	8

PRECINCT #0336

Reason Code	Description		Count
BS	Bad Signature		2
NS	No Signature		3
L	Returned Late		2
		PRECINCT #0336 TOTAL	7

PRECINCT #0336 TOTAL

Reason Code	Description	Count
BS	Bad Signature	8





		PRECINCT #0342 TOTAL	12
L	Returned Late		1
NS	No Signature		3

Reason Code	Description		Count
BS	Bad Signature		2
NS	No Signature		2
L	Returned Late		5
		PRECINCT #0344 TOTAL	9

PRECINCT #0344 TOTAL

PRECINCT #0351

Reason Code	Description		Count
BS	Bad Signature		2
NS	No Signature		4
L	Returned Late		1
		PRECINCT #0351 TOTAL	7

PRECINCT #0351 TOTAL

PRECINCT #0362

Reason Code	Description		Count
NS	No Signature		4
		PRECINCT #0362 TOTAL	4

Reason Code	Description		Count
BS	Bad Signature		5
NS	No Signature		2
L	Returned Late		3
		PRECINCT #0364 TOTAL	10





PRECINCT #	#0375
------------	--------------

Reason Code	Description		Count
BS	Bad Signature		2
NS	No Signature		2
L	Returned Late		2
		PRECINCT #0375 TOTAL	6

PRECINCT #0394

Reason Code	Description		Count
BS	Bad Signature		6
L	Returned Late		4
		PRECINCT #0394 TOTAL	10

PRECINCT #0422

Reason Code	Description		Count
BS	Bad Signature		2
		PRECINCT #0422 TOTAL	2

PRECINCT #0438

Reason Code	Description		Count
BS	Bad Signature		2
NS	No Signature		2
L	Returned Late		7
		PRECINCT #0438 TOTAL	11

PRECINCT #0438 TOTAL

PRECINCT #0444

Reason Code	Description		Count
BS	Bad Signature		6
NS	No Signature		1
L	Returned Late		3
		PRECINCT #0444 TOTAL	10

PRECINCT #0444 TOTAL

PRECINCT #0445			
Reason Code	Description	Count	
BS	Bad Signature	3	





NS No Signature 1 L Returned Late 1			PRECINCT #0445 TOTAL	5
NS No Signature 1	L	Returned Late		1
	NS	No Signature		1

Reason Code	Description		Count
BS	Bad Signature		6
NS	No Signature		3
L	Returned Late		3
		PRECINCT #0456 TOTAL	12

PRECINCT #0456 TOTAL

PRECINCT #0464

Reason Code	Description		Count
BS	Bad Signature		2
NS	No Signature		6
L	Returned Late		1
		PRECINCT #0464 TOTAL	9

PRECINCT #0464 TOTAL

PRECINCT #0466

Reason Code	Description		Count
BS	Bad Signature		2
		PRECINCT #0466 TOTAL	2

PRECINCT #0468

Reason Code	Description		Count
BS	Bad Signature		4
NS	No Signature		1
L	Returned Late		3
		PRECINCT #0468 TOTAL	8

Reason Code	Description		Count
BS	Bad Signature		1
		PRECINCT #0500 TOTAL	1







By City District - Me Mesa

PRECINCT #0510

Reason Code	Description		Count
BS	Bad Signature		3
L	Returned Late		1
		PRECINCT #0510 TOTAL	4

Reason Code	Description		Count
BS	Bad Signature		3
NS	No Signature		1
L	Returned Late		1
		PRECINCT #0511 TOTAL	5

PRECINCT #0511

PRECINCT #0512

Reason Code	Description		Count
BS	Bad Signature		5
NS	No Signature		2
L	Returned Late		2
		PRECINCT #0512 TOTAL	9

PRECINCT #0512 TOTAL

PRECINCT #0578

Reason Code	Description		Count
NS	No Signature		2
		PRECINCT #0578 TOTAL	2

Reason Code	Description		Count
L	Returned Late		1
		PRECINCT #0583 TOTAL	1





By City District - Me Mesa

		PRECINCT #0585	
Reason Code	Description		Count
BS	Bad Signature		7
L	Returned Late		2
		PRECINCT #0585 TOTAL	9
		PRECINCT #0597	
Reason Code	Description		Count
L	Returned Late		1
		PRECINCT #0597 TOTAL	1
		PRECINCT #0598	
Reason Code	Description		Count
BS	Bad Signature		4
NS	No Signature		1
		PRECINCT #0598 TOTAL	5
		PRECINCT #0602	
Reason Code	Description		Count
BS	Bad Signature		1
		PRECINCT #0602 TOTAL	1
		PRECINCT #0605	
Reason Code	Description		Count
BS	Bad Signature		4
NS	No Signature		1
L	Returned Late		3
		PRECINCT #0605 TOTAL	8
		PRECINCT #0621	
Reason Code	Description		Count
BS	Bad Signature		2
		PRECINCT #0621 TOTAL	2







By City District - Me Mesa

PRECINCT #0632

Reason Code	Description		Count
BS	Bad Signature		1
NS	No Signature		3
		PRECINCT #0632 TOTAL	4

PRECINCT #0640

Reason Code	Description		Count
BS	Bad Signature		3
NS	No Signature		1
L	Returned Late		1
		PRECINCT #0640 TOTAL	5

PRECINCT #0640 TOTAL

PRECINCT #0656

Reason Code	Description		Count
BS	Bad Signature		2
NS	No Signature		2
		PRECINCT #0656 TOTAL	4

PRECINCT #0658

Description	Count
Bad Signature	1
No Signature	2
Returned Late	1
	Bad Signature No Signature

PRECINCT #0658 TOTAL

PRECINCT #0676

Reason Code	Description		Count
BS	Bad Signature		3
NS	No Signature		4
L	Returned Late		2
		PRECINCT #0676 TOTAL	9

Λ





Nov 8 2022 General Election By City District - Me Mesa

PRECINCT #0683

Reason Code	Description		Count
BS	Bad Signature		3
NS	No Signature		3
L	Returned Late		2
		PRECINCT #0683 TOTAL	8

PRECINCT #0683 TOTAL

PRECINCT #0695

Reason Code	Description		Count
BS	Bad Signature		4
NS	No Signature		2
L	Returned Late		1
		PRECINCT #0695 TOTAL	7

PRECINCT #0697

Reason Code	Description		Count
BS	Bad Signature		5
L	Returned Late		2
		PRECINCT #0697 TOTAL	7

Reason Code	Description		Count
BS	Bad Signature		4
NS	No Signature		3
L	Returned Late		4
		PRECINCT #0723 TOTAL	11

PRECINCT #0723

Reason Code	Description		Count
BS	Bad Signature		6
L	Returned Late		1
		PRECINCT #0801 TOTAL	7







By City District - Me Mesa

PRE	CINCT	#0810

Reason Code	Description	Count
BS	Bad Signature	9
NS	No Signature	3
		40

PRECINCT #0810 TOTAL	
----------------------	--

1	2

		PRECINCT #0833	
Reason Code	Description		Count
BS	Bad Signature		6
NS	No Signature		1
		PRECINCT #0833 TOTAL	7

		PRECINCT #0840	
Reason Code	Description		Count
BS	Bad Signature		6
		PRECINCT #0840 TOTAL	6

PRECINCT	#0861
----------	--------------

Reason Code	Description	Cou	nt
NS	No Signature		1
		PRECINCT #0861 TOTAL	1

PRECINCT #0863

Reason Code	Description		Count
BS	Bad Signature		5
		PRECINCT #0863 TOTAL	5

Reason Code	Description		Count
BS	Bad Signature		2
NS	No Signature		2
		PRECINCT #0886 TOTAL	4







By City District - Me Mesa

PRECINCT #0901

Reason Code	Description	Count
BS	Bad Signature	5
L	Returned Late	2

PRECINCT #0901 TOTAL

PRECINCT #0909

Reason Code	Description		Count
NS	No Signature		1
L	Returned Late		1
		PRECINCT #0909 TOTAL	2

PRECINCT #0916

Reason Code	Description		Count
BS	Bad Signature		1
NS	No Signature		1
		PRECINCT #0916 TOTAL	2

PRECINCT #0927

Reason Code	Description		Count
BS	Bad Signature		2
NS	No Signature		2
		PRECINCT #0927 TOTAL	4

SUMMARY - ALL PRECINCTS

Reason Code	Description		Count
BS	Bad Signature		227
NS	No Signature		142
		Total Rejected	369
L	Returned Late		122
		Total Rejected + Late	491



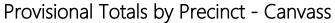
Me Mesa City



		PRECINCT #0026	
Counted	Reason Code	Description	Count
Yes			
	A	ACCEPTED	4
		Total Y	′es 4
No			
	B10	YOU ARE NOT REGISTERED TO VOTE	6
	B12	YOU WERE NOT ELIGIBLE TO VOTE IN THIS ELECTION	4
		Total	No 10
		PRECINCT #0026 TOT	AL 14
		PRECINCT #0028	
Counted	Reason Code	Description	Count
Yes			
	A	ACCEPTED	10
		Total Y	/es 10
No			

	PRECINCT #0028 TOTAL	
	Total No	4
B17	CONDITIONAL PROVISIONAL - SUFFICIENT ID NOT PROVIDED BY DEADLINE	1
B12	YOU WERE NOT ELIGIBLE TO VOTE IN THIS ELECTION	2
B10	YOU ARE NOT REGISTERED TO VOTE	1

۱.	ACCEPTED		1
		Total Yes	1
312	YOU WERE NOT ELIGIBLE TO VOTE IN THIS ELECTION		1
		Total No	1
	PRECINCT	#0038 TOTAL	2
51	2		2 YOU WERE NOT ELIGIBLE TO VOTE IN THIS ELECTION



Total Yes

Total No

Total Yes

Total No

Me Mesa City

Count

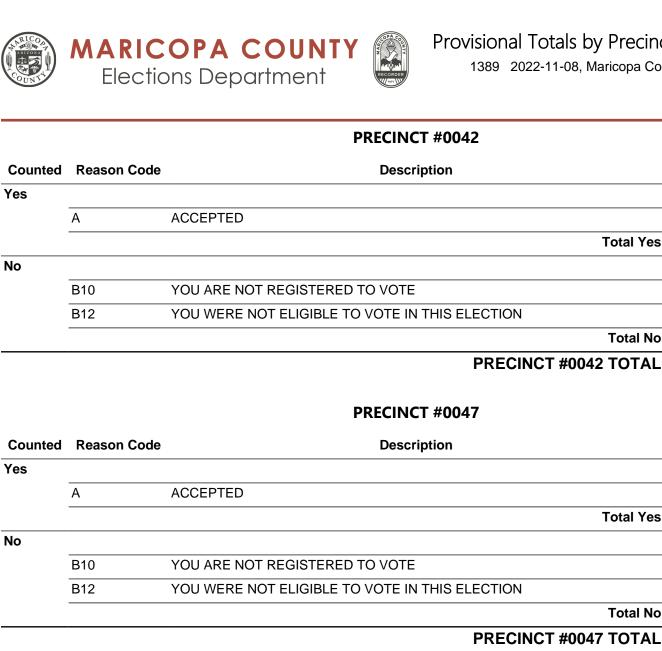
3

3

2

1 3

6



Count

7

7

6

4

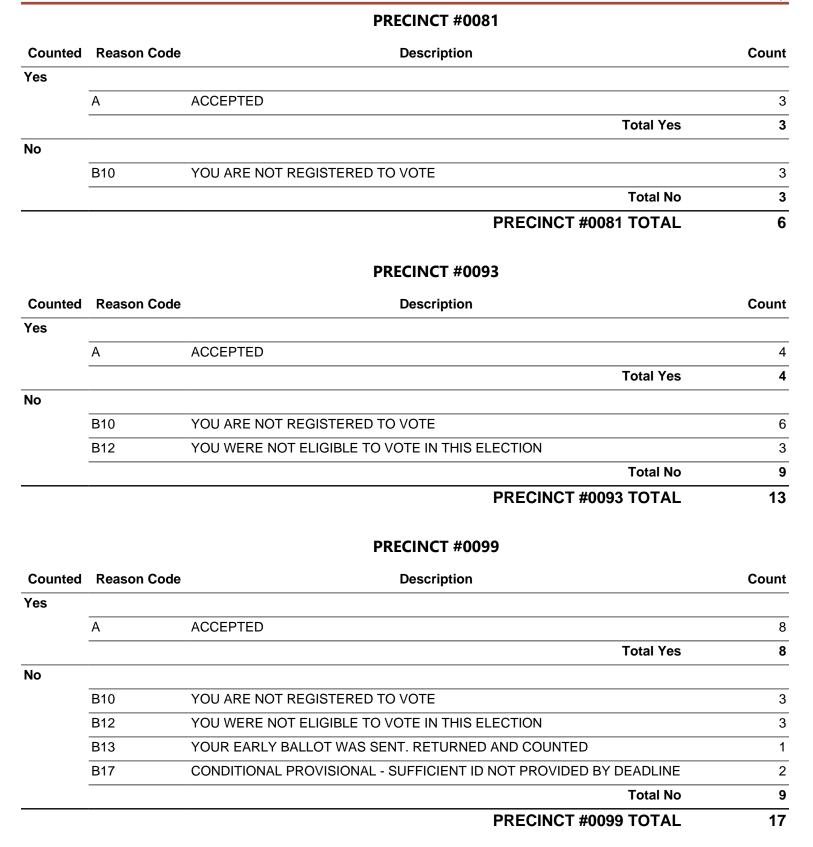
10

17


Counted	Reason Code	Description	Count
Yes			
	A	ACCEPTED	3
		Total Yes	3
No			
	B10	YOU ARE NOT REGISTERED TO VOTE	4
	B12	YOU WERE NOT ELIGIBLE TO VOTE IN THIS ELECTION	1
	B17	CONDITIONAL PROVISIONAL - SUFFICIENT ID NOT PROVIDED BY DEADLINE	2
		Total No	7
		PRECINCT #0066 TOTAL	10

1389 2022-11-08, Maricopa County, Nov 8 2022 General Election

Me Mesa City



MARICOPA COUNTY



Total Yes

Total No

Me Mesa City

Count

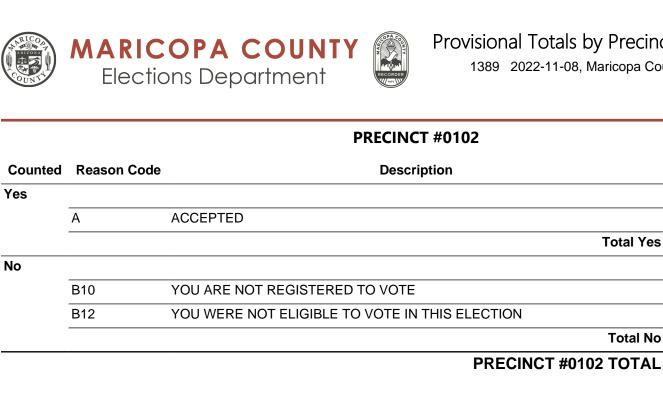
9

9

5 2

7

16



Counted	Reason Code	Description	Count
Yes			
	A	ACCEPTED	2
		Total Yes	2
No			
	B10	YOU ARE NOT REGISTERED TO VOTE	1
		Total No	1
		PRECINCT #0111 TOTAL	3
		PRECINCT #0118	
Counted	Reason Code	Description	Count
Yes			
	A	ACCEPTED	8
		Total Yes	8
No			
	B10	YOU ARE NOT REGISTERED TO VOTE	4
	B17	CONDITIONAL PROVISIONAL - SUFFICIENT ID NOT PROVIDED BY DEADLINE	1
		Total No	5
		PRECINCT #0118 TOTAL	13

1389 2022-11-08, Maricopa County, Nov 8 2022 General Election

Me Mesa City

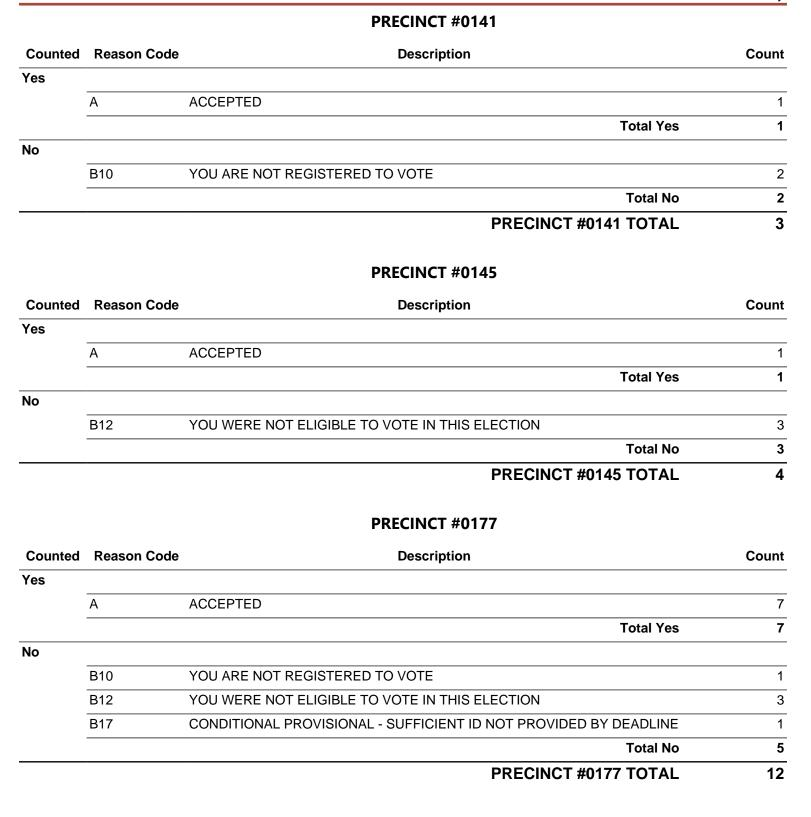


Counted	Reason Code	Description	Count
Yes			
	A	ACCEPTED	3
		Total Yes	3
No			
	B10	YOU ARE NOT REGISTERED TO VOTE	2
	B12	YOU WERE NOT ELIGIBLE TO VOTE IN THIS ELECTION	2
	B17	CONDITIONAL PROVISIONAL - SUFFICIENT ID NOT PROVIDED BY DEADLINE	1
		Total No	5
		PRECINCT #0133 TOTAL	8
		PRECINCT #0134	
Counted	Reason Code	Description	Count
Counted Yes	Reason Code		Count
	Reason Code		Count 8
		Description	
Yes		Description ACCEPTED	8
Yes		Description ACCEPTED	8
Yes	A	Description ACCEPTED Total Yes	8 8
Yes	A B10	Description ACCEPTED Total Yes YOU ARE NOT REGISTERED TO VOTE	8 8 3
	A B10 B12	Description ACCEPTED Total Yes YOU ARE NOT REGISTERED TO VOTE YOU WERE NOT ELIGIBLE TO VOTE IN THIS ELECTION	8 8 3 4

Counted	Reason Code	Description	Count
Yes			
	A	ACCEPTED	8
		Total Yes	8
No			
	B12	YOU WERE NOT ELIGIBLE TO VOTE IN THIS ELECTION	4
	B17	CONDITIONAL PROVISIONAL - SUFFICIENT ID NOT PROVIDED BY DEADLINE	2
		Total No	6
		PRECINCT #0140 TOTAL	14

1389 2022-11-08, Maricopa County, Nov 8 2022 General Election

Me Mesa City



MARICOPA COUNTY



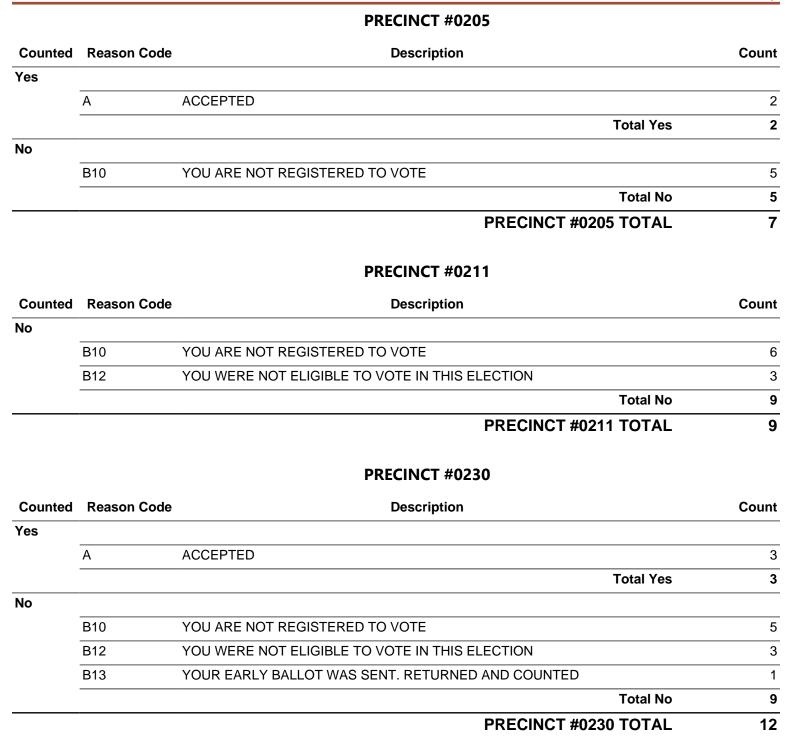
Me Mesa City

		PRECINCT #0185	
Counted	Reason Code	Description	Count
Yes			
	A	ACCEPTED	5
		Total Yes	5
No			
	B10	YOU ARE NOT REGISTERED TO VOTE	4
	B12	YOU WERE NOT ELIGIBLE TO VOTE IN THIS ELECTION	1
	B13	YOUR EARLY BALLOT WAS SENT. RETURNED AND COUNTED	1
	B17	CONDITIONAL PROVISIONAL - SUFFICIENT ID NOT PROVIDED BY DEADLINE	1
		Total No	7
		PRECINCT #0185 TOTAL	12
		PRECINCT #0186	
Counted	Reason Code	Description	Count
Yes			
	A	ACCEPTED	1
		Total Yes	1
No			
	B10	YOU ARE NOT REGISTERED TO VOTE	3
		Total No	3
		PRECINCT #0186 TOTAL	4
		PRECINCT #0195	
Counted	Reason Code	Description	Count
No			
	B12	YOU WERE NOT ELIGIBLE TO VOTE IN THIS ELECTION	1
		Total No	1
		PRECINCT #0195 TOTAL	1

MARICOPA COUNTY



Me Mesa City



MARICOPA COUNTY

1389 2022-11-08, Maricopa County, Nov 8 2022 General Election

Me Mesa City

Count

22 **22**

> 6 2 **8**

30



'es		
	A	ACCEPTED
		Total Yes
No		
	B10	YOU ARE NOT REGISTERED TO VOTE
	B17	CONDITIONAL PROVISIONAL - SUFFICIENT ID NOT PROVIDED BY DEADLINE
		Total No
		PRECINCT #0241 TOTAL

PRECINCT #0248

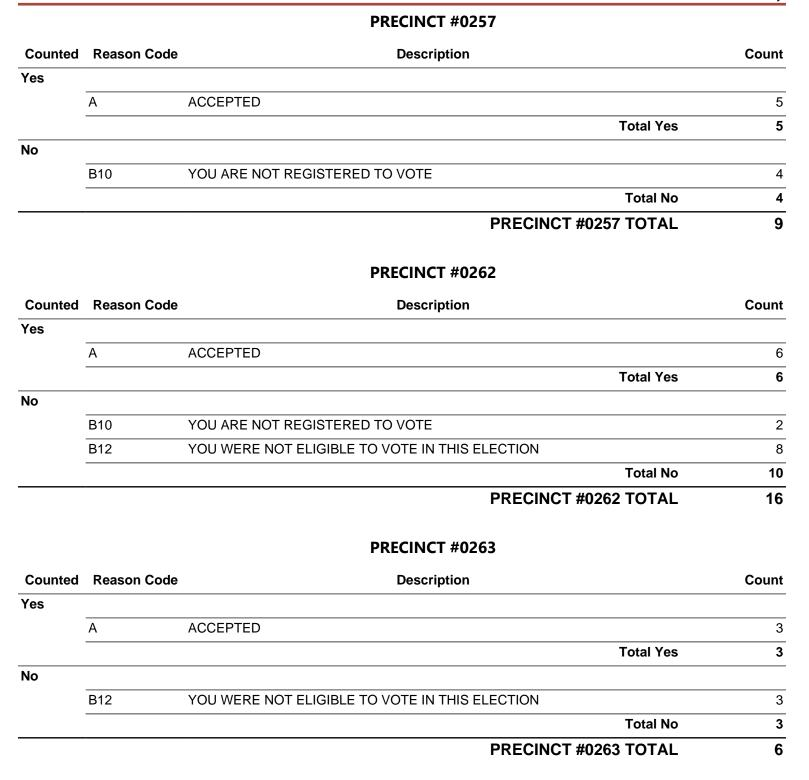
DRECINCT #02/1

Counted	Reason Code	Description	Count
Yes			
	A	ACCEPTED	4
		Total Yes	4
No			
	B10	YOU ARE NOT REGISTERED TO VOTE	5
	B12	YOU WERE NOT ELIGIBLE TO VOTE IN THIS ELECTION	1
		Total No	6
		PRECINCT #0248 TOTAL	10

Counted	Reason Code	Description	Count
Yes			
	A	ACCEPTED	4
		Total Yes	4
No			
	B10	YOU ARE NOT REGISTERED TO VOTE	5
	B12	YOU WERE NOT ELIGIBLE TO VOTE IN THIS ELECTION	6
		Total No	11
		PRECINCT #0249 TOTAL	15

1389 2022-11-08, Maricopa County, Nov 8 2022 General Election

Me Mesa City



MARICOPA COUNTY

1389 2022-11-08, Maricopa County, Nov 8 2022 **General Election**

Me Mesa City

Count

1



ACCEPTED

1 **Total Yes** 1 3 2 CONDITIONAL PROVISIONAL - SUFFICIENT ID NOT PROVIDED BY DEADLINE 5 **Total No** PRECINCT #0264 TOTAL 6 PRECINCT #0265 Counted Reason Code Description Count Yes 1

No			
	B12	YOU WERE NOT ELIGIBLE TO VOTE IN THIS ELECTION	1
	B17	CONDITIONAL PROVISIONAL - SUFFICIENT ID NOT PROVIDED BY DEADLINE	1
		Total No	2
		PRECINCT #0265 TOTAL	3

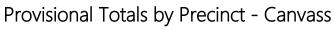
PRECINCT #0265 TOTAL

Total Yes

PRECINCT #0268

Counted	Reason Code	Description	Count
Yes			
	A	ACCEPTED	6
		Total	res 6
No			
	B10	YOU ARE NOT REGISTERED TO VOTE	1
	B12	YOU WERE NOT ELIGIBLE TO VOTE IN THIS ELECTION	2
		Total	No 3
		PRECINCT #0268 TOT	AL 9

А



Me Mesa City




Counted	Reason Code	Description	Count
Yes			
	A	ACCEPTED	10
		Total Yes	10
No			
	B10	YOU ARE NOT REGISTERED TO VOTE	9
	B12	YOU WERE NOT ELIGIBLE TO VOTE IN THIS ELECTION	1
	B17	CONDITIONAL PROVISIONAL - SUFFICIENT ID NOT PROVIDED BY DEADLINE	1
		Total No	11
		PRECINCT #0270 TOTAL	21
		PRECINCT #0277	
Counted	Reason Code	Description	Count
Yes			
	A	ACCEPTED	2
		Total Yes	2
No			
	B10	YOU ARE NOT REGISTERED TO VOTE	1
	B12	YOU WERE NOT ELIGIBLE TO VOTE IN THIS ELECTION	4
	B17	CONDITIONAL PROVISIONAL - SUFFICIENT ID NOT PROVIDED BY DEADLINE	1
		Total No	6
		PRECINCT #0277 TOTAL	8
		PRECINCT #0279	
Counted	Reason Code	Description	Count
Yes			
	A	ACCEPTED	2

No

B12	YOU WERE NOT ELIGIBLE TO VOTE IN THIS ELECTION	2
	Total No	2
	PRECINCT #0279 TOTAL	4

Total Yes

2



Me Mesa City

Count

4

4

3 2

5

9

Count

2

2

2

2

4

Count

1

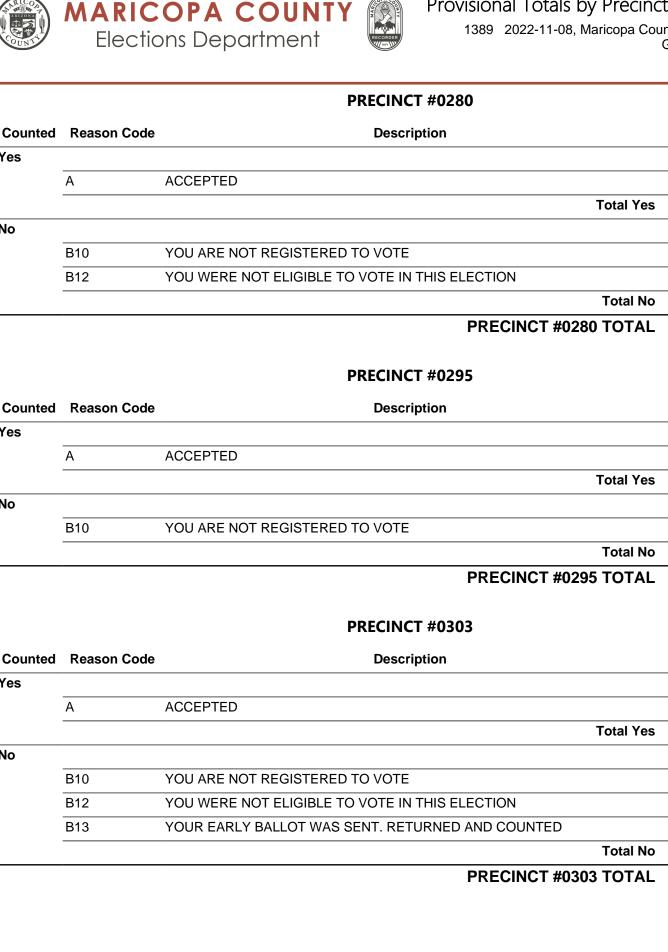
1

5

1

1 7

8



Yes

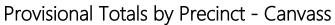
No

Yes

No

Yes

No



Total Yes

Total No

Me Mesa City

Count

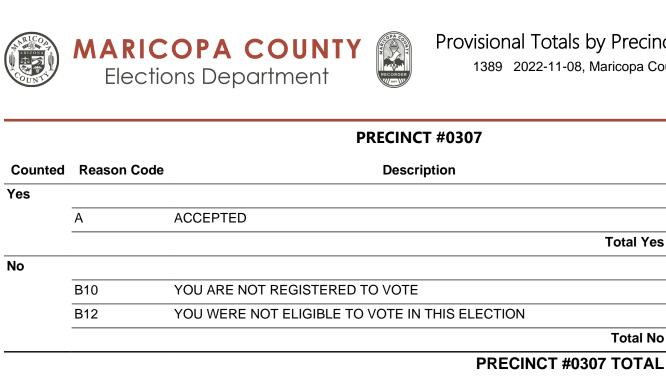
5

5

1

1 2


7



PRECINCT #0321


Counted	Reason Code	Description	Count
Yes			
	A	ACCEPTED	6
		Total Yes	6
No			
	B10	YOU ARE NOT REGISTERED TO VOTE	2
	B12	YOU WERE NOT ELIGIBLE TO VOTE IN THIS ELECTION	1
		Total No	3
		PRECINCT #0321 TOTAL	9

Counted	Reason Code	Description	Count
Yes			
	A	ACCEPTED	14
		Total Yes	14
No			
	B10	YOU ARE NOT REGISTERED TO VOTE	18
	B12	YOU WERE NOT ELIGIBLE TO VOTE IN THIS ELECTION	8
		Total No	26
		PRECINCT #0325 TOTAL	40



Me Mesa City

Count



Yes				
	A	ACCEPTED		11
			Total Yes	11
No				

		Total No	5
B12	YOU WERE NOT ELIGIBLE TO VOTE IN THIS ELECTION		4
B10	YOU ARE NOT REGISTERED TO VOTE		1


PRECINCT #0336 TOTAL

16

PRECINCT #0342

Counted	Reason Code	Description		Count
Yes				
	A	ACCEPTED		3
			Total Yes	3
No				
	B10	YOU ARE NOT REGISTERED TO VOTE		2
	B12	YOU WERE NOT ELIGIBLE TO VOTE IN THIS ELECTION		9
			Total No	11
		PRECINCT #0	342 TOTAL	14

Counted	Reason Code	Description	Count
Yes			
	A	ACCEPTED	6
		Total Ye	es 6
No			
	B10	YOU ARE NOT REGISTERED TO VOTE	2
	B12	YOU WERE NOT ELIGIBLE TO VOTE IN THIS ELECTION	1
		Total N	lo 3
		PRECINCT #0344 TOTA	L 9



Me Mesa City

Count

6

6

2 3

5

11

Count

1

1

1

2

3

Λ

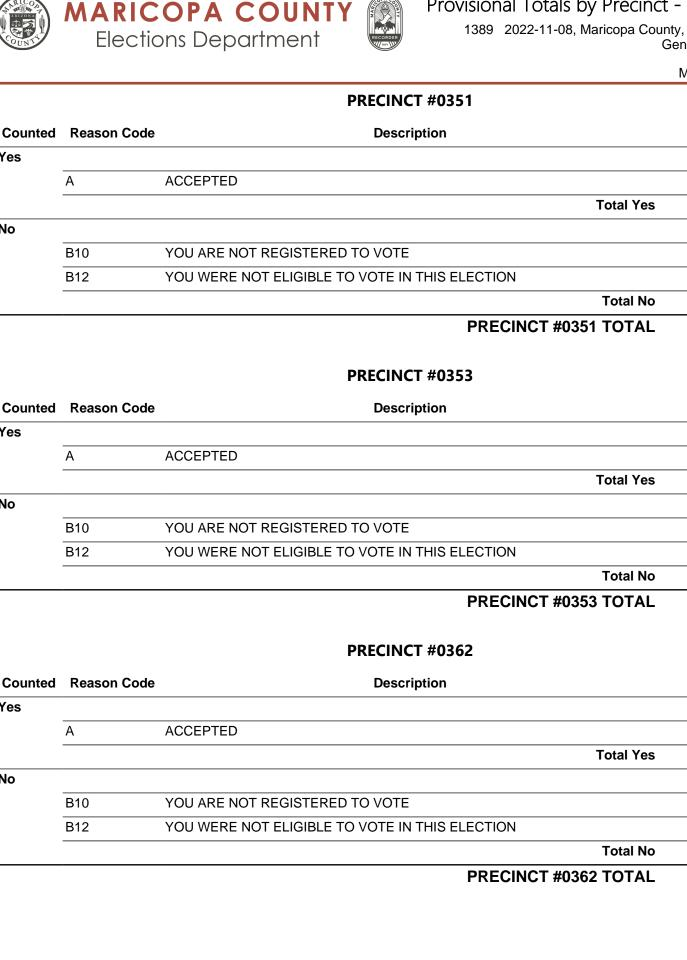
Count

2 2

4

1 5

7



Yes

No

Counted

Counted

А

Yes

No

А

Yes

No

А



Me Mesa City

		N	Ve Mesa City
		PRECINCT #0364	
Counted	Reason Code	Description	Count
No			
	B12	YOU WERE NOT ELIGIBLE TO VOTE IN THIS ELECTION	4
		Total No	4
		PRECINCT #0364 TOTAL	4
		PRECINCT #0375	
Counted	Reason Code	Description	Count
Yes			
	А	ACCEPTED	6
		Total Yes	6
No			
	B10	YOU ARE NOT REGISTERED TO VOTE	5
		Total No	5
		PRECINCT #0375 TOTAL	11
		PRECINCT #0394	
Counted	Reason Code	Description	Count
Yes			
	A	ACCEPTED	8
		Total Yes	8
No			
	B10	YOU ARE NOT REGISTERED TO VOTE	9
	B12	YOU WERE NOT ELIGIBLE TO VOTE IN THIS ELECTION	1
	B17	CONDITIONAL PROVISIONAL - SUFFICIENT ID NOT PROVIDED BY DEADLINE	1
		Total No	11
		PRECINCT #0394 TOTAL	19

MARICOPA COUNTY



Me Mesa City



Counted	Reason Code	Description	Count
Yes			
	A	ACCEPTED	18
		Total Yes	18
No			
	B10	YOU ARE NOT REGISTERED TO VOTE	12
	B12	YOU WERE NOT ELIGIBLE TO VOTE IN THIS ELECTION	14
	B13	YOUR EARLY BALLOT WAS SENT. RETURNED AND COUNTED	2
		Total No	28
		PRECINCT #0422 TOTAL	46
		PRECINCT #0422 TOTAL PRECINCT #0438	46
Counted	Reason Code		46 Count
Counted Yes	Reason Code	PRECINCT #0438	-
	Reason Code	PRECINCT #0438	-
		PRECINCT #0438 Description	Count
Yes		PRECINCT #0438 Description ACCEPTED	Count 1
Yes		PRECINCT #0438 Description ACCEPTED	Count 1
Yes	A	PRECINCT #0438 Description ACCEPTED Total Yes	Count 1 1
	A B10	PRECINCT #0438 Description ACCEPTED Total Yes YOU ARE NOT REGISTERED TO VOTE	Count 1 1 3

Counted	Reason Code	Description	Count
Yes			
	A	ACCEPTED	4
		Total Yes	4
No			
	B10	YOU ARE NOT REGISTERED TO VOTE	2
	B12	YOU WERE NOT ELIGIBLE TO VOTE IN THIS ELECTION	5
		Total No	7
		PRECINCT #0444 TOTAL	11



Me Mesa City

Count

3 3



		PRECINCT #0445	
Counted	Reason Code	Description	
Yes			
	A	ACCEPTED	
			Total Yes
No			
	B10	YOU ARE NOT REGISTERED TO VOTE	
	B12	YOU WERE NOT ELIGIBLE TO VOTE IN THIS ELECTION	
			Total No
		PRECINCT #0	445 TOTAL
		PRECINCT #0456	

Counted	Reason Code	Description	Count
Yes			
	A	ACCEPTED	4
		Total Yes	4
No			
	B10	YOU ARE NOT REGISTERED TO VOTE	7
	B12	YOU WERE NOT ELIGIBLE TO VOTE IN THIS ELECTION	1
	B17	CONDITIONAL PROVISIONAL - SUFFICIENT ID NOT PROVIDED BY DEADLINE	1
		Total No	9
		PRECINCT #0456 TOTAL	13

Counted	Reason Code	Description		Count
Yes				
	A	ACCEPTED		4
			Total Yes	4
No				
	B12	YOU WERE NOT ELIGIBLE TO VOTE IN THIS ELECTION		6
			Total No	6
		PRECINCT	#0464 TOTAL	10



Me Mesa City



		PRECINCT #0466	
Counted	Reason Code	Description	Count
Yes			
	A	ACCEPTED	4
		Total Yes	4
No			
	B10	YOU ARE NOT REGISTERED TO VOTE	2
	B12	YOU WERE NOT ELIGIBLE TO VOTE IN THIS ELECTION	2
		Total No	4
		PRECINCT #0466 TOTAL	8
		PRECINCT #0468	
Counted	Reason Code	Description	Count
Yes			
	A	ACCEPTED	3
		Total Yes	3
No			
	B10	YOU ARE NOT REGISTERED TO VOTE	2

		-
	Total No	4
B17	CONDITIONAL PROVISIONAL - SUFFICIENT ID NOT PROVIDED BY DEADLINE	1
B12	YOU WERE NOT ELIGIBLE TO VOTE IN THIS ELECTION	1


Counted	Reason Code	Description	Count
Yes			
	A	ACCEPTED	2
		Total Yes	2
No			
	B10	YOU ARE NOT REGISTERED TO VOTE	3
	B12	YOU WERE NOT ELIGIBLE TO VOTE IN THIS ELECTION	1
		Total No	4
		PRECINCT #0500 TOTAL	6



Me Mesa City

		PRECINCT #0510	
Counted	Reason Code	Description	Count
No			
	B10	YOU ARE NOT REGISTERED TO VOTE	1
		Total No	1
		PRECINCT #0510 TOTAL	1
		PRECINCT #0511	
Counted	Reason Code	Description	Count
Yes			
	Α	ACCEPTED	4
		Total Yes	4
No			
	B10	YOU ARE NOT REGISTERED TO VOTE	4
	B12	YOU WERE NOT ELIGIBLE TO VOTE IN THIS ELECTION	2
		Total No	6
		PRECINCT #0511 TOTAL	10
		PRECINCT #0512	
Counted	Reason Code	Description	Count
Yes			
	А	ACCEPTED	5
		Total Yes	5
No			
	B10	YOU ARE NOT REGISTERED TO VOTE	6
	B12	YOU WERE NOT ELIGIBLE TO VOTE IN THIS ELECTION	2
		Total No	8
		PRECINCT #0512 TOTAL	13

MARICOPA COUNTY



Me Mesa City

Count

8

8

6

4

10

18

Count

2

2

2

1

3 5

Count

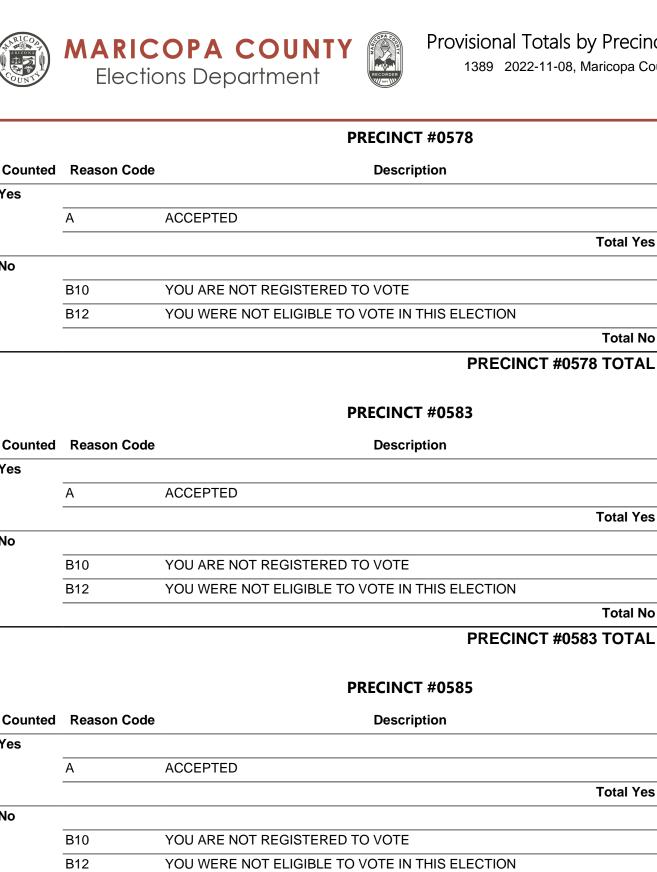
4

4

4

2

6



Total No

PRECINCT #0585 TOTAL

Yes


No

Yes

No

Yes

No



Total Yes

Total No

Total Yes

Total No

Me Mesa City

Count

2

2

3

3

6

8

Count

5

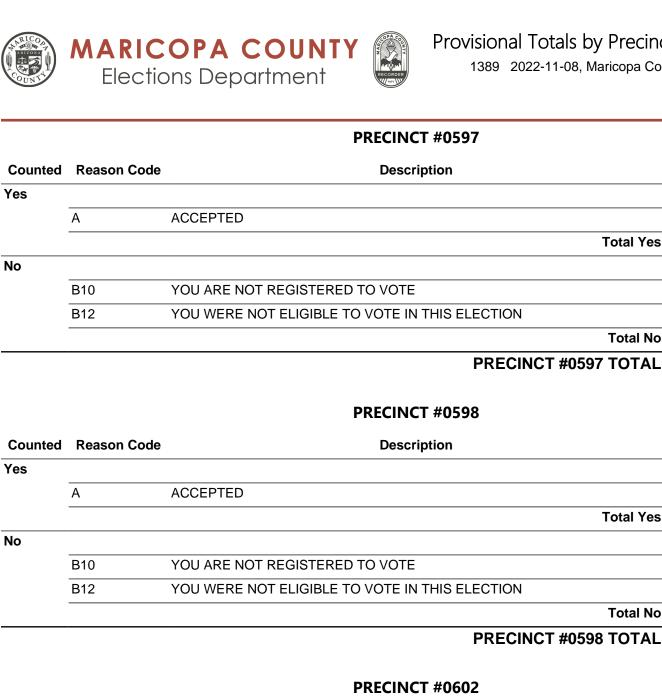
5

1

3

4

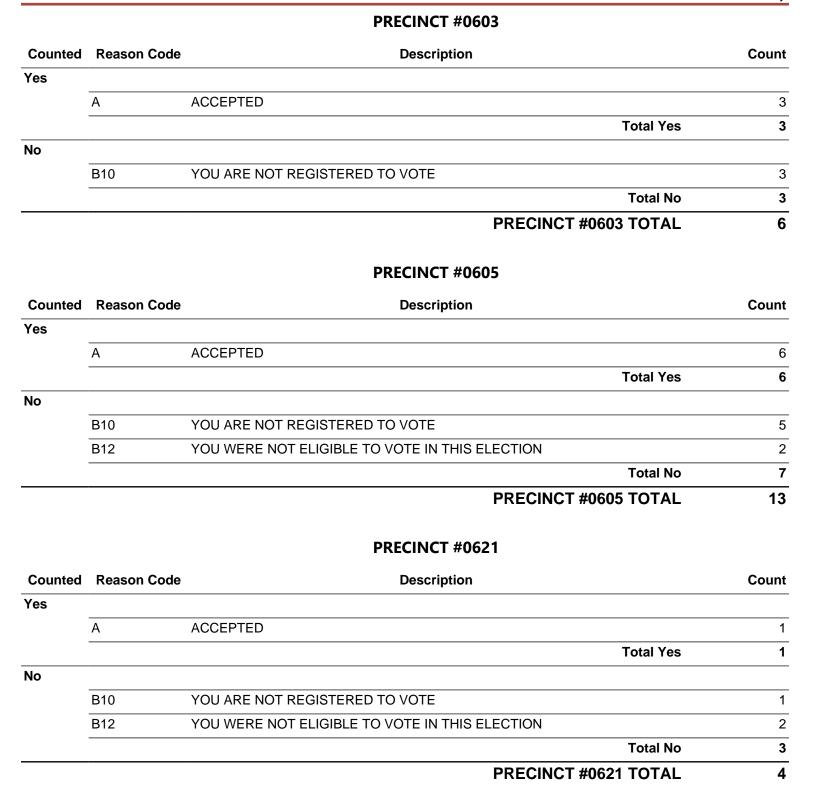
9



Counted	Reason Code	Description		Count
Yes				
	A	ACCEPTED		2
			Total Yes	2
No				
	B12	YOU WERE NOT ELIGIBLE TO VOTE IN THIS ELECTION		1
			Total No	1
		PRECINCT #	0602 TOTAL	3

1389 2022-11-08, Maricopa County, Nov 8 2022 **General Election**

Me Mesa City

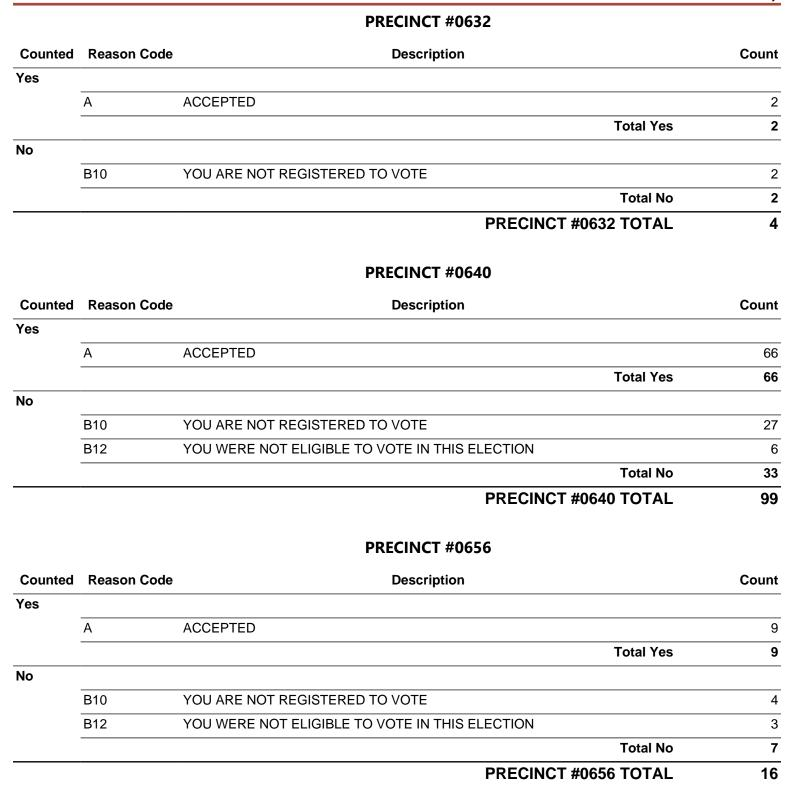






1389 2022-11-08, Maricopa County, Nov 8 2022 General Election

Me Mesa City











Me Mesa City

		PRECINCT #0658	
Counted	Reason Code	Description	Count
Yes			
	A	ACCEPTED	3
		Total Yes	3
No			
	B10	YOU ARE NOT REGISTERED TO VOTE	6
	B12	YOU WERE NOT ELIGIBLE TO VOTE IN THIS ELECTION	3
	B17	CONDITIONAL PROVISIONAL - SUFFICIENT ID NOT PROVIDED BY DEADLINE	1
		Total No	10
		PRECINCT #0658 TOTAL	13
		PRECINCT #0676	
Counted	Reason Code	Description	Count
íes			
	A	ACCEPTED	1
		Total Yes	1
No			
	B10	YOU ARE NOT REGISTERED TO VOTE	3
		Total No	3
		PRECINCT #0676 TOTAL	4
		PRECINCT #0680	
Counted	Reason Code	Description	Count
Yes			
	A	ACCEPTED	4
		Total Yes	4
No			
	B10	YOU ARE NOT REGISTERED TO VOTE	1
		Total No	1
		PRECINCT #0680 TOTAL	5

MARICOPA COUNTY



Me Mesa City

Count

1 1



		PRECINCT #0683	
Counted	Reason Code	Description	
Yes			
	A	ACCEPTED	
			Total Yes
No			
	B10	YOU ARE NOT REGISTERED TO VOTE	
	B12	YOU WERE NOT ELIGIBLE TO VOTE IN THIS ELECTION	
			Total No
		PRECINCT	#0683 TOTAL

PRECINCT #0695

Counted	Reason Code	Description		Count
Yes				
	A	ACCEPTED		3
			Total Yes	3
No				
	B10	YOU ARE NOT REGISTERED TO VOTE		6
	B12	YOU WERE NOT ELIGIBLE TO VOTE IN THIS ELECTION		1
	B13	YOUR EARLY BALLOT WAS SENT. RETURNED AND COUNTED		1
			Total No	8
		PRECINCT #06	95 TOTAL	11

Counted	Reason Code	Description	Count
Yes			
	A	ACCEPTED	4
		Total Ye	es 4
No			
	B10	YOU ARE NOT REGISTERED TO VOTE	6
	B12	YOU WERE NOT ELIGIBLE TO VOTE IN THIS ELECTION	3
		Total N	lo 9
		PRECINCT #0697 TOTA	L 13

1389 2022-11-08, Maricopa County, Nov 8 2022 General Election

Me Mesa City



		PRECINCT #0723	
Counted	Reason Code	Description	Count
Yes			
	A	ACCEPTED	5
		Total Yes	5
No			
	B10	YOU ARE NOT REGISTERED TO VOTE	11
	B12	YOU WERE NOT ELIGIBLE TO VOTE IN THIS ELECTION	9
		Total No	20
		PRECINCT #0723 TOTAL	25
		PRECINCT #0725	
Counted	Reason Code	Description	Count
No			
	B10	YOU ARE NOT REGISTERED TO VOTE	1
		Total No	1
		PRECINCT #0725 TOTAL	1
		PRECINCT #0752	
Counted	Reason Code	Description	Count
Yes			
	A	ACCEPTED	2
		Total Yes	2
No			
	B12	YOU WERE NOT ELIGIBLE TO VOTE IN THIS ELECTION	1
		Total No	1
		PRECINCT #0752 TOTAL	3

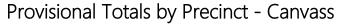


Me Mesa City



Counted	Reason Code	Description	Count
Yes			
	A	ACCEPTED	20
		Total Ye	es 20
No			
	B10	YOU ARE NOT REGISTERED TO VOTE	6
	B12	YOU WERE NOT ELIGIBLE TO VOTE IN THIS ELECTION	12
		Total N	lo 18
		PRECINCT #0801 TOTA	L 38
		PRECINCT #0810	
Counted	Reason Code	Description	Count
Yes			
	A	ACCEPTED	1
		Total Ye	es 1
No			
	B10	YOU ARE NOT REGISTERED TO VOTE	2
	B12	YOU WERE NOT ELIGIBLE TO VOTE IN THIS ELECTION	8
		Total N	lo 10
		PRECINCT #0810 TOTA	L 11
		PRECINCT #0833	
Counted	Reason Code	Description	Count
Yes			
	A	ACCEPTED	7
		Total Ye	es 7
No	D 40		
	B10	YOU ARE NOT REGISTERED TO VOTE	4
		Total N	
		PRECINCT #0833 TOTA	L 11

PRECINCT #0801



Me Mesa City

Count

2

2

3

4 1

8

10

Count

3

3

8

8

11

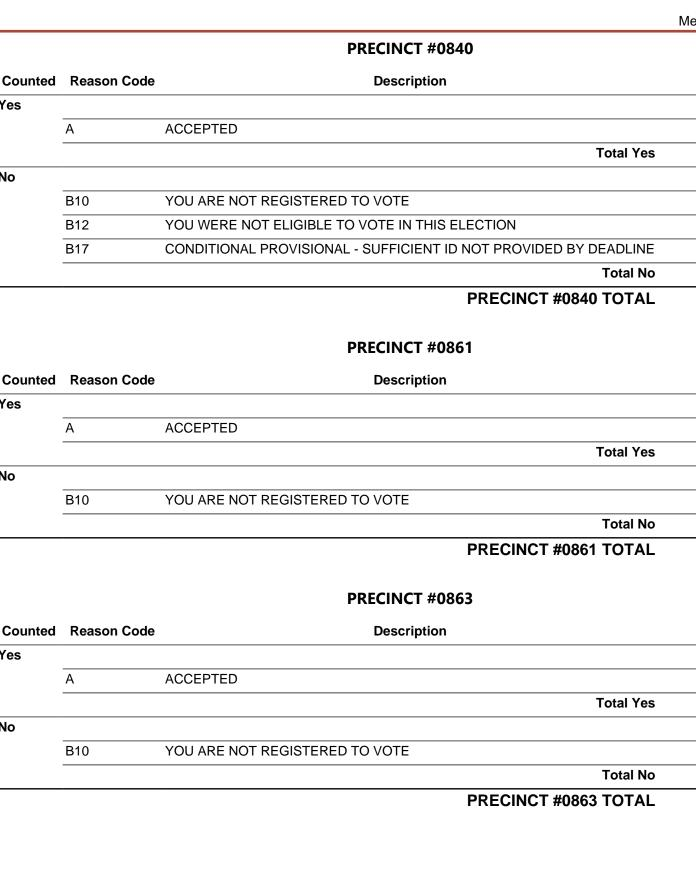
Count

1

1

2 2

3



MARICOPA COUNTY

Elections Department

Yes

No

Yes

No

Yes

No



Me Mesa City



		PRECINCT #0886	
Counted	Reason Code	Description	Count
Yes			
	A	ACCEPTED	2
		Total Yes	2
Νο			
	B10	YOU ARE NOT REGISTERED TO VOTE	6
	B12	YOU WERE NOT ELIGIBLE TO VOTE IN THIS ELECTION	2
	B17	CONDITIONAL PROVISIONAL - SUFFICIENT ID NOT PROVIDED BY DEADLINE	1
		Total No	9
		PRECINCT #0886 TOTAL	11
		PRECINCT #0901	
Counted	Reason Code	Description	Count
Yes			
	A	ACCEPTED	5
		Total Yes	5
No			
	B10	YOU ARE NOT REGISTERED TO VOTE	4
	B12	YOU WERE NOT ELIGIBLE TO VOTE IN THIS ELECTION	2
		Total No	6
		PRECINCT #0901 TOTAL	11

Counted	Reason Code	Description	Count
Yes			
	A	ACCEPTED	1
		Total Yes	1
No			
	B10	YOU ARE NOT REGISTERED TO VOTE	3
	B12	YOU WERE NOT ELIGIBLE TO VOTE IN THIS ELECTION	2
		Total No	5
		PRECINCT #0909 TOTAL	6



Me Mesa City



Counted Reason Code

Yes

PRECINCT #0916	
Description	Count

A	ACCEPTED	Total Yes	10
		lotal fes	10

	PRECINCT #0916 TOTAL	
	Total No	11
B12	YOU WERE NOT ELIGIBLE TO VOTE IN THIS ELECTION	3
B10	YOU ARE NOT REGISTERED TO VOTE	8

PRECINCT #0916 TOTAL

Counted	Reason Code	Description	Count
Yes			
	A	ACCEPTED	6
		Total Yes	s 6
No			
	B10	YOU ARE NOT REGISTERED TO VOTE	5
	B12	YOU WERE NOT ELIGIBLE TO VOTE IN THIS ELECTION	3
		Total No	8
		PRECINCT #0927 TOTAL	. 14



Me Mesa City

Counted	Reason Code	Description	Count
Yes			
	A	ACCEPTED	485
		Total Yes	485
No			
	B10	YOU ARE NOT REGISTERED TO VOTE	355
	B12	YOU WERE NOT ELIGIBLE TO VOTE IN THIS ELECTION	231
	B13	YOUR EARLY BALLOT WAS SENT. RETURNED AND COUNTED	7
	B17	CONDITIONAL PROVISIONAL - SUFFICIENT ID NOT PROVIDED BY DEADLINE	25
		Total No	618
		Cumulative Total:	1103

SUMMARY - ALL PRECINCTS

Note: There were 91180 Early Ballot recepients that had not RETURNED their Early Ballot and consequently were issued a standard ballot on Election Day. These were processed as real-time Provisional Ballots.



